

Introduction to Programming by MPI for Parallel FEM Report S1 & S2 in Fortran

Kengo Nakajima
Information Technology Center
The University of Tokyo

Motivation for Parallel Computing (and this class)

- Large-scale parallel computer enables fast computing in large-scale scientific simulations with detailed models. Computational science develops new frontiers of science and engineering.
- Why parallel computing ?
 - faster & larger
 - “larger” is more important from the view point of “new frontiers of science & engineering”, but “faster” is also important.
 - + more complicated
 - Ideal: Scalable
 - Weak Scaling, Strong Scaling

Scalable, Scaling, Scalability

- Solving N^x scale problem using N^x computational resources during same computation time
 - for large-scale problems: Weak Scaling, Weak Scalability
 - e.g. CG solver: more iterations needed for larger problems
- Solving a problem using N^x computational resources during $1/N$ computation time
 - for faster computation: Strong Scaling, Strong Scalability

Overview

- What is MPI ?
- Your First MPI Program: Hello World
- Collective Communication
- Point-to-Point Communication

What is MPI ? (1/2)

- Message Passing Interface
- “Specification” of message passing API for distributed memory environment
 - Not a program, Not a library
 - <http://www.mcs.anl.gov/mp/www/>
- History
 - 1992 MPI Forum
 - 1994 MPI-1
 - 1997 MPI-2: MPI I/O
 - 2012 MPI-3: Fault Resilience, Asynchronous Collective
- Implementation
 - mpich ANL (Argonne National Laboratory), OpenMPI, MVAPICH
 - H/W vendors
 - C/C++, FOTRAN, Java ; Unix, Linux, Windows, Mac OS

What is MPI ? (2/2)

- “mpich” (free) is widely used
 - supports MPI-2 spec. (partially)
 - MPICH2 after Nov. 2005.
 - <http://www.mcs.anl.gov/mpi/>
- Why MPI is widely used as *de facto standard* ?
 - Uniform interface through MPI forum
 - Portable, can work on any types of computers
 - Can be called from Fortran, C, etc.
 - mpich
 - free, supports every architecture
- PVM (Parallel Virtual Machine) was also proposed in early 90’s but not so widely used as MPI

References

- W.Gropp et al., Using MPI second edition, MIT Press, 1999.
- M.J.Quinn, Parallel Programming in C with MPI and OpenMP, McGrawhill, 2003.
- W.Gropp et al., MPI: The Complete Reference Vol.I, II, MIT Press, 1998.
- <http://www.mcs.anl.gov/mpi/www/>
 - API (Application Interface) of MPI

How to learn MPI (1/2)

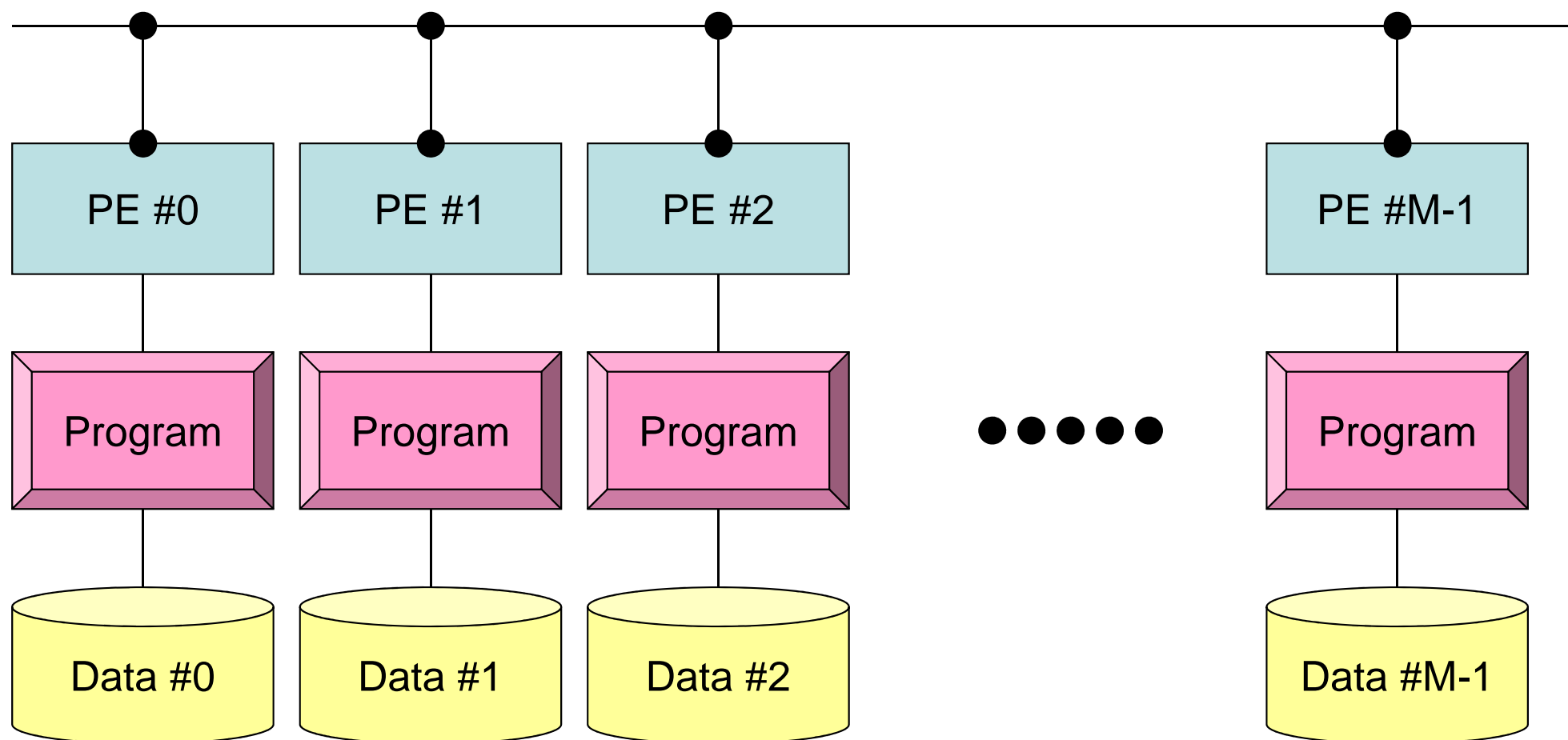
- Grammar
 - 10-20 functions of MPI-1 will be taught in the class
 - although there are many convenient capabilities in MPI-2
 - If you need further information, you can find information from web, books, and MPI experts.
- Practice is important
 - Programming
 - “Running the codes” is the most important
- Be familiar with or “grab” the idea of SPMD/SIMD op’s
 - Single Program/Instruction Multiple Data
 - Each process does same operation for different data
 - Large-scale data is decomposed, and each part is computed by each process
 - Global/Local Data, Global/Local Numbering

PE: Processing Element
Processor, Domain, Process

SPMD

You understand 90% MPI, if
you understand this figure.

```
mpirun -np M <Program>
```



Each process does same operation for different data

Large-scale data is decomposed, and each part is computed by each process

It is ideal that parallel program is not different from serial one except communication.

Some Technical Terms

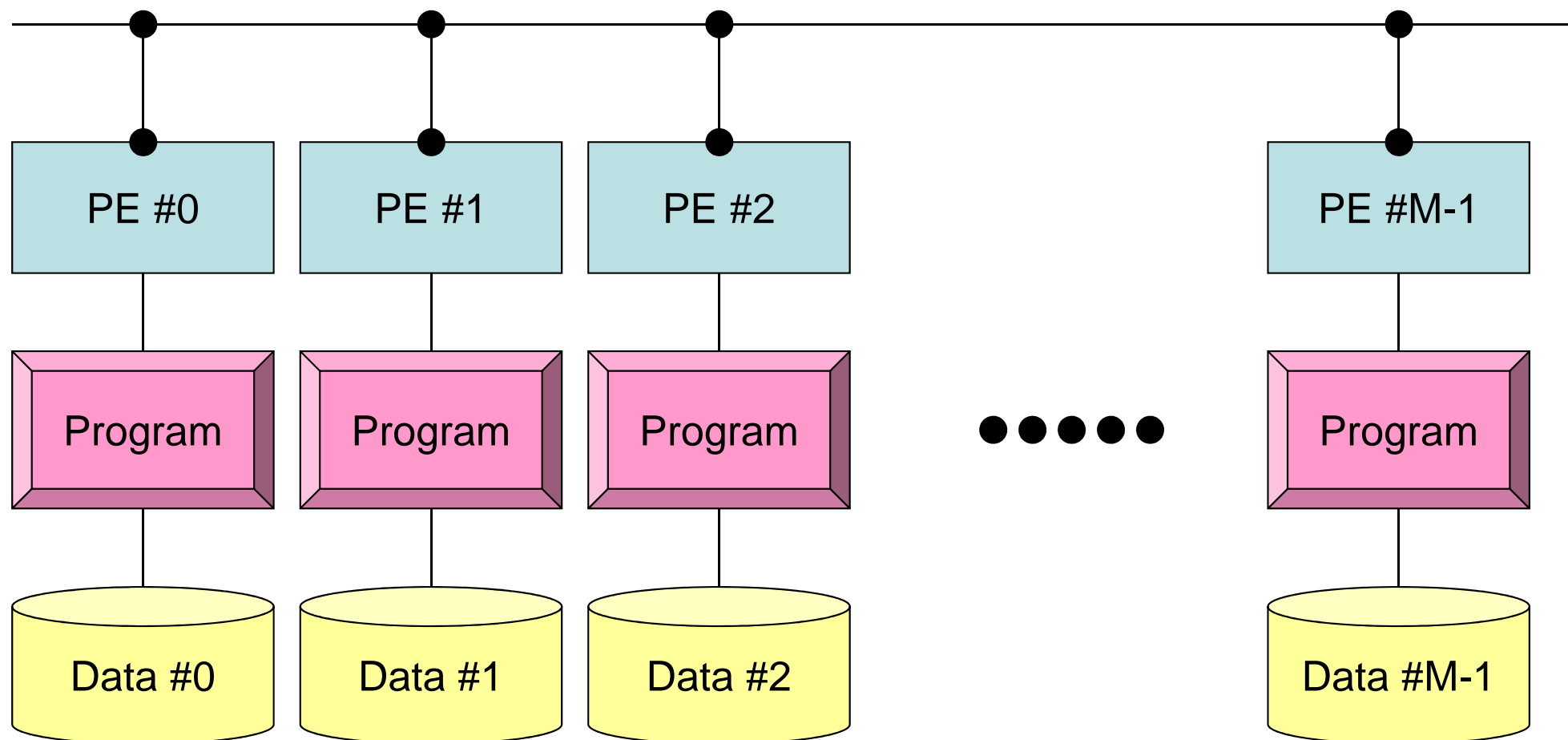
- Processor, Core
 - Processing Unit (H/W), Processor=Core for single-core proc's
- Process
 - Unit for MPI computation, nearly equal to “core”
 - Each core (or processor) can host multiple processes (but not efficient)
- PE (Processing Element)
 - PE originally mean “processor”, but it is sometimes used as “process” in this class. Moreover it means “domain” (next)
 - In multicore proc's: PE generally means “core”
- Domain
 - domain=process (=PE), each of “MD” in “SPMD”, each data set
- Process ID of MPI (ID of PE, ID of domain) starts from “0”
 - if you have 8 processes (PE's, domains), ID is 0~7

PE: Processing Element
Processor, Domain, Process

SPMD

You understand 90% MPI, if
you understand this figure.

```
mpirun -np M <Program>
```



Each process does same operation for different data

Large-scale data is decomposed, and each part is computed by each process

It is ideal that parallel program is not different from serial one except communication.

How to learn MPI (2/2)

- NOT so difficult.
- Therefore, 2-3 lectures are enough for just learning grammar of MPI.
- Grab the idea of SPMD !

Schedule

- MPI
 - Basic Functions
 - Collective Communication
 - Point-to-Point (or Peer-to-Peer) Communication
- 105 min. x 3-4 lectures
 - Collective Communication
 - Report S1
 - Point-to-Point Communication
 - Report S2: Parallelization of 1D code
 - At this point, you are almost an expert of MPI programming

- What is MPI ?
- **Your First MPI Program: Hello World**
- Collective Communication
- Point-to-Point Communication

Login to Reedbush-U

```
ssh t14**@reedbush.cc.u-tokyo.ac.jp
```

Create directory

```
>$ cd /lustre/gt14/t14XXX or cdw  
>$ mkdir pFEM (your favorite name)  
>$ cd pFEM
```

In this class this top-directory is called **<\$O-TOP>**.
Files are copied to this directory.

Under this directory, S1, S2, S1-ref are created:

```
<$O-S1> = <$O-TOP>/mpi/S1  
<$O-S2> = <$O-TOP>/mpi/S2
```

Reedbush-U

ECCS2016

Copying files on Reedbush-U

Fortran

```
>$ cd /lustre/gt14/gt14XXX/pFEM  
>$ cp /lustre/gt00/z30088/class_eps/F/s1-f.tar .  
>$ tar xvf s1-f.tar
```

C

```
>$ cd /lustre/gt14/gt14XXX/pFEM  
>$ cp /lustre/gt00/z30088/class_eps/C/s1-c.tar .  
>$ tar xvf s1-c.tar
```

Confirmation

```
>$ ls  
mpi
```

```
>$ cd mpi/S1
```

This directory is called as <\$O-S1> .

<\$O-S1> = <\$O-TOP>/mpi/S1

First Example

hello.f

```
implicit REAL*8 (A-H,O-Z)
include 'mpif.h'
integer :: PETOT, my_rank, ierr

call MPI_INIT      (ierr)
call MPI_COMM_SIZE (MPI_COMM_WORLD, PETOT, ierr )
call MPI_COMM_RANK (MPI_COMM_WORLD, my_rank, ierr )

write (*,'(a,2i8)') 'Hello World FORTRAN', my_rank, PETOT

call MPI_FINALIZE (ierr)

stop
end
```

hello.c

```
#include "mpi.h"
#include <stdio.h>
int main(int argc, char **argv)
{
    int n, myid, numprocs, i;

    MPI_Init(&argc,&argv);
    MPI_Comm_size(MPI_COMM_WORLD,&numprocs);
    MPI_Comm_rank(MPI_COMM_WORLD,&myid);
    printf ("Hello World %d\n", myid);
    MPI_Finalize();
}
```

Compiling hello.f/c

```
>$ cd /lustre/gt14/t14XXX/pFEM/mpi/S1  
>$ mpiifort -O3 hello.f  
>$ mpicc -O3 hello.c
```

FORTRAN

\$> **"mpiifort"** :
required compiler & libraries are included for
FORTRAN90+MPI

C

\$> **"mpicc"** :
required compiler & libraries are included for C+MPI

Running Job

- Batch Jobs
 - Only batch jobs are allowed.
 - Interactive executions of jobs are not allowed.
- How to run
 - writing job script
 - submitting job
 - checking job status
 - checking results
- Utilization of computational resources
 - 1-node (16 cores) is occupied by each job.
 - Your node is not shared by other jobs.

Job Script

- `<$O-S1>/hello.sh`
- Scheduling + Shell Script

```
#!/bin/sh
```

```
#PBS -q u-lecture4
```

```
#PBS -N HELLO
```

```
#PBS -l select=1:mpiprocs=4
```

```
#PBS -Wgroup_list=gt14
```

```
#PBS -l walltime=00:05:00
```

```
#PBS -e err
```

```
#PBS -o hello.lst
```

```
cd $PBS_O_WORKDIR
```

```
. /etc/profile.d/modules.sh
```

```
export I_MPI_PIN_DOMAIN=socket
```

```
export I_MPI_PERHOST=4
```

```
mpirun ./impimap.sh ./a.out
```

Name of "QUEUE"

Job Name

node#, MPI proc#/node

Group Name (Wallet)

Computation Time

Standard Error

Standard Output

go to current dir
(ESSENTIAL)

Execution on each socket
=mpiprocs, stable

Exec's

impimap.sh

**NUMA: utilizing resource (e.g. memory) of the core
where job is running: Performance is stable**

```
#!/bin/sh  
numactl --localalloc $@
```

Process Number

#PBS -l select=1:mpiprocs=4	1-node, 4-proc's
#PBS -l select=1:mpiprocs=16	1-node, 16-proc's
#PBS -l select=1:mpiprocs=36	1-node, 36-proc's
#PBS -l select=2:mpiprocs=32	2-nodes, 32x2=64-proc's
#PBS -l select=8:mpiprocs=36	8-nodes, 36x8=288-proc's

Job Submission

```
>$ cd /lustre/gt14/t14XXX/pFEM/mpi/S1
```

```
>$ qsub hello.sh
```

```
>$ cat hello.lst
```

```
Hello World 0
```

```
Hello World 3
```

```
Hello World 2
```

```
Hello World 1
```

Available QUEUE's

- Following 2 queues are available.
- 8 nodes can be used
 - **u-lecture**
 - 8 nodes (288 cores), 10 min., valid until the end of November, 2018
 - Shared by all “educational” users
 - **u-lecture4**
 - 8 nodes (288 cores), 10 min., active during class time
 - More jobs (compared to **lecture**) can be processed up on availability.

Submitting & Checking Jobs

- Submitting Jobs `qsub SCRIPT NAME`
- Checking status of jobs `rbstat`
- Deleting/aborting `qdel JOB ID`
- Checking status of queues `rbstat --rsc`
- Detailed info. of queues `rbstat --rsc -x`
- Number of running jobs `rbstat -b`
- History of Submission `rbstat -H`
- Limitation of submission `rbstat --limit`

Basic/Essential Functions

```
implicit REAL*8 (A-H,O-Z)
include 'mpif.h'
integer :: PETOT, my_rank, ierr

call MPI_INIT      (ierr)
call MPI_COMM_SIZE (MPI_COMM_WORLD, PETOT, ierr )
call MPI_COMM_RANK (MPI_COMM_WORLD, my_rank, ierr )

write (*,'(a,2i8)') 'Hello World FORTRAN', my_rank, PETOT

call MPI_FINALIZE (ierr)

stop
end
```

```
#include "mpi.h"
#include <stdio.h>
int main(int argc, char **argv)
{
    int n, myid, numprocs, i;

    MPI_Init (&argc, &argv);
    MPI_Comm_size (MPI_COMM_WORLD, &numprocs);
    MPI_Comm_rank (MPI_COMM_WORLD, &myid);

    printf ("Hello World %d\n", myid);
    MPI_Finalize();
}
```

'mpif.h', "mpi.h"
Essential Include file
"use mpi" is possible in F90

MPI_Init
Initialization

MPI_Comm_size
Number of MPI Processes
mpirun -np XX <prog>

MPI_Comm_rank
Process ID starting from 0

MPI_Finalize
Termination of MPI processes

Difference between FORTRAN/C

- (Basically) same interface
 - In C, UPPER/lower cases are considered as different
 - e.g.: **MPI_Comm_size**
 - MPI: UPPER case
 - First character of the function except “MPI_” is in UPPER case.
 - Other characters are in lower case.
- In Fortran, return value `ierr` has to be added at the end of the argument list.
- C needs special types for variables:
 - `MPI_Comm`, `MPI_Datatype`, `MPI_Op` etc.
- **MPI_INIT** is different:
 - `call MPI_INIT (ierr)`
 - `MPI_Init (int *argc, char ***argv)`

What's are going on ?

```
implicit REAL*8 (A-H,O-Z)
include 'mpif.h'
integer :: PETOT, my_rank, ierr

call MPI_INIT      (ierr)
call MPI_COMM_SIZE (MPI_COMM_WORLD, PETOT, ierr )
call MPI_COMM_RANK (MPI_COMM_WORLD, my_rank, ierr )

write (*,'(a,2i8)') 'Hello World FORTRAN', my_rank, PETOT

call MPI_FINALIZE (ierr)

stop
end
```

<code>#!/bin/sh</code>	
<code>#PBS -q u-lecture</code>	Name of "QUEUE"
<code>#PBS -N HELLO</code>	Job Name
<code>#PBS -l select=1:mpiprocs=4</code>	node#, proc#/node
<code>#PBS -Wgroup_list=gt29</code>	Group Name (Wallet)
<code>#PBS -l walltime=00:05:00</code>	Computation Time
<code>#PBS -e err</code>	Standard Error
<code>#PBS -o hello.lst</code>	Standard Outpt
<code>cd \$PBS_O_WORKDIR</code>	go to current dir
<code>. /etc/profile.d/modules.sh</code>	(ESSENTIAL)
<code>export I_MPI_PIN_DOMAIN=socket</code>	Execution on each socket
<code>mpirun ./impimap.sh ./a.out</code>	Exec's

- **mpirun** starts up 4 MPI processes ("proc=4")
 - A single program runs on four processes.
 - each process writes a value of `myid`
- Four processes do same operations, but values of `myid` are different.
- Output of each process is different.
- That is SPMD !

mpi.h, mpif.h

```
implicit REAL*8 (A-H,O-Z)
include 'mpif.h'
integer :: PETOT, my_rank, ierr

call MPI_INIT      (ierr)
call MPI_COMM_SIZE (MPI_COMM_WORLD, PETOT, ierr )
call MPI_COMM_RANK (MPI_COMM_WORLD, my_rank, ierr )

write (*,'(a,2i8)') 'Hello World FORTRAN', my_rank, PETOT

call MPI_FINALIZE (ierr)

stop
end
```

```
#include "mpi.h"
#include <stdio.h>
int main(int argc, char **argv)
{
    int n, myid, numprocs, i;

    MPI_Init(&argc, &argv);
    MPI_Comm_size(MPI_COMM_WORLD, &numprocs);
    MPI_Comm_rank(MPI_COMM_WORLD, &myid);

    printf ("Hello World %d\n", myid);
    MPI_Finalize();
}
```

- Various types of parameters and variables for MPI & their initial values.
- Name of each var. starts from “MPI_”
- Values of these parameters and variables cannot be changed by users.
- Users do not specify variables starting from “MPI_” in users’ programs.

MPI_INIT

- Initialize the MPI execution environment (required)
- It is recommended to put this BEFORE all statements in the program.

- **call MPI_INIT (ierr)**

– ierr I O Completion Code

```
implicit REAL*8 (A-H,O-Z)
include 'mpif.h'
integer :: PETOT, my_rank, ierr

call MPI_INIT      (ierr)
call MPI_COMM_SIZE (MPI_COMM_WORLD, PETOT, ierr )
call MPI_COMM_RANK (MPI_COMM_WORLD, my_rank, ierr )

write (*,'(a,2i8)') 'Hello World FORTRAN', my_rank, PETOT

call MPI_FINALIZE (ierr)

stop
end
```

MPI_FINALIZE

- Terminates MPI execution environment (required)
- It is recommended to put this AFTER all statements in the program.
- Please do not forget this.
- **call MPI_FINALIZE (ierr)**
 - ierr I O completion code

```
implicit REAL*8 (A-H,O-Z)
include 'mpif.h'
integer :: PETOT, my_rank, ierr

call MPI_INIT      (ierr)
call MPI_COMM_SIZE (MPI_COMM_WORLD, PETOT, ierr )
call MPI_COMM_RANK (MPI_COMM_WORLD, my_rank, ierr )

write (*,'(a,2i8)') 'Hello World FORTRAN', my_rank, PETOT

call MPI_FINALIZE (ierr)

stop
end
```

MPI_COMM_SIZE

- Determines the size of the group associated with a communicator
- not required, but very convenient function
- **call MPI_COMM_SIZE (comm, size, ierr)**
 - **comm** I I communicator
 - **size** I O number of processes in the group of communicator
 - **ierr** I O completion code

```
implicit REAL*8 (A-H,O-Z)
include 'mpif.h'
integer :: PETOT, my_rank, ierr

call MPI_INIT      (ierr)
call MPI_COMM_SIZE (MPI_COMM_WORLD, PETOT, ierr )
call MPI_COMM_RANK (MPI_COMM_WORLD, my_rank, ierr )

write (*,'(a,2i8)') 'Hello World FORTRAN', my_rank, PETOT

call MPI_FINALIZE (ierr)

stop
end
```

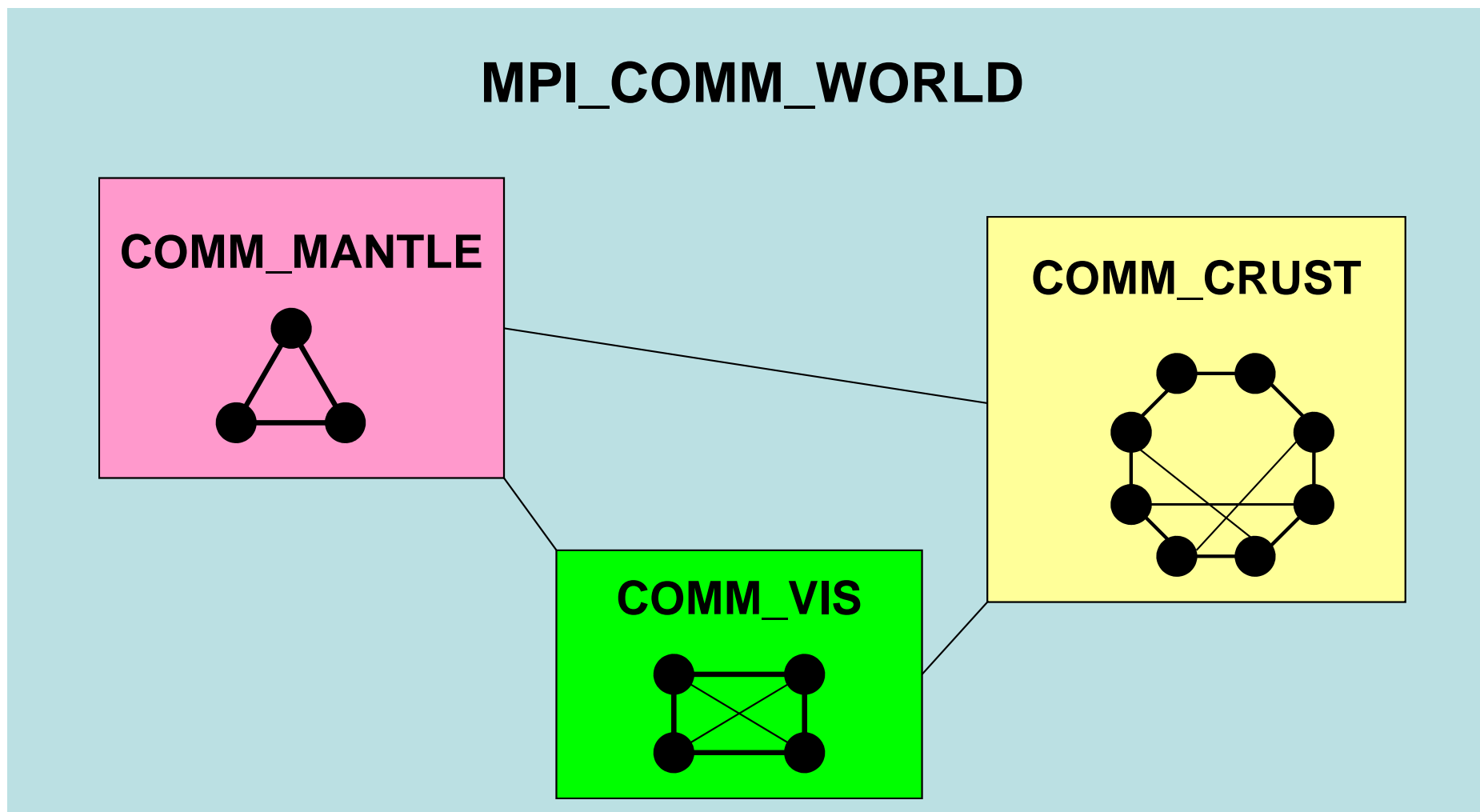
What is Communicator ?

```
MPI_Comm_Size (MPI_COMM_WORLD, PETOT)
```

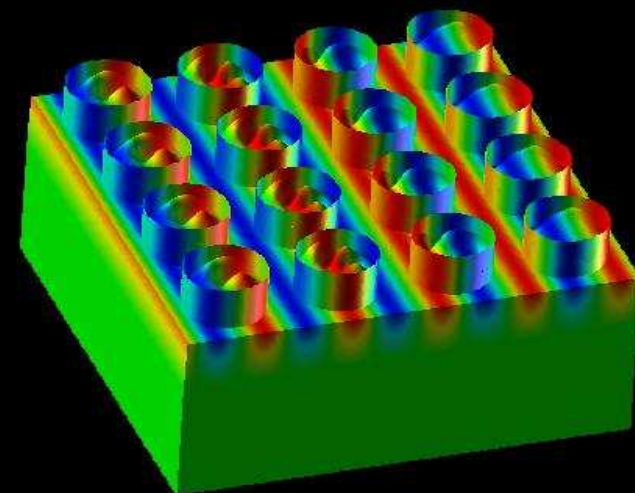
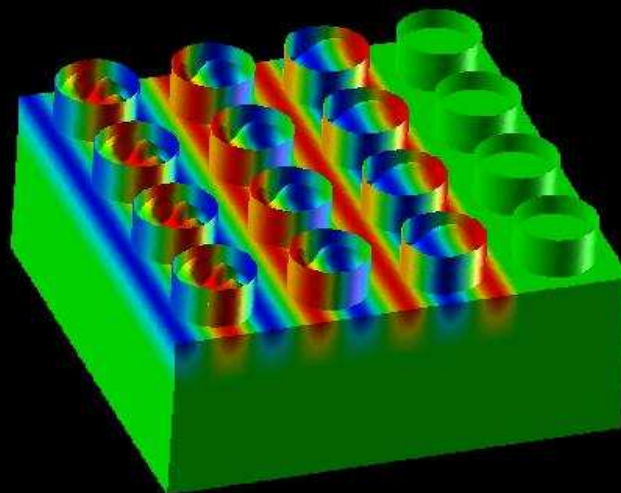
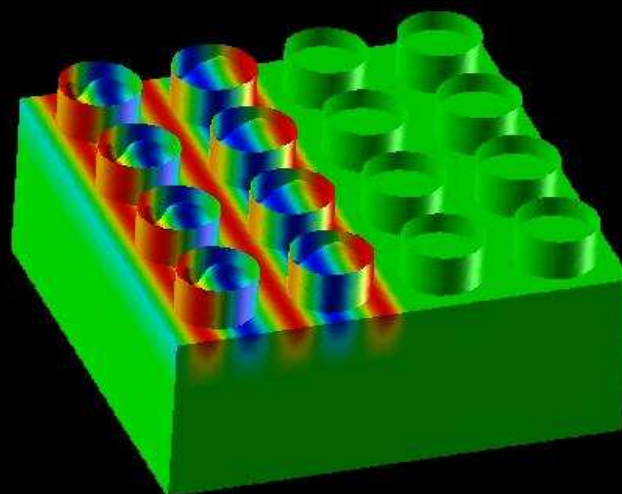
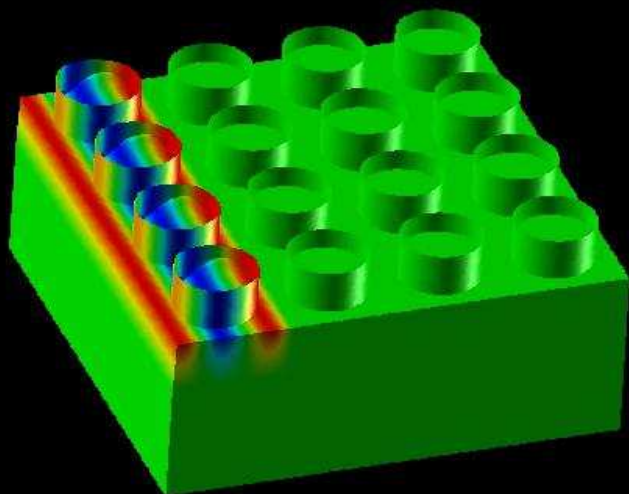
- Group of processes for communication
- Communicator must be specified in MPI program as a unit of communication
- All processes belong to a group, named **“MPI_COMM_WORLD”** (default)
- Multiple communicators can be created, and complicated operations are possible.
 - Computation, Visualization
- Only **“MPI_COMM_WORLD”** is needed in this class.



Communicator in MPI

One process can belong to multiple communicators



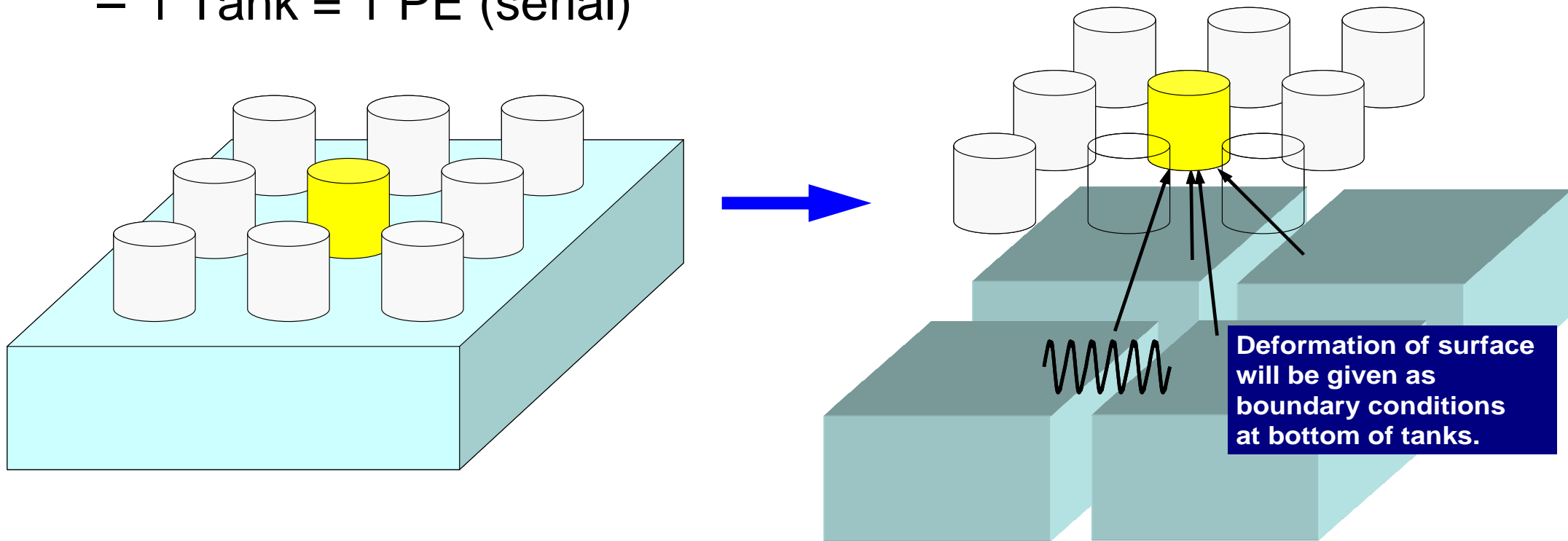
Coupling between “Ground Motion” and “Sloshing of Tanks for Oil-Storage”





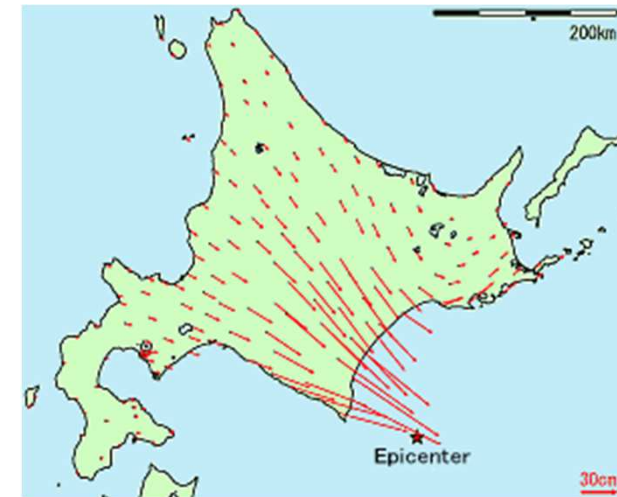
Target Application

- Coupling between “Ground Motion” and “Sloshing of Tanks for Oil-Storage”
 - “One-way” coupling from “Ground Motion” to “Tanks”.
 - Displacement of ground surface is given as forced displacement of bottom surface of tanks.
 - 1 Tank = 1 PE (serial)

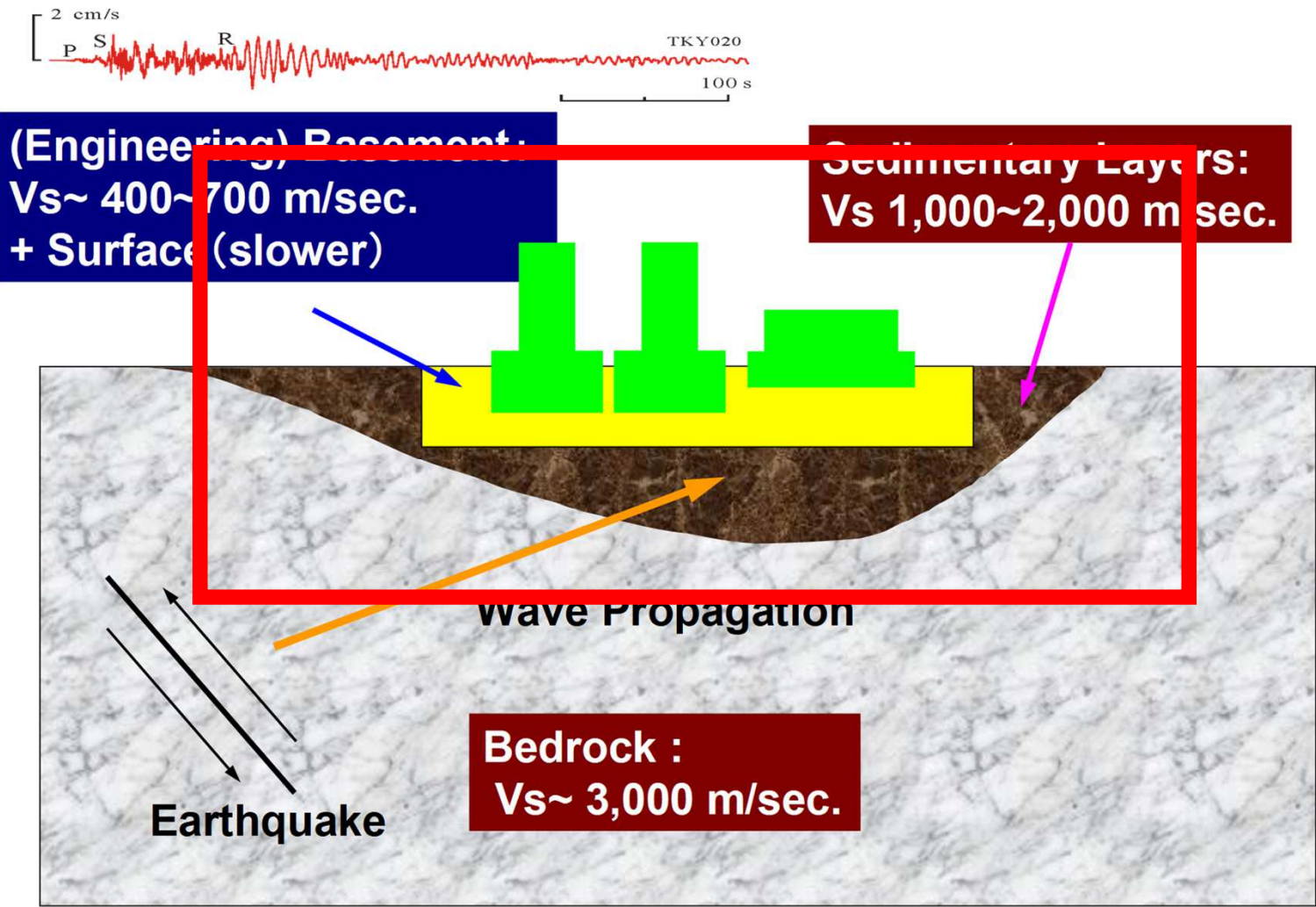


2003 Tokachi Earthquake (M8.0)

Fire accident of oil tanks due to long period ground motion (surface waves) developed in the basin of Tomakomai





Seismic Wave Propagation, Underground Structure

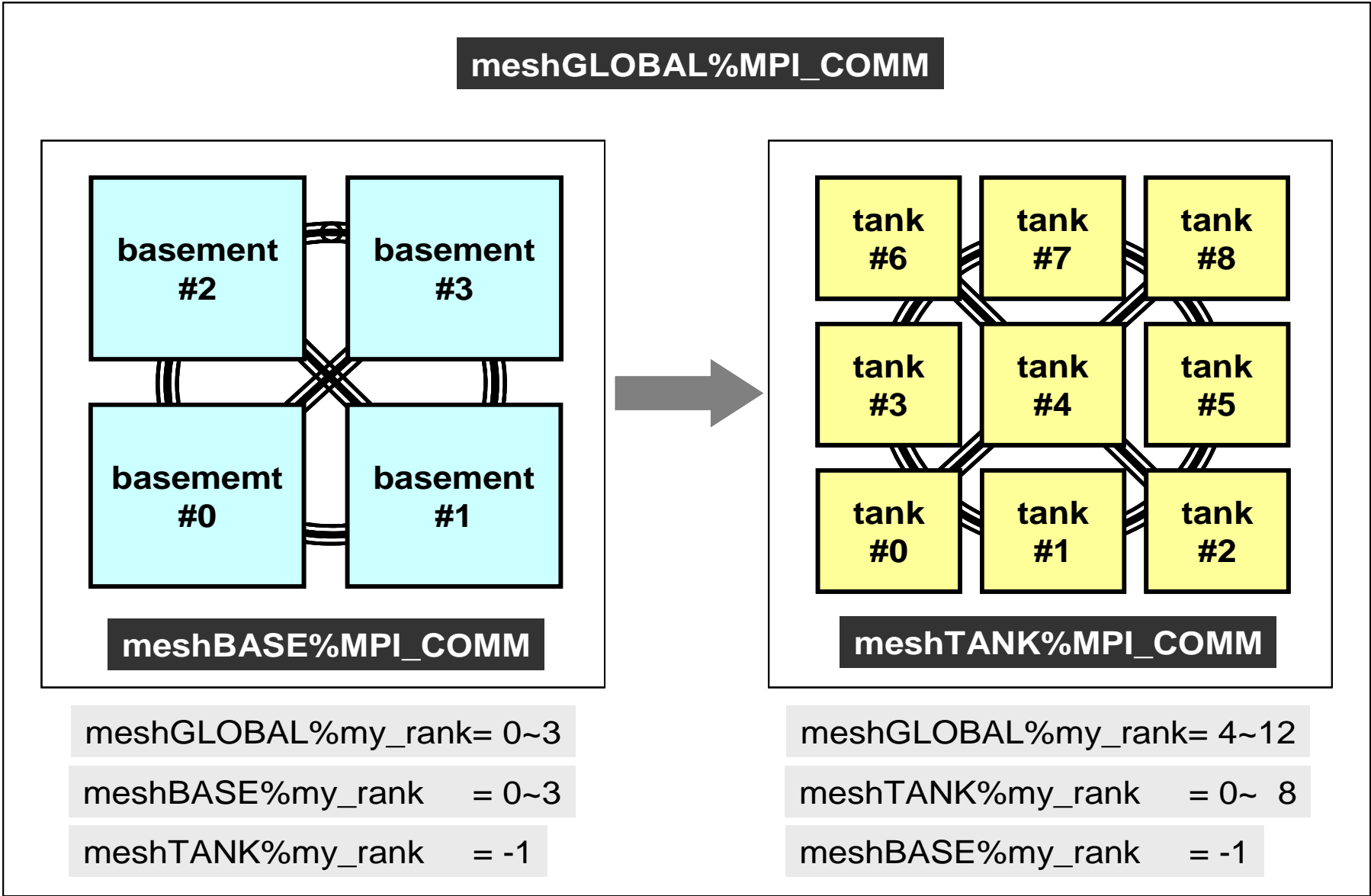


Simulation Codes

- Ground Motion (Ichimura): Fortran
 - Parallel FEM, 3D Elastic/Dynamic
 - Explicit forward Euler scheme
 - Each element: $2\text{m} \times 2\text{m} \times 2\text{m}$ cube
 - $240\text{m} \times 240\text{m} \times 100\text{m}$ region
- Sloshing of Tanks (Nagashima): C
 - Serial FEM (Embarrassingly Parallel)
 - Implicit backward Euler, Skyline method
 - Shell elements + Inviscid potential flow
 - D: 42.7m, H: 24.9m, T: 20mm,
 - Frequency: 7.6sec.
 - 80 elements in circ., 0.6m mesh in height
 - Tank-to-Tank: 60m, 4×4
- Total number of unknowns: 2,918,169



Three Communicators



MPI_COMM_RANK

- Determines the rank of the calling process in the communicator
 - “ID of MPI process” is sometimes called “rank”
- **MPI_COMM_RANK (comm, rank, ierr)**
 - comm I I communicator
 - rank I 0 rank of the calling process in the group of comm
Starting from “0”
 - ierr I 0 completion code

```
implicit REAL*8 (A-H,O-Z)
include 'mpif.h'
integer :: PETOT, my_rank, ierr

call MPI_INIT      (ierr)
call MPI_COMM_SIZE (MPI_COMM_WORLD, PETOT, ierr )
call MPI_COMM_RANK (MPI_COMM_WORLD, my_rank, ierr )

write (*,'(a,2i8)') 'Hello World FORTRAN', my_rank, PETOT

call MPI_FINALIZE (ierr)

stop
end
```

MPI_ABORT

- Aborts MPI execution environment
- **call MPI_ABORT (comm, errcode, ierr)**
 - comm I I communication
 - errcode I O error code
 - ierr I O completion code

MPI_WTIME

- Returns an elapsed time on the calling processor
- **time= MPI_WTIME ()**
 - **time** R8 0 Time in seconds since an arbitrary time in the past.

```
...  
real(kind=8):: Stime, Etime  
  
Stime= MPI_WTIME ()  
do i= 1, 1000000000  
  a= 1.d0  
enddo  
Etime= MPI_WTIME ()  
  
write (*,'(i5,1p16.6)') my_rank, Etime-Stime
```

Example of MPI_Wtime

```
>$ cd /lustre/gt14/t14XXX/pFEM/mpi/S1
```

```
$> mpicc -O1 time.c
```

```
$> mpiifort -O1 time.f
```

```
(modify go4.sh, 4 processes)
```

```
$> qsub go4.sh
```

0	1.113281E+00
3	1.113281E+00
2	1.117188E+00
1	1.117188E+00

Process ID	Time
---------------	------

MPI_Wtick

- Returns the resolution of MPI_Wtime
- depends on hardware, and compiler

- **time= MPI_Wtick ()**

– time R8 0

Time in seconds of resolution of MPI_Wtime

```
implicit REAL*8 (A-H,O-Z)
include 'mpif.h'
```

```
...
TM= MPI_WTICK ()
write (*,*) TM
...
```

```
double Time;
```

```
...
Time = MPI_Wtick();
printf("%5d%16.6E\n", MyRank, Time);
...
```

Example of MPI_Wtick

```
>$ cd /lustre/gt14/t14XXX/pFEM/mpi/S1
```

```
$> mpicc -O1 wtick.c
```

```
$> mpiifort -O1 wtick.f
```

```
(modify go1.sh, 1 process)
```

```
$> qsub go1.sh
```

MPI_BARRIER

- Blocks until all processes in the communicator have reached this routine.
- Mainly for debugging, huge overhead, not recommended for real code.
- **call MPI_BARRIER (comm, ierr)**
 - comm I I communicator
 - ierr I O completion code

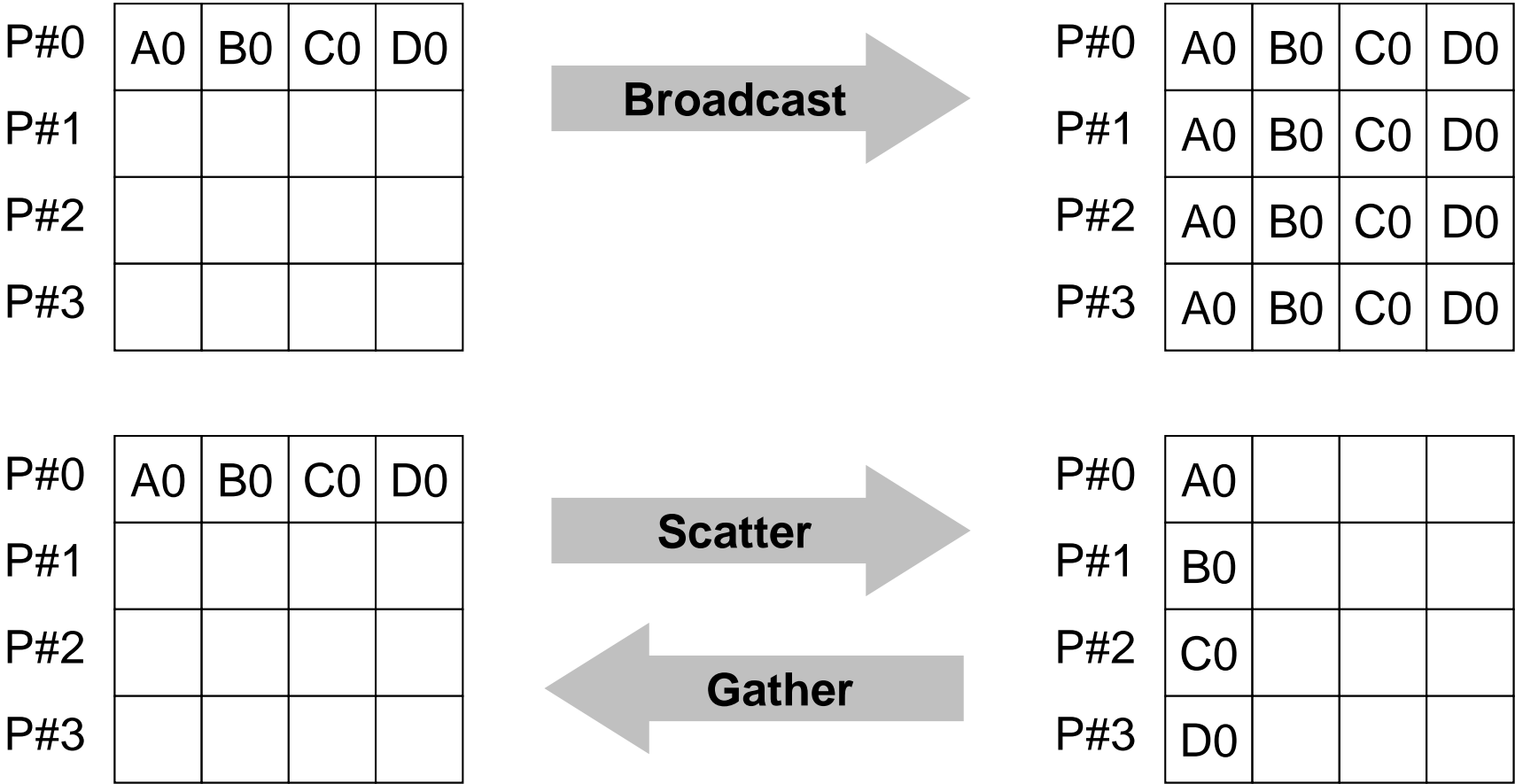
- What is MPI ?
- Your First MPI Program: Hello World
- **Collective Communication**
- Point-to-Point Communication

What is Collective Communication ?

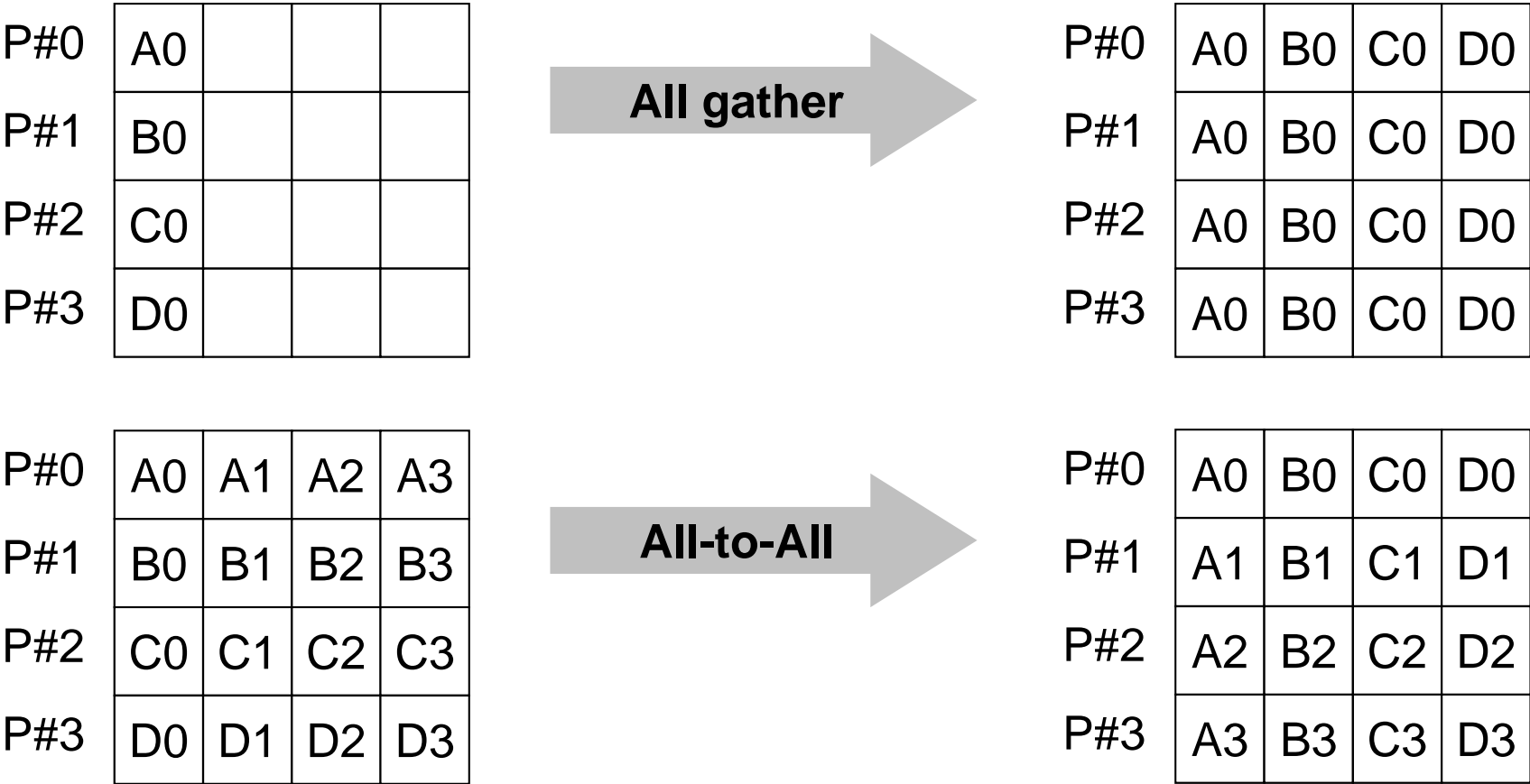
集団通信, グループ通信

- Collective communication is the process of exchanging information between multiple MPI processes in the communicator: one-to-all or all-to-all communications.
- Examples
 - Broadcasting control data
 - Max, Min
 - Summation
 - Dot products of vectors
 - Transformation of dense matrices

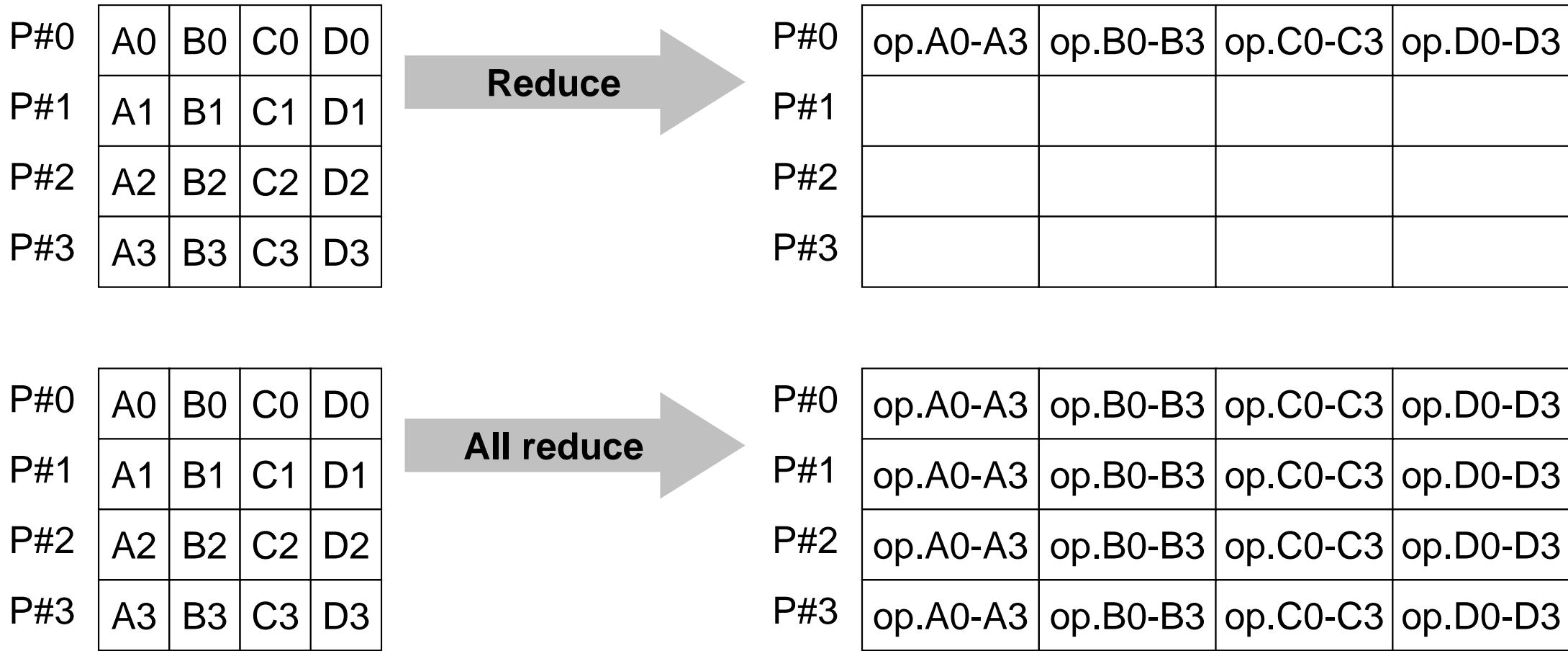
Example of Collective Communications (1/4)



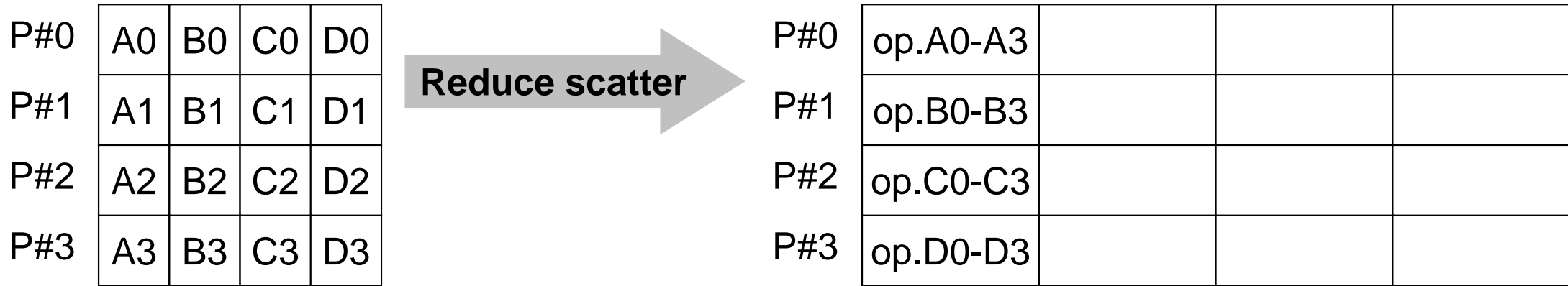
Example of Collective Communications (2/4)



Example of Collective Communications (3/4)



Example of Collective Communications (4/4)



Examples by Collective Comm.

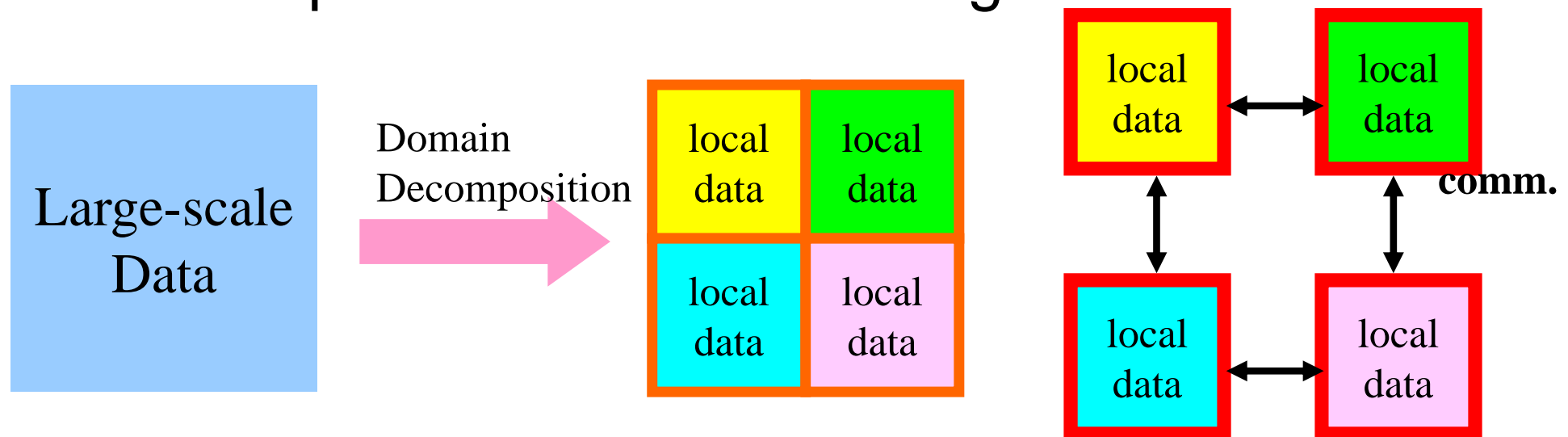
- **Dot Products of Vectors**
- Scatter/Gather
- Reading Distributed Files
- MPI_Allgatherv

Global/Local Data

- Data structure of parallel computing based on SPMD, where large scale “global data” is decomposed to small pieces of “local data”.

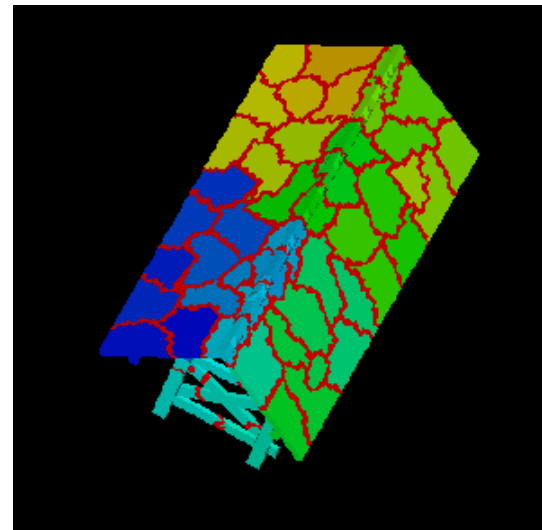
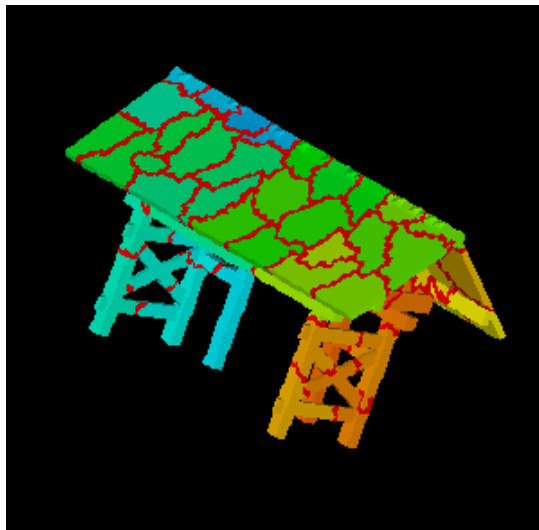
Domain Decomposition/Partitioning

- PC with 1GB RAM: can execute FEM application with up to 10^6 meshes
 - $10^3\text{km} \times 10^3\text{km} \times 10^2\text{km}$ (SW Japan): 10^8 meshes by 1km cubes
- Large-scale Data: Domain decomposition, parallel & local operations
- Global Computation: Comm. among domains needed



Local Data Structure

- It is important to define proper local data structure for target computation (and its algorithm)
 - Algorithms= Data Structures
- Main objective of this class !



Global/Local Data

- Data structure of parallel computing based on SPMD, where large scale “global data” is decomposed to small pieces of “local data”.
- Consider the dot product of following VECp and VECs with length=20 by parallel computation using 4 processors

```

VECp ( 1) =  2
      ( 2) =  2
      ( 3) =  2
...
      (18) =  2
      (19) =  2
      (20) =  2
    
```

```

VECs ( 1) =  3
      ( 2) =  3
      ( 3) =  3
...
      (18) =  3
      (19) =  3
      (20) =  3
    
```

```

VECp [ 0] =  2
      [ 1] =  2
      [ 2] =  2
...
      [17] =  2
      [18] =  2
      [19] =  2
    
```

```

VECs [ 0] =  3
      [ 1] =  3
      [ 2] =  3
...
      [17] =  3
      [18] =  3
      [19] =  3
    
```

<\$O-S1>/dot.f, dot.c

```
implicit REAL*8 (A-H,O-Z)
real(kind=8),dimension(20):: &
    VECp,  VECs

do i= 1, 20
    VECp(i)= 2.0d0
    VECs(i)= 3.0d0
enddo

sum= 0.d0
do ii= 1, 20
    sum= sum + VECp(ii)*VECs(ii)
enddo

stop
end
```

```
#include <stdio.h>
int main(){
    int i;
    double VECp[20], VECs[20]
    double sum;

    for(i=0;i<20;i++){
        VECp[i]= 2.0;
        VECs[i]= 3.0;
    }

    sum = 0.0;
    for(i=0;i<20;i++){
        sum += VECp[i] * VECs[i];
    }
    return 0;
}
```

<\$O-S1>/dot.f, dot.c (do it on ECCS 2016)

```
>$ cd /lustre/gt14/t14XXX/pFEM/mpi/S1
```

```
>$ gcc dot.c
```

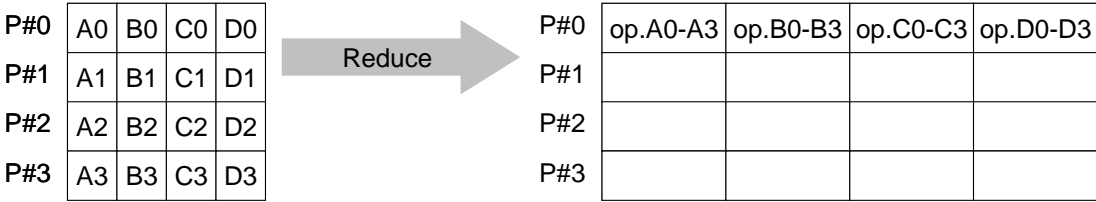
```
>$ ifort dot.f
```

```
>$ ./a.out
```

1	2.	3.
2	2.	3.
3	2.	3.
...		
18	2.	3.
19	2.	3.
20	2.	3.

```
dot product      120.
```

MPI_REDUCE



- Reduces values on all processes to a single value
 - Summation, Product, Max, Min etc.
- call **MPI_REDUCE**
(sendbuf, recvbuf, count, datatype, op, root, comm, ierr)
 - **sendbuf** choice I starting address of send buffer
 - **recvbuf** choice O starting address receive buffer
 - type is defined by "**datatype**"
 - **count** I I number of elements in send/receive buffer
 - **datatype** I I data type of elements of send/recive buffer
 - FORTRAN MPI_INTEGER, MPI_REAL, MPI_DOUBLE_PRECISION, MPI_CHARACTER etc.
 - C MPI_INT, MPI_FLOAT, MPI_DOUBLE, MPI_CHAR etc
 - **op** I I reduce operation
 - MPI_MAX, MPI_MIN, MPI_SUM, MPI_PROD, MPI_LAND, MPI_BAND etc
 - Users can define operations by **MPI_OP_CREATE**
 - **root** I I rank of root process
 - **comm** I I communicator
 - **ierr** I O completion code

Send/Receive Buffer (Sending/Receiving)

- Arrays of “send (sending) buffer” and “receive (receiving) buffer” often appear in MPI.
- Addresses of “send (sending) buffer” and “receive (receiving) buffer” must be different.

Send/Receive Buffer (1/3)

A: Scalar

```
call MPI_REDUCE  
(A, recvbuf, 1, datatype, op, root, comm, ierr)
```

```
MPI_Reduce  
(A, recvbuf, 1, datatype, op, root, comm)
```

Send/Receive Buffer (2/3)

A: Array

```
call MPI_REDUCE  
(A, recvbuf, 3, datatype, op, root, comm, ierr)
```

```
MPI_Reduce  
(A, recvbuf, 3, datatype, op, root, comm)
```

- Starting Address of Send Buffer
 - $A(1)$: Fortran, $A[0]$: C
 - 3 (continuous) components of A ($A(1) - A(3)$, $A[0] - A[2]$) are sent

A(:)	1	2	3	4	5	6	7	8	9	10
A[:]	0	1	2	3	4	5	6	7	8	9

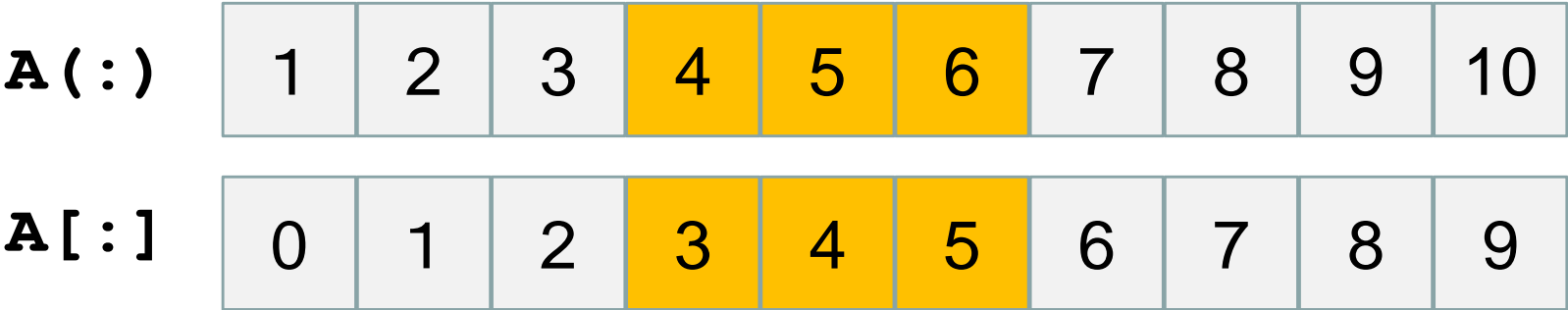
Send/Receive Buffer (3/3)

A: Array

```
call MPI_REDUCE
(A(4), recvbuf, 3, datatype, op, root, comm, ierr)

MPI_Reduce
(A[3], recvbuf, 3, datatype, op, root, comm)
```

- Starting Address of Send Buffer
 - A(4): Fortran, A[3]: C
 - 3 (continuous) components of A (A(4)–A(6), A[3]–A[5]) are sent



Example of MPI_Reduce (1/2)

```
call MPI_REDUCE  
(sendbuf, recvbuf, count, datatype, op, root, comm, ierr)
```

```
real(kind=8):: X0, X1  
  
call MPI_REDUCE  
(X0, X1, 1, MPI_DOUBLE_PRECISION, MPI_MAX, 0, <comm>, ierr)
```

```
real(kind=8):: X0(4), XMAX(4)  
  
call MPI_REDUCE  
(X0, XMAX, 4, MPI_DOUBLE_PRECISION, MPI_MAX, 0, <comm>, ierr)
```

Global Max. values of X0(i) go to XMAX(i) on #0 process (i=1-4)

Example of MPI_Reduce (2/2)

```
call MPI_REDUCE  
(sendbuf, recvbuf, count, datatype, op, root, comm, ierr)
```

```
real(kind=8):: X0, XSUM  
  
call MPI_REDUCE  
(X0, XSUM, 1, MPI_DOUBLE_PRECISION, MPI_SUM, 0, <comm>, ierr)
```

Global summation of X0 goes to XSUM on #0 process.

```
real(kind=8):: X0(4)  
  
call MPI_REDUCE  
(X0(1), X0(3), 2, MPI_DOUBLE_PRECISION, MPI_SUM, 0, <comm>, ierr)
```

- Global summation of X0(1) goes to X0(3) on #0 process.
- Global summation of X0(2) goes to X0(4) on #0 process.

Diagram illustrating a broadcast operation:

Initial State (Left):

P#0	A0	B0	C0	D0
P#1				
P#2				
P#3				

Broadcast Operation (Arrow):

Final State (Right):

P#0	A0	B0	C0	D0
P#1	A0	B0	C0	D0
P#2	A0	B0	C0	D0
P#3	A0	B0	C0	D0

- # Fortran

“op” of MPI_Reduce/Allreduce

```
call MPI_REDUCE
```

```
(sendbuf, recvbuf, count, datatype, op, root, comm, ierr)
```

- `MPI_MAX`, `MPI_MIN` Max, Min
- `MPI_SUM`, `MPI_PROD` Summation, Product
- `MPI LAND` Logical AND

Local Data (1/2)

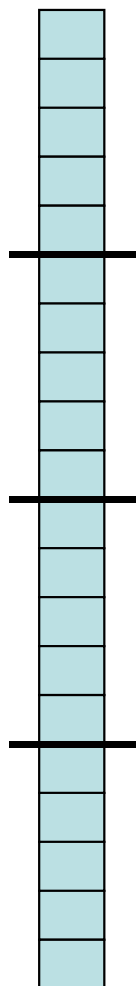
- Decompose vector with length=20 into 4 domains (processes)
- Each process handles a vector with length= 5

```

VECp ( 1) =  2
      ( 2) =  2
      ( 3) =  2
...
      (18) =  2
      (19) =  2
      (20) =  2
    
```

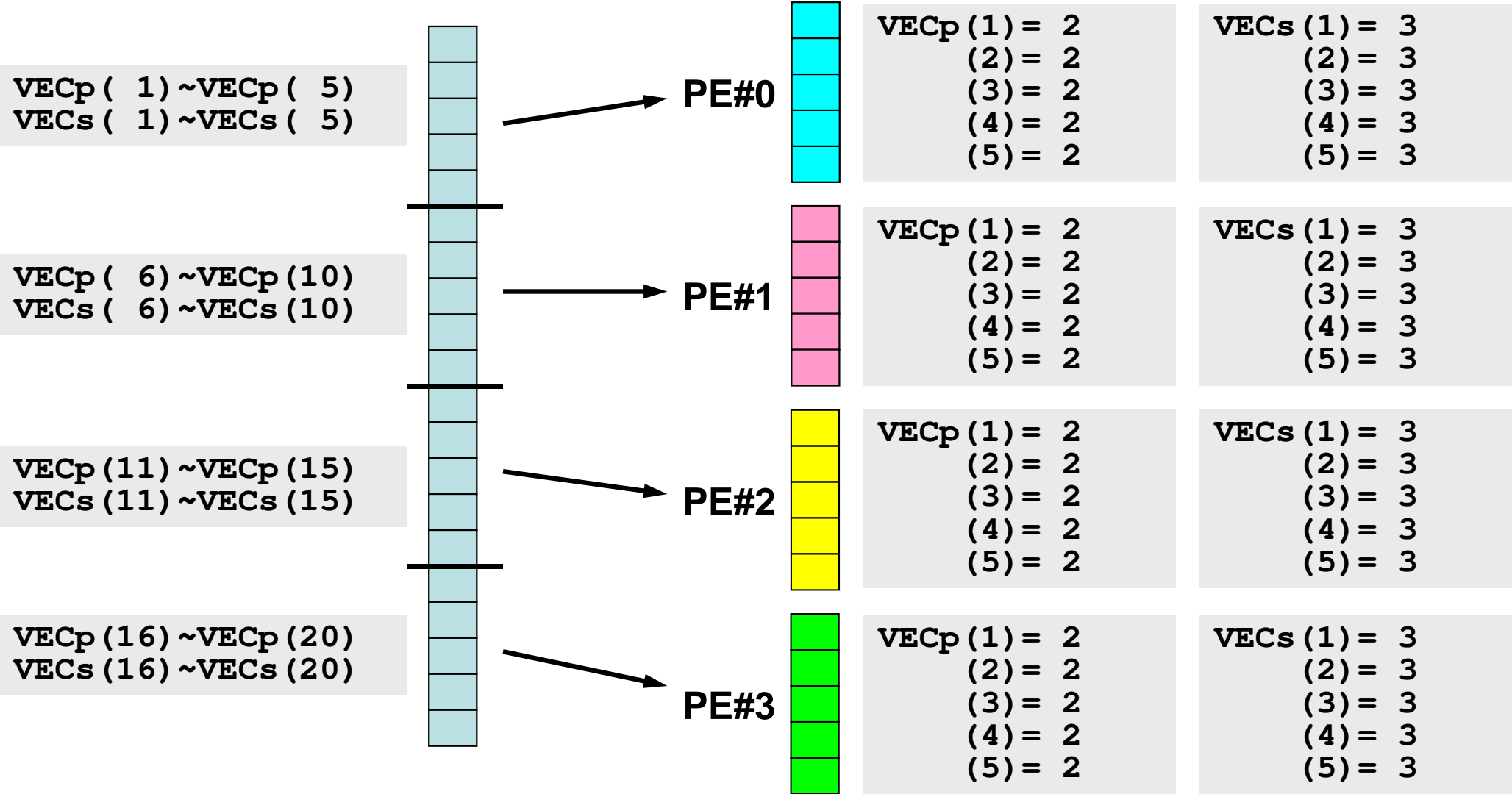
```

VECs ( 1) =  3
      ( 2) =  3
      ( 3) =  3
...
      (18) =  3
      (19) =  3
      (20) =  3
    
```



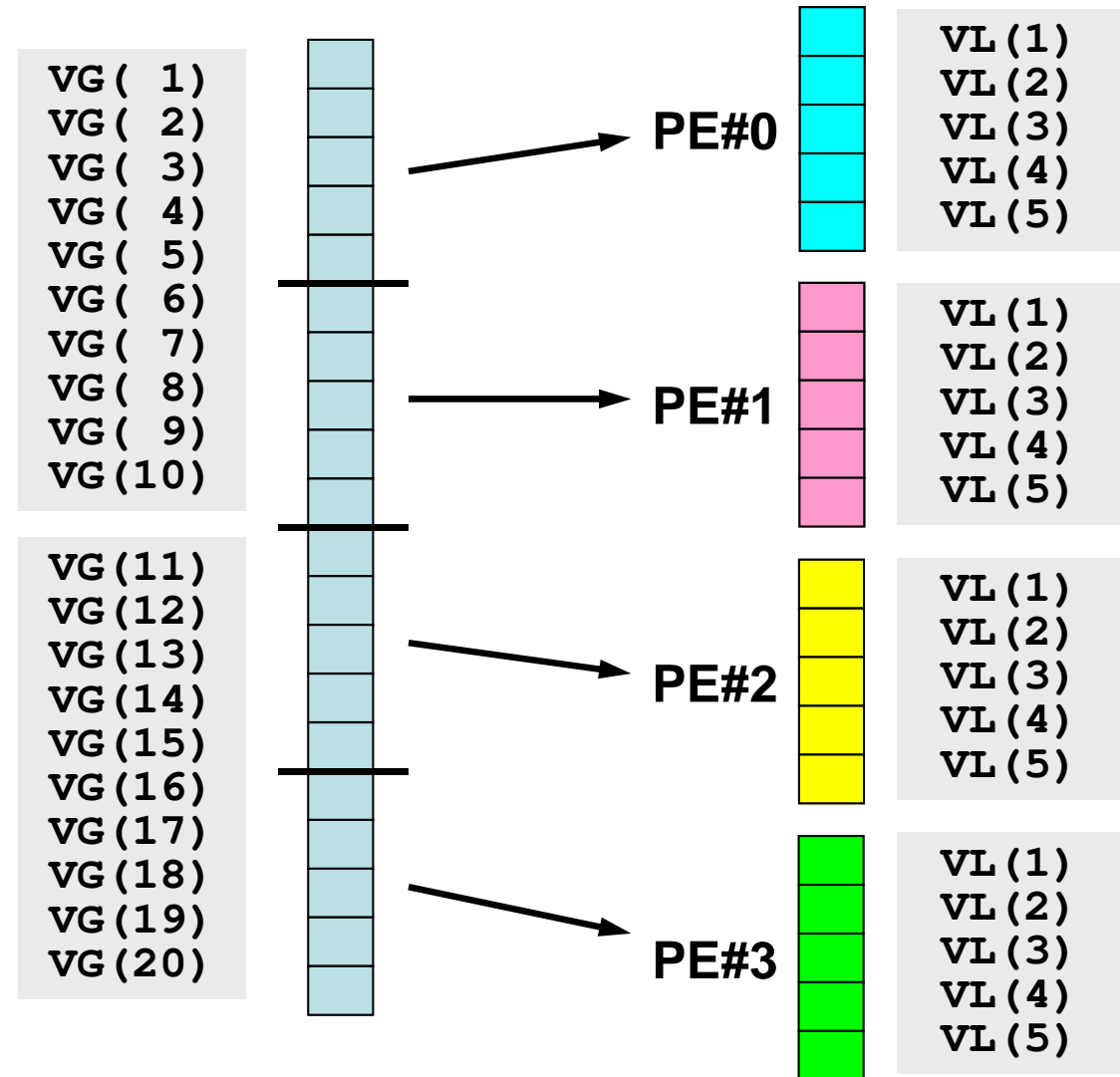
Local Data (2/2)

- 1th-5th components of original global vector go to 1th-5th components of PE#0, 6th-10th -> PE#1, 11th-15th -> PE#2, 16th-20th -> PE#3.



But ...

- It is too easy !! Just decomposing and renumbering from 1 (or 0).
- Of course, this is not enough. Further examples will be shown in the latter part.



Example: Dot Product (1/3)

<\$O-S1>/allreduce.f

```
implicit REAL*8 (A-H,O-Z)
include 'mpif.h'
integer :: PETOT, my_rank, ierr
real(kind=8), dimension(5) :: VECp, VECs

call MPI_INIT      (ierr)
call MPI_COMM_SIZE (MPI_COMM_WORLD, PETOT, ierr )
call MPI_COMM_RANK (MPI_COMM_WORLD, my_rank, ierr )

sumA= 0.d0
sumR= 0.d0
do i= 1, 5
    VECp(i)= 2.d0
    VECs(i)= 3.d0
enddo

sum0= 0.d0
do i= 1, 5
    sum0= sum0 + VECp(i) * VECs(i)
enddo

if (my_rank.eq.0) then
    write (*,'(a)') '(my_rank, sumALLREDUCE, sumREDUCE) `
endif
```

Local vector is generated
at each local process.

Example: Dot Product (2/3)

<\$O-S1>/allreduce.f

```
!C
!C-- REDUCE
    call MPI_REDUCE (sum0, sumR, 1, MPI_DOUBLE_PRECISION, MPI_SUM, 0, &
                    MPI_COMM_WORLD, ierr)

!C
!C-- ALL-REDUCE
    call MPI_Allreduce (sum0, sumA, 1, MPI_DOUBLE_PRECISION, MPI_SUM, &
                    MPI_COMM_WORLD, ierr)

    write (*, '(a,i5, 2(1pe16.6))') 'before BCAST', my_rank, sumA, sumR
```

Dot Product

Summation of results of each process (sum0)

“sumR” has value only on PE#0.

“sumA” has value on all processes by MPI_Allreduce

Example: Dot Product (3/3)

<\$O-S1>/allreduce.f

```
!C
!C-- BCAST
  call MPI_BCAST (sumR, 1, MPI_DOUBLE_PRECISION, 0, MPI_COMM_WORLD, &
                  ierr)
  write (*, '(a,i5, 2(1pe16.6))') 'after BCAST', my_rank, sumA, sumR

  call MPI_FINALIZE (ierr)

  stop
end
```

“sumR” has value on PE#1-#3 by MPI_Bcast

Execute <\$0-S1>/allreduce.f/c

```
$> cd /lustre/gt14/t14XXX/pFEM/mpi/S1
$> mpicc -O3 allreduce.c
$> mpiifort -O3 allreduce.f
(modify go4.sh, 4 process)
$> qsub go4.sh
```

```
(my_rank, sumALLREDUCE, sumREDUCE)

before BCAST      0      1.2000000E+02      1.2000000E+02
after  BCAST      0      1.2000000E+02      1.2000000E+02

before BCAST      1      1.2000000E+02      0.0000000E+00
after  BCAST      1      1.2000000E+02      1.2000000E+02

before BCAST      3      1.2000000E+02      0.0000000E+00
after  BCAST      3      1.2000000E+02      1.2000000E+02

before BCAST      2      1.2000000E+02      0.0000000E+00
after  BCAST      2      1.2000000E+02      1.2000000E+02
```

Examples by Collective Comm.

- Dot Products of Vectors
- **Scatter/Gather**
- Reading Distributed Files
- MPI_Allgatherv

Global/Local Data (1/3)

- Parallelization of an easy process where a real number α is added to each component of real vector **VECg**:

```
do i= 1, NG  
  VECg(i)= VECg(i) + ALPHA  
enddo
```

```
for (i=0; i<NG; i++){  
  VECg[i]= VECg[i] + ALPHA  
}
```

Global/Local Data (2/3)

- Configurationa
 - **NG= 32 (length of the vector)**
 - **ALPHA=1000.**
 - Process # of MPI= 4
- Vector VECg has following 32 components
(**<\$T-S1>/a1x.all**):

(101. 0,	103. 0,	105. 0,	106. 0,	109. 0,	111. 0,	121. 0,	151. 0,
201. 0,	203. 0,	205. 0,	206. 0,	209. 0,	211. 0,	221. 0,	251. 0,
301. 0,	303. 0,	305. 0,	306. 0,	309. 0,	311. 0,	321. 0,	351. 0,
401. 0,	403. 0,	405. 0,	406. 0,	409. 0,	411. 0,	421. 0,	451. 0)

Global/Local Data (3/3)

- Procedure
 - ① Reading vector **VECg** with length=32 from one process (e.g. 0th process)
 - Global Data
 - ② Distributing vector components to 4 MPI processes equally (i.e. length= 8 for each processes)
 - Local Data, Local ID/Numbering
 - ③ Adding **ALPHA** to each component of the local vector (with length= 8) on each process.
 - ④ Merging the results to global vector with length= 32.
- Actually, we do not need parallel computers for such a kind of small computation.

Operations of Scatter/Gather (1/8)

Reading **VECg** (length=32) from a process (e.g. #0)

- Reading global data from #0 process

```
include 'mpif.h'
integer, parameter :: NG= 32
real(kind=8), dimension(NG):: VECg

call MPI_INIT (ierr)
call MPI_COMM_SIZE (<comm>, PETOT , ierr)
call MPI_COMM_RANK (<comm>, my_rank, ierr)

if (my_rank.eq.0) then
  open (21, file= 'a1x.all', status= 'unknown')
  do i= 1, NG
    read (21,*) VECg(i)
  enddo
  close (21)
endif
```

```
#include <mpi.h>
#include <stdio.h>
#include <math.h>
#include <assert.h>

int main(int argc, char **argv) {
  int i, NG=32;
  int PeTot, MyRank, MPI_Comm;
  double VECg[32];
  char filename[80];
  FILE *fp;

  MPI_Init(&argc, &argv);
  MPI_Comm_size(<comm>, &PeTot);
  MPI_Comm_rank(<comm>, &MyRank);

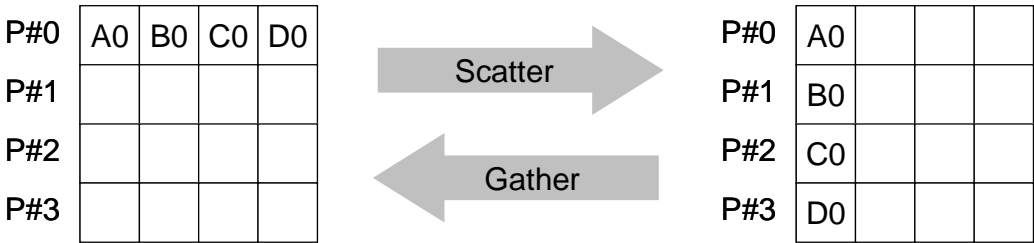
  fp = fopen("a1x.all", "r");
  if(!MyRank) for(i=0;i<NG;i++) {
    fscanf(fp, "%lf", &VECg[i]);
  }
}
```

Operations of Scatter/Gather (2/8)

Distributing global data to 4 process equally (*i.e.* length=8 for each process)

- MPI_Scatter

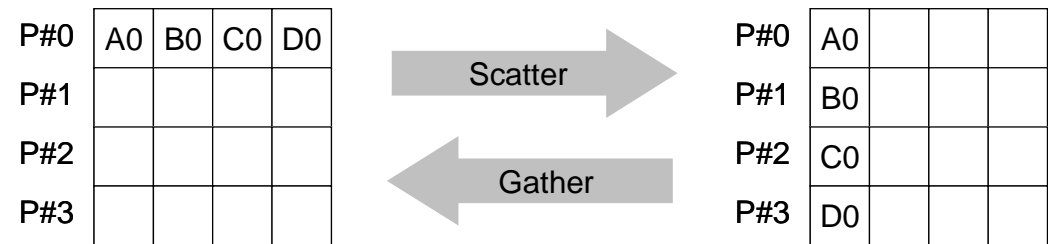
MPI_SCATTER



- Sends data from one process to all other processes in a communicator
 - `scount`-size messages are sent to each process
- call **MPI_SCATTER** (**sendbuf**, **scount**, **sendtype**, **recvbuf**, **rcount**, **recvtype**, **root**, **comm**, **ierr**)
 - **sendbuf** choice I starting address of sending buffer
 type is defined by "datatype"
 - **scount** I I number of elements sent to each process
 - **sendtype** I I data type of elements of sending buffer
 FORTRAN MPI_INTEGER, MPI_REAL, MPI_DOUBLE_PRECISION, MPI_CHARACTER etc.
 C MPI_INT, MPI_FLOAT, MPI_DOUBLE, MPI_CHAR etc.
 - **recvbuf** choice O starting address of receiving buffer
 - **rcount** I I number of elements received from the root process
 - **recvtype** I I data type of elements of receiving buffer
 - **root** I I rank of root process
 - **comm** I I communicator
 - **ierr** I O completion code

MPI_SCATTER

(cont.)



- call `MPI_SCATTER (sendbuf, scount, sendtype, recvbuf, rcount, recvtype, root, comm, ierr)`
 - sendbuf choice I starting address of sending buffer
type is defined by "datatype"
 - scount I I number of elements sent to each process
 - sendtype I I data type of elements of sending buffer
 - recvbuf choice O starting address of receiving buffer
 - rcount I I number of elements received from the root process
 - recvtype I I data type of elements of receiving buffer
 - root I I rank of root process
 - comm I I communicator
 - ierr I O completion code
- Usually
 - `scount = rcount`
 - `sendtype= recvtype`
- This function sends scount components starting from sendbuf (sending buffer) at process #root to each process in comm. Each process receives rcount components starting from recvbuf (receiving buffer).

Operations of Scatter/Gather (3/8)

Distributing global data to 4 processes equally

- Allocating receiving buffer **VEC** (length=8) at each process.
- 8 components sent from sending buffer **VECg** of process #0 are received at each process #0-#3 as 1st-8th components of receiving buffer **VEC**.

```
integer, parameter :: N = 8
real(kind=8), dimension(N) :: VEC
...
call MPI_Scatter                                &
    (VECg, N, MPI_DOUBLE_PRECISION, &
     VEC, N, MPI_DOUBLE_PRECISION, &
     0, <comm>, ierr)
```

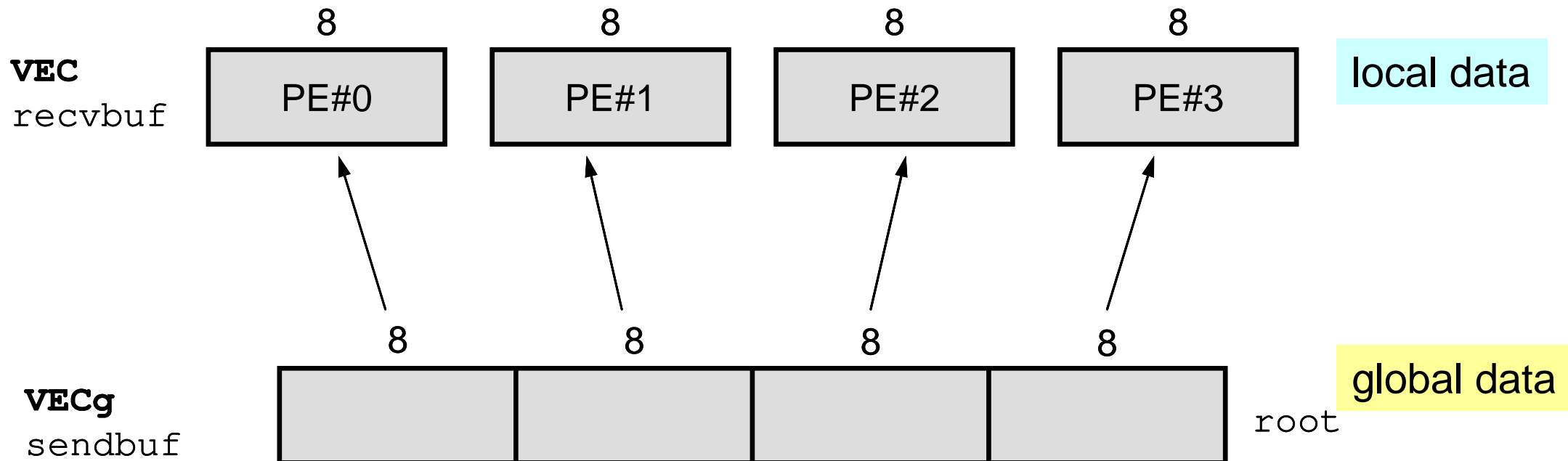
```
int N=8;
double VEC [8];
...
MPI_Scatter (VECg, N, MPI_DOUBLE, VEC, N,
MPI_DOUBLE, 0, <comm>);
```

```
call MPI_SCATTER
(sendbuf, scount, sendtype, recvbuf, rcount,
recvtype, root, comm, ierr)
```

Operations of Scatter/Gather (4/8)

Distributing global data to 4 processes equally

- 8 components are scattered to each process from root (#0)
 - 1st-8th components of **VECg** are stored as 1st-8th ones of **VEC** at **#0**, 9th-16th components of **VECg** are stored as 1st-8th ones of **VEC** at **#1**, etc.
- **VECg**: Global Data, **VEC**: Local Data



Operations of Scatter/Gather (5/8)

Distributing global data to 4 processes equally

- Global Data: 1st-32nd components of **VECg** at **#0**
- Local Data: 1st-8th components of **VEC** at each process
- Each component of **VEC** can be written from each process in the following way:

```
do i= 1, N
  write (*, '(a, 2i8,f10.0)') 'before', my_rank, i, VEC(i)
enddo
```

```
for(i=0;i<N;i++){
  printf("before %5d %5d %10.0F\n", MyRank, i+1, VEC[i]);}
```


Operations of Scatter/Gather (5/8)

Distributing global data to 4 processes equally

- Global Data: 1st-32nd components of **VECg** at **#0**
- Local Data: 1st-8th components of **VEC** at each process
- Each component of **VEC** can be written from each process in the following way:

PE#0

before	0	1	101.
before	0	2	103.
before	0	3	105.
before	0	4	106.
before	0	5	109.
before	0	6	111.
before	0	7	121.
before	0	8	151.

PE#1

before	1	1	201.
before	1	2	203.
before	1	3	205.
before	1	4	206.
before	1	5	209.
before	1	6	211.
before	1	7	221.
before	1	8	251.

PE#2

before	2	1	301.
before	2	2	303.
before	2	3	305.
before	2	4	306.
before	2	5	309.
before	2	6	311.
before	2	7	321.
before	2	8	351.

PE#3

before	3	1	401.
before	3	2	403.
before	3	3	405.
before	3	4	406.
before	3	5	409.
before	3	6	411.
before	3	7	421.
before	3	8	451.

Operations of Scatter/Gather (6/8)

On each process, **ALPHA** is added to each of 8 components of **VEC**

- On each process, computation is in the following way

```
real(kind=8), parameter :: ALPHA= 1000.  
do i= 1, N  
  VEC(i)= VEC(i) + ALPHA  
enddo
```

```
double ALPHA=1000. ;  
...  
for (i=0; i<N; i++) {  
  VEC[i]= VEC[i] + ALPHA;}
```

- Results:

PE#0			
after	0	1	1101.
after	0	2	1103.
after	0	3	1105.
after	0	4	1106.
after	0	5	1109.
after	0	6	1111.
after	0	7	1121.
after	0	8	1151.

PE#1			
after	1	1	1201.
after	1	2	1203.
after	1	3	1205.
after	1	4	1206.
after	1	5	1209.
after	1	6	1211.
after	1	7	1221.
after	1	8	1251.

PE#2			
after	2	1	1301.
after	2	2	1303.
after	2	3	1305.
after	2	4	1306.
after	2	5	1309.
after	2	6	1311.
after	2	7	1321.
after	2	8	1351.

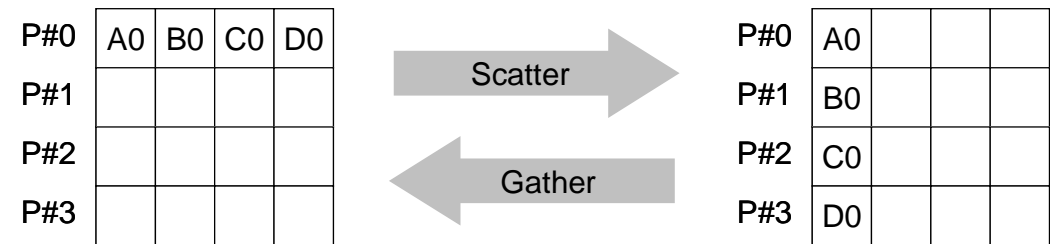
PE#3			
after	3	1	1401.
after	3	2	1403.
after	3	3	1405.
after	3	4	1406.
after	3	5	1409.
after	3	6	1411.
after	3	7	1421.
after	3	8	1451.

Operations of Scatter/Gather (7/8)

Merging the results to global vector with length= 32

- Using MPI_Gather (inverse operation to MPI_Scatter)

MPI_GATHER



- Gathers together values from a group of processes, inverse operation to MPI_Scatter
- call **MPI_GATHER (sendbuf, scount, sendtype, recvbuf, rcount, recvtype, root, comm, ierr)**
 - sendbuf** choice I starting address of sending buffer
 - scount** I I number of elements sent to each process
 - sendtype** I I data type of elements of sending buffer
 - recvbuf** choice O starting address of receiving buffer
 - rcount** I I number of elements received from the root process
 - recvtype** I I data type of elements of receiving buffer
 - root** I I rank of root process
 - comm** I I communicator
 - ierr** I O completion code
- recvbuf** is on **root** process.

Operations of Scatter/Gather (8/8)

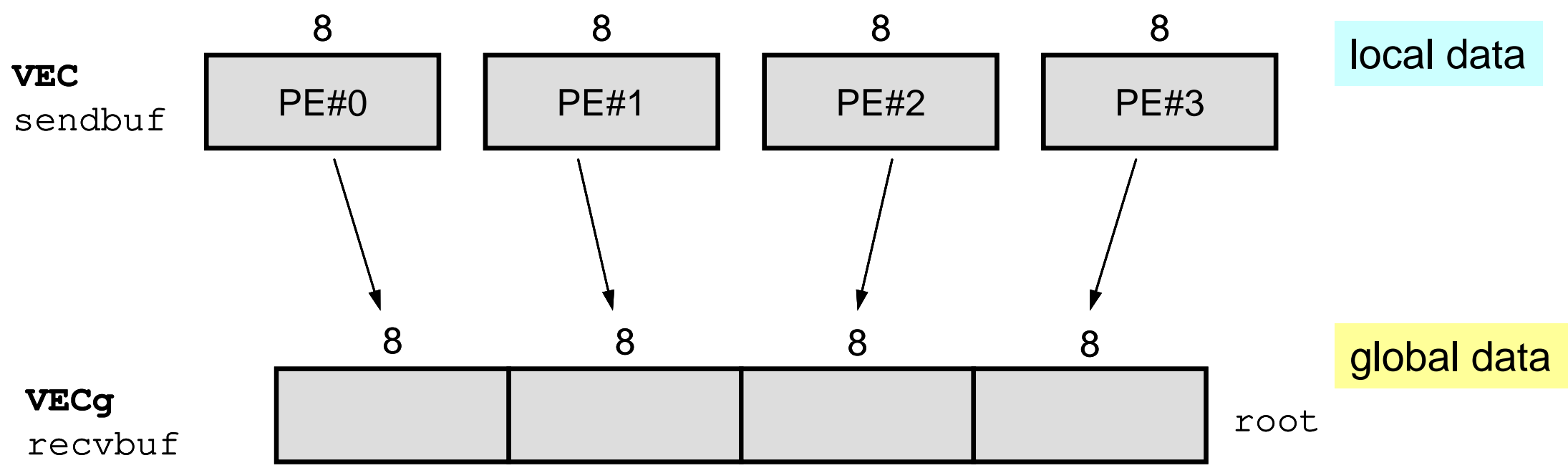
Merging the results to global vector with length= 32

- Each process components of **VEC** to **VECg** on root (#0 in this case).

```
call MPI_Gather
      (VEC , N, MPI_DOUBLE_PRECISION, &
       VECg, N, MPI_DOUBLE_PRECISION, &
       0, <comm>, ierr)
```

```
MPI_Gather (VEC, N, MPI_DOUBLE, VECg, N,
           MPI_DOUBLE, 0, <comm>);
```

- 8 components are gathered from each process to the root process.



<\$O-S1>/scatter-gather.f/c example

```
>$ cd /lustre/gt14/t14XXX/pFEM/mpi/S1
$> mpicc -O3 scatter-gather.c
$> mpiifort -O3 scatter-gather.f
$> (exec.4 proc's) qsub go4.sh
```

PE#0

before 0 1 101.
before 0 2 103.
before 0 3 105.
before 0 4 106.
before 0 5 109.
before 0 6 111.
before 0 7 121.
before 0 8 151.

PE#1

before 1 1 201.
before 1 2 203.
before 1 3 205.
before 1 4 206.
before 1 5 209.
before 1 6 211.
before 1 7 221.
before 1 8 251.

PE#2

before 2 1 301.
before 2 2 303.
before 2 3 305.
before 2 4 306.
before 2 5 309.
before 2 6 311.
before 2 7 321.
before 2 8 351.

PE#3

before 3 1 401.
before 3 2 403.
before 3 3 405.
before 3 4 406.
before 3 5 409.
before 3 6 411.
before 3 7 421.
before 3 8 451.

PE#0

after 0 1 1101.
after 0 2 1103.
after 0 3 1105.
after 0 4 1106.
after 0 5 1109.
after 0 6 1111.
after 0 7 1121.
after 0 8 1151.

PE#1

after 1 1 1201.
after 1 2 1203.
after 1 3 1205.
after 1 4 1206.
after 1 5 1209.
after 1 6 1211.
after 1 7 1221.
after 1 8 1251.

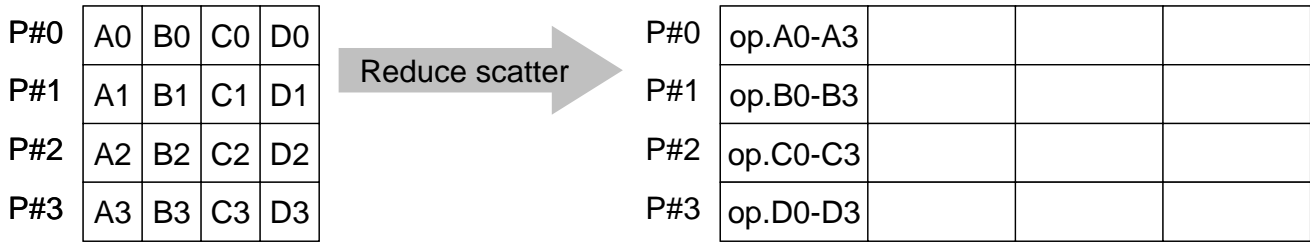
PE#2

after 2 1 1301.
after 2 2 1303.
after 2 3 1305.
after 2 4 1306.
after 2 5 1309.
after 2 6 1311.
after 2 7 1321.
after 2 8 1351.

PE#3

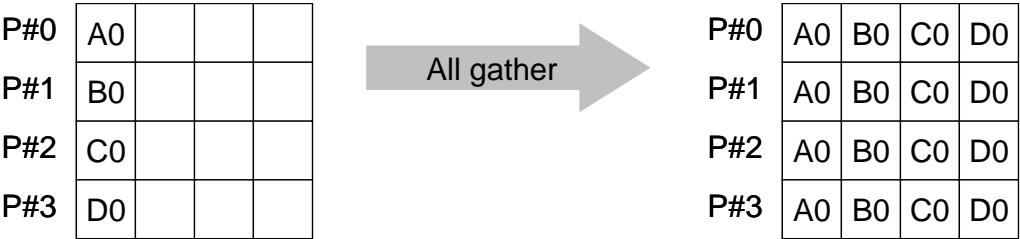
after 3 1 1401.
after 3 2 1403.
after 3 3 1405.
after 3 4 1406.
after 3 5 1409.
after 3 6 1411.
after 3 7 1421.
after 3 8 1451.

MPI_REDUCE_SCATTER



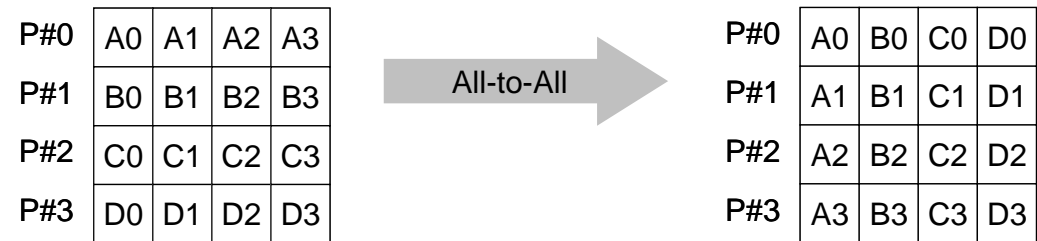
- MPI_REDUCE + MPI_SCATTER
- **call MPI_REDUCE_SCATTER (sendbuf, recvbuf, rcount, datatype, op, comm, ierr)**
 - sendbuf choice I starting address of sending buffer
 - recvbuf choice O starting address of receiving buffer
 - rcount I I integer array specifying the number of elements in result distributed to each process. Array must be identical on all calling processes.
 - datatype I I data type of elements of sending/receiving buffer
 - op I I reduce operation
 - comm I I communicator
 - ierr I O completion code

MPI_ALLGATHER



- MPI_GATHER+MPI_BCAST
 - Gathers data from all tasks and distribute the combined data to all tasks
- call MPI_ALLGATHER (sendbuf, scount, sendtype, recvbuf, rcount, recvtype, comm, ierr)
 - sendbuf choice I starting address of sending buffer
 - scount I I number of elements sent to each process
 - sendtype I I data type of elements of sending buffer
 - recvbuf choice O starting address of receiving buffer
 - rcount I I number of elements received from each process
 - recvtype I I data type of elements of receiving buffer
 - comm I I communicator
 - ierr I O completion code

MPI_ALLTOALL



- Sends data from all to all processes: transformation of dense matrix
- **call MPI_ALLTOALL (sendbuf, scount, sendtype, recvbuf, rcount, recvrype, comm, ierr)**
 - **sendbuf** choice I starting address of sending buffer
 - **scount** I I number of elements sent to each process
 - **sendtype** I I data type of elements of sending buffer
 - **recvbuf** choice O starting address of receiving buffer
 - **rcount** I I number of elements received from each process
 - **recvrype** I I data type of elements of receiving buffer
 - **comm** I I communicator
 - **ierr** I O completion code

Examples by Collective Comm.

- Dot Products of Vectors
- Scatter/Gather
- **Reading Distributed Files**
- MPI_Allgatherv

Operations of Distributed Local Files

- In Scatter/Gather example, PE#0 reads global data, that is *scattered* to each processor, then parallel operations are done.
- If the problem size is very large, a single processor may not read entire global data.
 - If the entire global data is decomposed to distributed local data sets, each process can read the local data.
 - If global operations are needed to a certain sets of vectors, MPI functions, such as MPI_Gather etc. are available.

Reading Distributed Local Files: Uniform Vec. Length (1/2)

```
>$ cd /lustre/gt14/t14XXX/pFEM/mpi/S1
>$ ls a1.*
a1.0 a1.1 a1.2 a1.3      a1x.all is decomposed to
                             4 files.

>$ mpicc -O3 file.c
>$ mpiifort -O3 file.f
(modify go4.sh for 4 processes)
>$ qsub go4.sh
```

a1.0

101.0
103.0
105.0
106.0
109.0
111.0
121.0
151.0

a1.1

201.0
203.0
205.0
206.0
209.0
211.0
221.0
251.0

a1.2

301.0
303.0
305.0
306.0
309.0
311.0
321.0
351.0

a1.3

401.0
403.0
405.0
406.0
409.0
411.0
421.0
451.0

go4.sh

```
#!/bin/sh
```

```
#PBS -q u-lecture4
```

```
#PBS -N test
```

```
#PBS -l select=1:mpiprocs=4
```

```
#PBS -Wgroup_list=gt14
```

```
#PBS -l walltime=00:05:00
```

```
#PBS -e err
```

```
#PBS -o test.lst
```

```
cd $PBS_O_WORKDIR
```

```
. /etc/profile.d/modules.sh
```

```
export I_MPI_PIN_DOMAIN=socket
```

```
export I_MPI_PERHOST=4
```

```
mpirun ./impimap.sh ./a.out
```

Name of "QUEUE"

Job Name

node#, proc#/node

Group Name (Wallet)

Computation Time

Standard Error

Standard Outpt

go to current dir
(ESSENTIAL)

Execution on each socket
=mpiprocs, stable
Exec's

Reading Distributed Local Files: Uniform Vec. Length (2/2)

<\$O-S1>/file.f

```
implicit REAL*8 (A-H,O-Z)
include 'mpif.h'
integer :: PETOT, my_rank, ierr
real(kind=8), dimension(8) :: VEC
character(len=80) :: filename

call MPI_INIT      (ierr)
call MPI_COMM_SIZE (MPI_COMM_WORLD, PETOT, ierr )
call MPI_COMM_RANK (MPI_COMM_WORLD, my_rank, ierr )

if (my_rank.eq.0) filename= 'a1.0'
if (my_rank.eq.1) filename= 'a1.1'
if (my_rank.eq.2) filename= 'a1.2'
if (my_rank.eq.3) filename= 'a1.3'

open (21, file= filename, status= 'unknown')
  do i= 1, 8
    read (21,*) VEC(i)
  enddo
close (21)

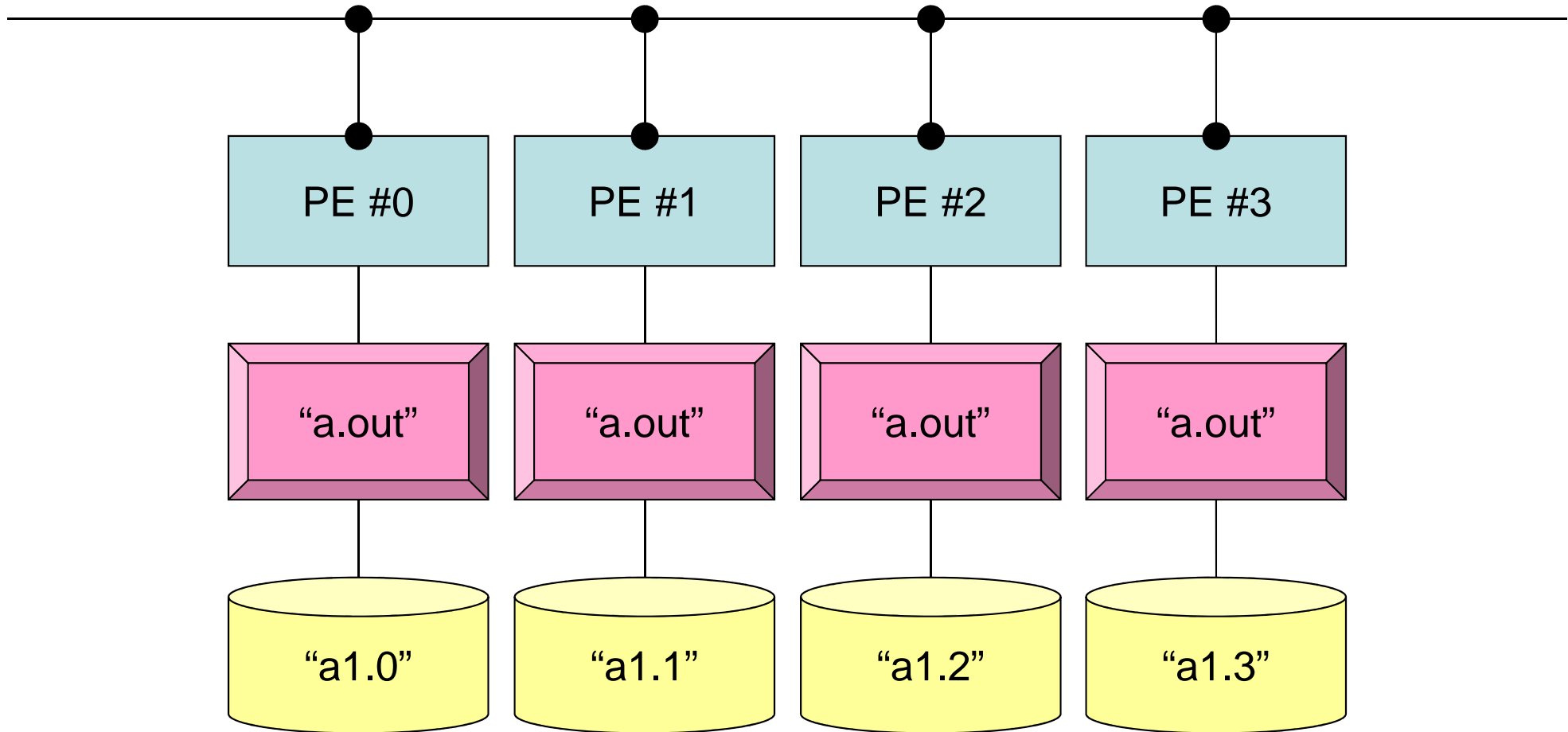
call MPI_FINALIZE (ierr)

stop
end
```

Similar to
"Hello"

Local ID is 1-8

Typical SPMD Operation



```
mpirun -np 4 a.out
```

Non-Uniform Vector Length (1/2)

```
>$ cd /lustre/gt14/t14XXX/pFEM/mpi/S1
>$ ls a2.*
    a2.0 a2.1 a2.2 a2.3
>$ cat a2.0
5          Number of Components at each Process
201.0      Components
203.0
205.0
206.0
209.0

>$ mpicc -O3 file2.c
>$ mpiifort -O3 file2.f

(modify go4.sh for 4 processes)
>$ qsub go4.sh
```


a2.0~a2.3

PE#0

8
101.0
103.0
105.0
106.0
109.0
111.0
121.0
151.0

PE#1

5
201.0
203.0
205.0
206.0
209.0

PE#2

7
301.0
303.0
305.0
306.0
311.0
321.0
351.0

PE#3

3
401.0
403.0
405.0

Non-Uniform Vector Length (2/2)

<\$O-S1>/file2.f

```
implicit REAL*8 (A-H,O-Z)
include 'mpif.h'
integer :: PETOT, my_rank, ierr
real(kind=8), dimension(:), allocatable :: VEC
character(len=80) :: filename

call MPI_INIT      (ierr)
call MPI_COMM_SIZE (MPI_COMM_WORLD, PETOT, ierr )
call MPI_COMM_RANK (MPI_COMM_WORLD, my_rank, ierr )

if (my_rank.eq.0) filename= 'a2.0'
if (my_rank.eq.1) filename= 'a2.1'
if (my_rank.eq.2) filename= 'a2.2'
if (my_rank.eq.3) filename= 'a2.3'

open (21, file= filename, status= 'unknown')
  read (21,*) N
  allocate (VEC(N))
  do i= 1, N
    read (21,*) VEC(i)
  enddo
close(21)

call MPI_FINALIZE (ierr)
stop
end
```

“N” is different at each process

How to generate local data

- Reading global data ($N=N_G$)
 - Scattering to each process
 - Parallel processing on each process
 - (If needed) reconstruction of global data by gathering local data
- Generating local data ($N=N_L$), or reading distributed local data
 - Generating or reading local data on each process
 - Parallel processing on each process
 - (If needed) reconstruction of global data by gathering local data
- In future, latter case is more important, but former case is also introduced in this class for understanding of operations of global/local data.

Examples by Collective Comm.

- Dot Products of Vectors
- Scatter/Gather
- Reading Distributed Files
- **MPI_Allgatherv**

MPI_GATHERV, MPI_SCATTERV

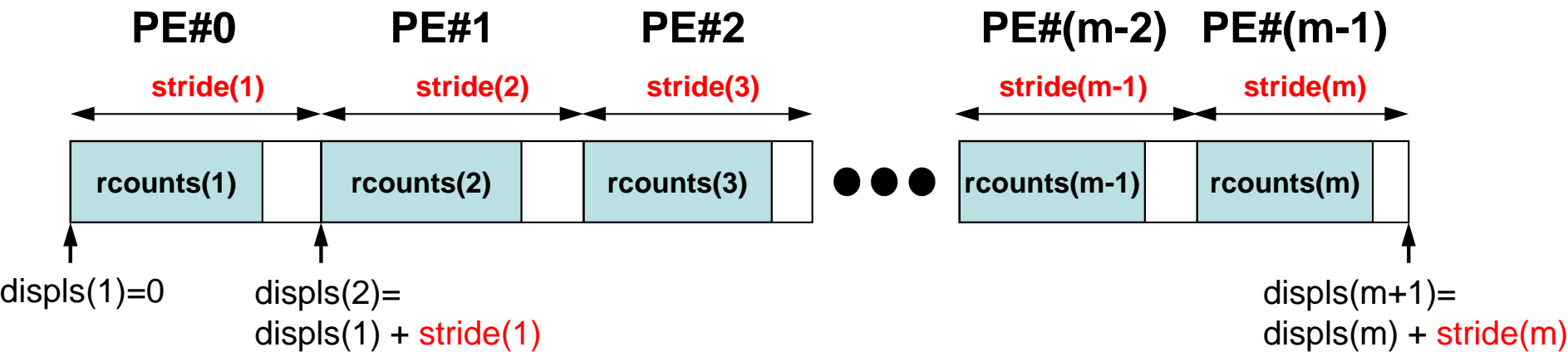
- MPI_Gather, MPI_Scatter
 - Length of message from/to each process is uniform
- MPI_XXXv extends functionality of MPI_XXX by allowing a varying count of data from each process:
 - MPI_Gatherv
 - MPI_Scatterv
 - MPI_Allgatherv
 - MPI_Alltoallv

MPI_ALLGATHERV

- Variable count version of MPI_Allgather
 - creates “global data” from “local data”
- call **MPI_ALLGATHERV (sendbuf, scount, sendtype, recvbuf, rcounts, displs, recvtype, comm, ierr)**
 - **sendbuf** choice I starting address of sending buffer
 - **scount** I I number of elements sent to each process
 - **sendtype** I I data type of elements of sending buffer
 - **recvbuf** choice O starting address of receiving buffer
 - **rcounts** I I integer array (of length *groupsize*) containing the number of elements that are to be received from each process
(array: size= PETOT)
 - **displs** I I integer array (of length *groupsize*). Entry *i* specifies the displacement (relative to *recvbuf*) at which to place the incoming data from process *i* (array: size= PETOT+1)
 - **recvtype** I I data type of elements of receiving buffer
 - **comm** I I communicator
 - **ierr** I O completion code

MPI_ALLGATHERV (cont.)

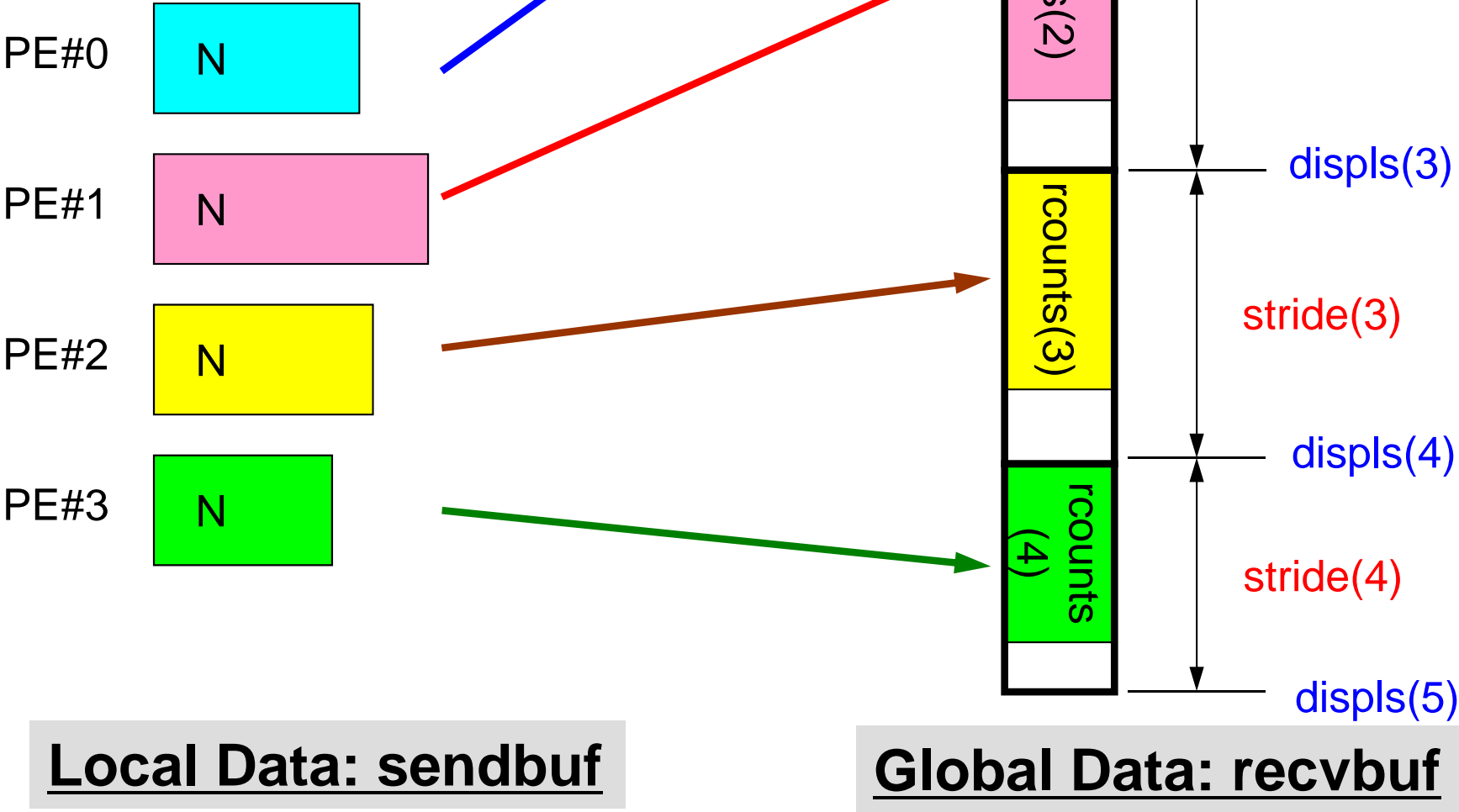
- call `MPI_ALLGATHERV (sendbuf, scount, sendtype, recvbuf, rcounts, displs, recvtype, comm, ierr)`
 - **rcounts** I I integer array (of length *groupsize*) containing the number of elements that are to be received from each process (array: size= PETOT)
 - **displs** I I integer array (of length *groupsize*). Entry *i* specifies the displacement (relative to `recvbuf`) at which to place the incoming data from process *i* (array: size= PETOT+1)
 - These two arrays are related to size of final “global data”, therefore each process requires information of these arrays (`rcounts`, `displs`)
 - Each process must have same values for all components of both vectors
 - Usually, **`stride(i)=rcounts(i)`**



$$\text{size(recvbuf)} = \text{displs(PETOT+1)} = \text{sum}(\text{stride})$$

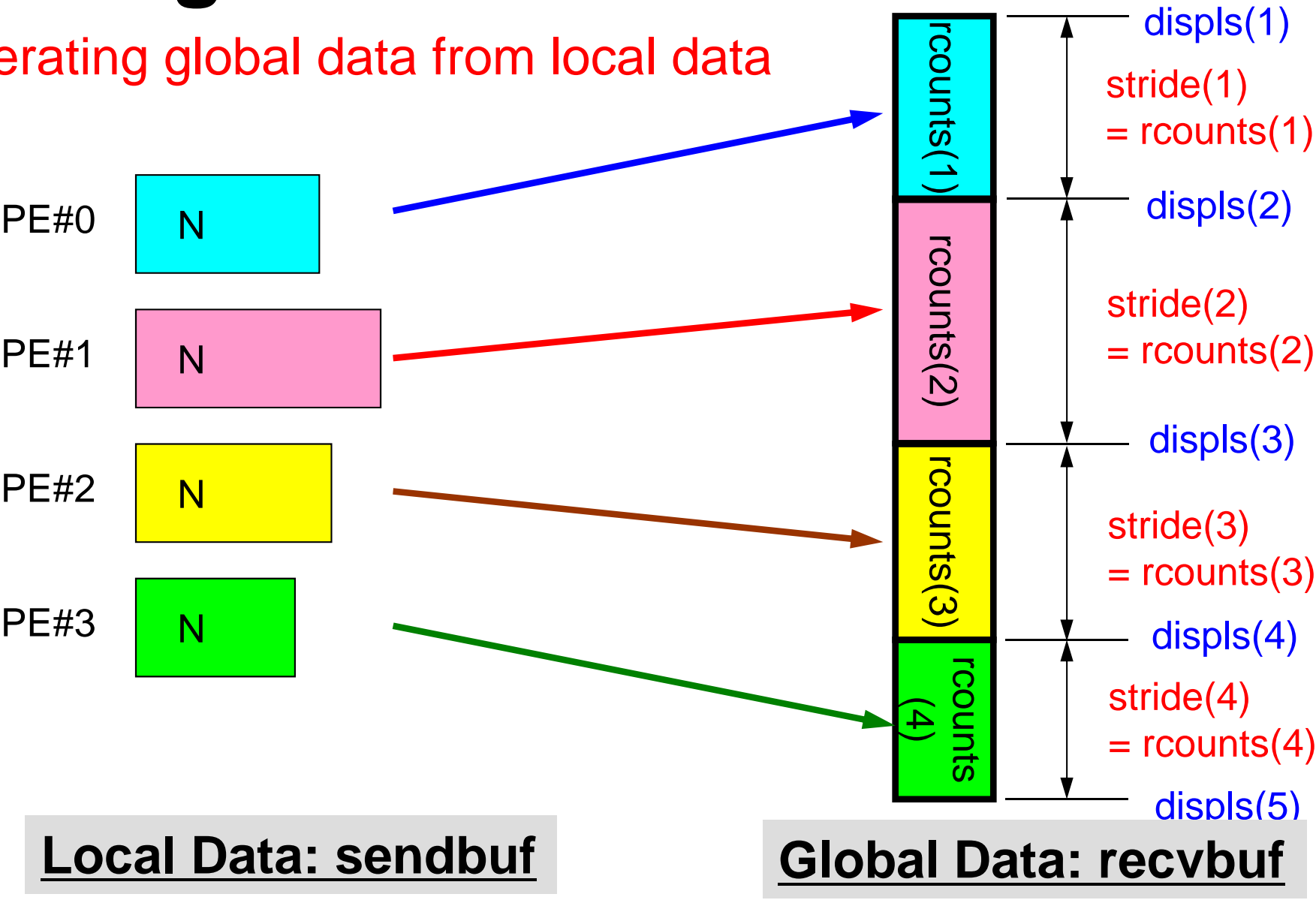
What MPI_Allgatherv is doing

Generating global data from local data



What MPI_Allgatherv is doing

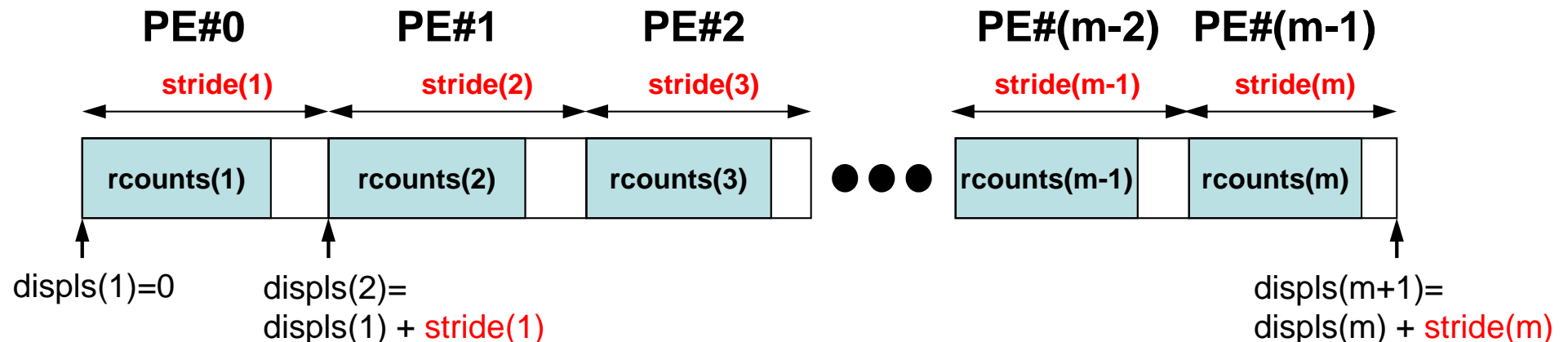
Generating global data from local data



MPI_Allgatherv in detail (1/2)

Fortran

- call `MPI_ALLGATHERV (sendbuf, scount, sendtype, recvbuf, rcounts, displs, recvtype, comm, ierr)`
- **rcounts**
 - Size of message from each PE: Size of Local Data (Length of Local Vector)
- **displs**
 - Address/index of each local data in the vector of global data
 - **displs (PETOT+1) = Size of Entire Global Data (Global Vector)**

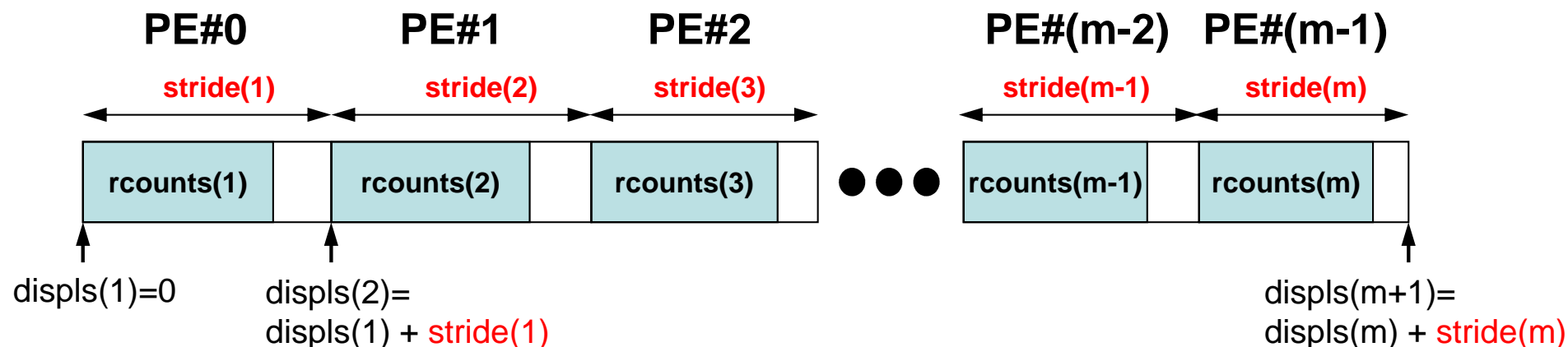


$$\text{size(recvbuf)} = \text{displs}(\text{PETOT}+1) = \text{sum}(\text{stride})$$

MPI_Allgatherv in detail (2/2)

Fortran

- Each process needs information of **rcounts** & **displs**
 - "**rcounts**" can be created by gathering local vector length "**N**" from each process.
 - On each process, "**displs**" can be generated from "**rcounts**" on each process.
 - $\text{stride}[i] = \text{rcounts}[i]$
 - Size of "**recvbuf**" is calculated by summation of "**rcounts**".



$$\text{size(recvbuf)} = \text{displs}(\text{PETOT}+1) = \text{sum}(\text{stride})$$

Preparation for MPI_Allgatherv

<\$O-S1>/agv.f

- Generating global vector from “a2.0”~”a2.3”.
- Length of the each vector is 8, 5, 7, and 3, respectively. Therefore, size of final global vector is 23 (= 8+5+7+3).

a2.0~a2.3

PE#0

8
101.0
103.0
105.0
106.0
109.0
111.0
121.0
151.0

PE#1

5
201.0
203.0
205.0
206.0
209.0

PE#2

7
301.0
303.0
305.0
306.0
311.0
321.0
351.0

PE#3

3
401.0
403.0
405.0

Preparation: MPI_Allgatherv (1/4)

<\$O-S1>/agv.f

```
implicit REAL*8 (A-H,O-Z)
include 'mpif.h'

integer :: PETOT, my_rank, SOLVER_COMM, ierr
real(kind=8), dimension(:), allocatable :: VEC
real(kind=8), dimension(:), allocatable :: VEC2
real(kind=8), dimension(:), allocatable :: VECg
integer(kind=4), dimension(:), allocatable :: rcounts
integer(kind=4), dimension(:), allocatable :: displs
character(len=80) :: filename

call MPI_INIT (ierr)
call MPI_COMM_SIZE (MPI_COMM_WORLD, PETOT, ierr )
call MPI_COMM_RANK (MPI_COMM_WORLD, my_rank, ierr )

if (my_rank.eq.0) filename= 'a2.0'
if (my_rank.eq.1) filename= 'a2.1'
if (my_rank.eq.2) filename= 'a2.2'
if (my_rank.eq.3) filename= 'a2.3'

open (21, file= filename, status= 'unknown')
  read (21,*) N
  allocate (VEC(N))
  do i= 1, N
    read (21,*) VEC(i)
  enddo
```

N (NL) is different at
each process

Preparation: MPI_Allgatherv (2/4) Fortran

<\$O-S1>/agv.f

```
allocate (rcounts(PETOT), displs(PETOT+1))
rcounts= 0
write (*, '(a,10i8)') "before", my_rank, N, rcounts

call MPI_allGATHER ( N      , 1, MPI_INTEGER,           &
&                    rcounts, 1, MPI_INTEGER,           &
&                    MPI_COMM_WORLD, ierr)

write (*, '(a,10i8)') "after ", my_rank, N, rcounts    Rcounts on each PE
displs(1)= 0
```

PE#0 N=8

PE#1 N=5

PE#2 N=7

PE#3 N=3



MPI_Allgather

rcounts(1:4)= {8, 5, 7, 3}

rcounts(1:4)= {8, 5, 7, 3}

rcounts(1:4)= {8, 5, 7, 3}

rcounts(1:4)= {8, 5, 7, 3}

Preparation: MPI_Allgatherv (2/4)

Fortran

<\$O-S1>/agv.f

```
allocate (rcounts(PETOT), displs(PETOT+1))
rcounts= 0
write (*, '(a,10i8)') "before", my_rank, N, rcounts

call MPI_allGATHER ( N      , 1, MPI_INTEGER,          &
&                    rcounts, 1, MPI_INTEGER,          &
&                    MPI_COMM_WORLD, ierr)

write (*, '(a,10i8)') "after ", my_rank, N, rcounts
displs(1)= 0

do ip= 1, PETOT
    displs(ip+1)= displs(ip) + rcounts(ip)
enddo

write (*, '(a,10i8)') "displs", my_rank, displs

call MPI_FINALIZE (ierr)

stop
end
```

Rcounts on each PE

Displs on each PE

Preparation: MPI_Allgatherv (3/4)

```
>$ cd /lustre/gt14/t14XXX/pFEM/mpi/S1
>$ mpiifort -O3 agv.f
```

```
(modify go4.sh for 4 processes)
>$ qsub go4.sh
```

before	0	8	0	0	0	0
after	0	8	8	5	7	3
displs	0	0	8	13	20	23
FORTRAN STOP						

before	1	5	0	0	0	0
after	1	5	8	5	7	3
displs	1	0	8	13	20	23
FORTRAN STOP						

before	3	3	0	0	0	0
after	3	3	8	5	7	3
displs	3	0	8	13	20	23
FORTRAN STOP						

before	2	7	0	0	0	0
after	2	7	8	5	7	3
displs	2	0	8	13	20	23
FORTRAN STOP						

```
write (*, '(a,10i8)') "before", my_rank, N, rcounts
write (*, '(a,10i8)') "after ", my_rank, N, rcounts
write (*, '(a,10i8)') "displs", my_rank, displs
```

Preparation: MPI_Allgatherv (4/4)

- Only "recvbuf" is not defined yet.
- Size of "recvbuf" = "displs (PETOT+1) "

```
call MPI_allGATHERv  
  ( VEC , N, MPI_DOUBLE_PRECISION,  
    recvbuf, rcounts, displs, MPI_DOUBLE_PRECISION,  
    MPI_COMM_WORLD, ierr)
```

Report S1 (1/2)

- Deadline: 17:00 October 28th (Sun), 2018.
 - Send files via e-mail at **`nakajima(at)cc.u-tokyo.ac.jp`**
- Problem S1-1
 - Read local files `<$O-S1>/a1.0~a1.3`, `<$O-S1>/a2.0~a2.3`.
 - Develop codes which calculate norm $||x||$ of global vector for each case.
 - `<$O-S1>file.c`, `<$O-S1>file2.c`
- Problem S1-2
 - Read local files `<$O-S1>/a2.0~a2.3`.
 - Develop a code which constructs “global vector” using `MPI_Allgatherv`.

Report S1 (2/2)

- Problem S1-3

- Develop parallel program which calculates the following numerical integration using “trapezoidal rule” by MPI_Reduce, MPI_Bcast etc.
- Measure computation time, and parallel performance

$$\int_0^1 \frac{4}{1+x^2} dx$$

- Report

- Cover Page: Name, ID, and Problem ID (S1) must be written.
- Less than two pages including figures and tables (A4) for each of three sub-problems
 - Strategy, Structure of the Program, Remarks
- Source list of the program (if you have bugs)
- Output list (as small as possible)

Options for Optimization

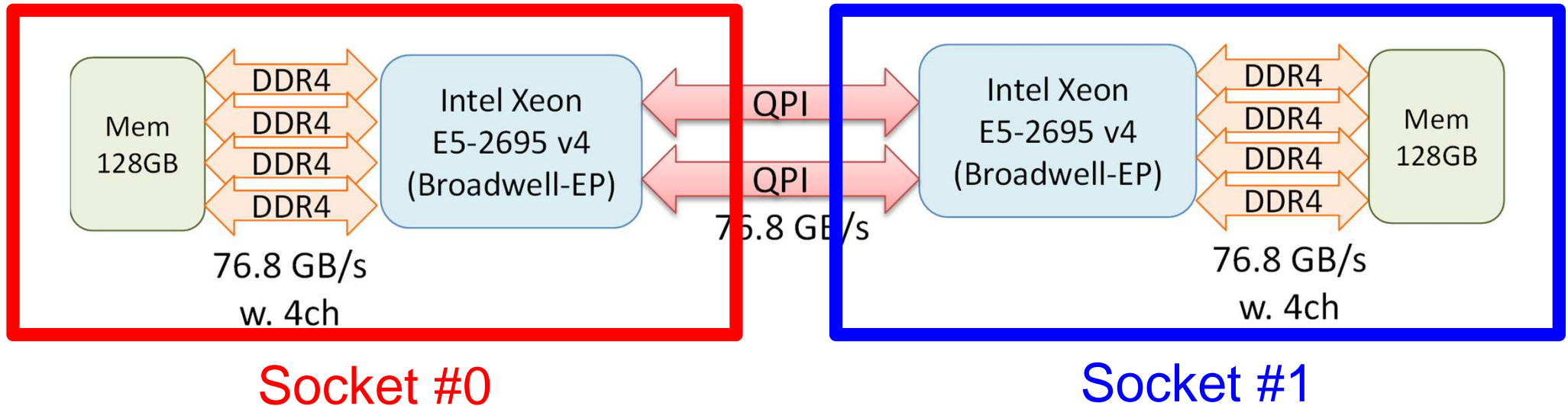
```
$ mpiifort -O3 -xCORE-AVX2 -align array32byte test.f  
$ mpicc -O3 -xCORE-AVX2 -align test.c
```

go.sh

<code>#!/bin/sh</code>	
<code>#PBS -q u-lecture4</code>	Name of "QUEUE"
<code>#PBS -N test</code>	Job Name
<code>#PBS -l select=1:mpiprocs=16</code>	node#, proc#/node
<code>#PBS -Wgroup_list=gt14</code>	Group Name (Wallet)
<code>#PBS -l walltime=00:05:00</code>	Computation Time
<code>#PBS -e err</code>	Standard Error
<code>#PBS -o test.lst</code>	Standard Outpt
 <code>cd \$PBS_O_WORKDIR</code>	 go to current dir
<code>. /etc/profile.d/modules.sh</code>	(ESSENTIAL)
 <code>export I_MPI_PIN_DOMAIN=socket</code>	 Execution on each socket
<code>export I_MPI_PERHOST=16</code>	=mpiprocs, stable
<code>mpirun ./impimap.sh ./a.out</code>	Exec's

<code>#PBS -l select=1:mpiprocs=4</code>	1-node, 4-proc's
<code>#PBS -l select=1:mpiprocs=16</code>	1-node, 16-proc's
<code>#PBS -l select=1:mpiprocs=36</code>	1-node, 36-proc's
<code>#PBS -l select=2:mpiprocs=32</code>	2-nodes, 32x2=64-proc's
<code>#PBS -l select=8:mpiprocs=32</code>	8-nodes, 32x8=256-proc's
<code>#PBS -l select=8:mpiprocs=36</code>	8-nodes, 36x8=288-proc's

`export I_MPI_PIN_DOMAIN=socket`



- Each Node of Reedbush-U
 - 2 Sockets (CPU's) of Intel Broadwell-EP
 - Each socket has 18 cores
- Each core of a socket can access to the memory on the other socket : NUMA (Non-Uniform Memory Access)
 - `I_MPI_PIN_DOMAIN=socket`, `impimap.sh`: local memory to be used

go.sh

16 cores may be randomly selected from 36 cores

```
#!/bin/sh
```

```
#PBS -q u-lecture4
```

```
#PBS -N test
```

```
#PBS -l select=1:mpiprocs=16
```

```
#PBS -Wgroup_list=gt14
```

```
#PBS -l walltime=00:05:00
```

```
#PBS -e err
```

```
#PBS -o test.lst
```

```
cd $PBS_O_WORKDIR
```

```
. /etc/profile.d/modules.sh
```

```
export I_MPI_PIN_DOMAIN=socket
```

```
export I_MPI_PERHOST=16
```

```
mpirun ./impimap.sh ./a.out
```

Name of "QUEUE"

Job Name

node#, proc#/node

Group Name (Wallet)

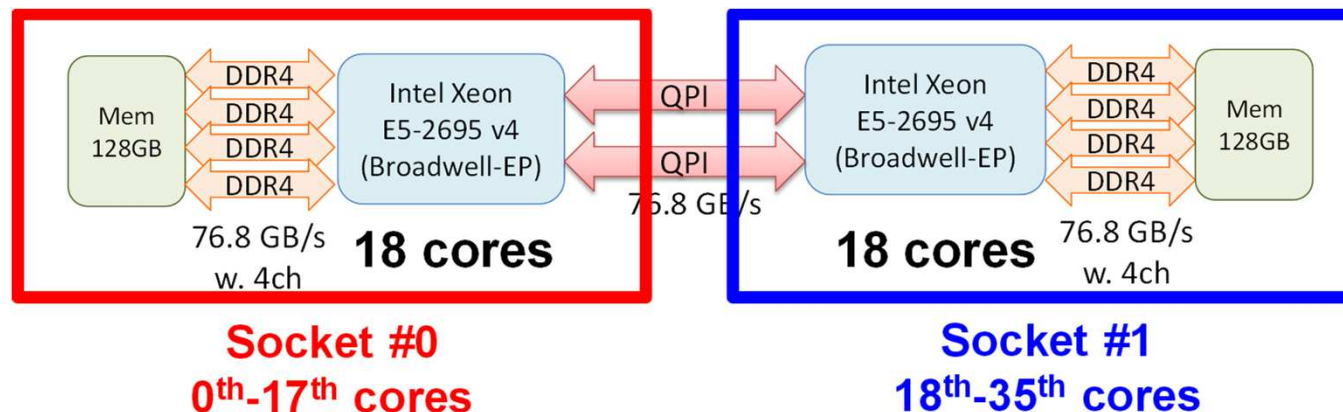
Computation Time

Standard Error

Standard Outpt

go to current dir
(ESSENTIAL)

Execution on each socket
=mpiprocs, stable
Exec's



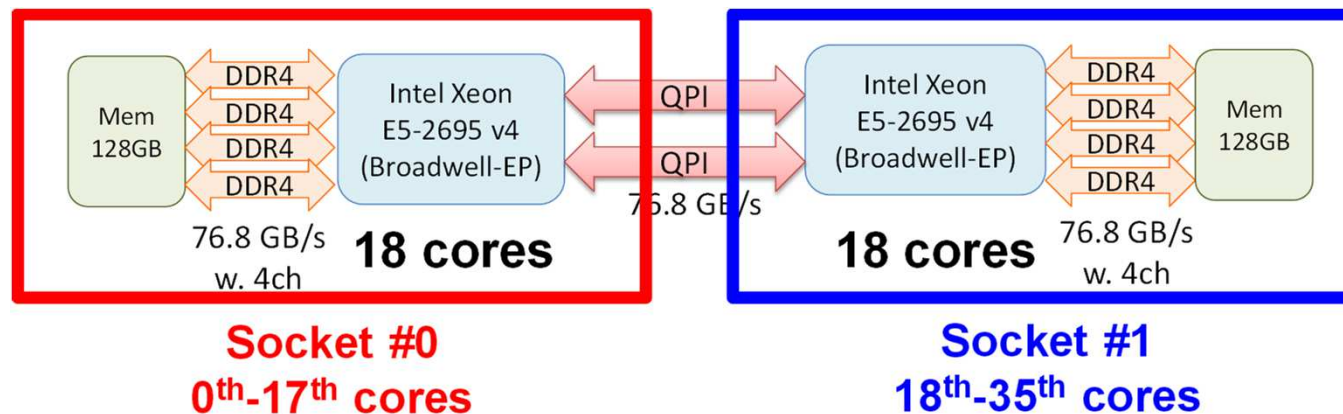
a16.sh: Use 16 cores (0-15th)

```
#!/bin/sh

#PBS -q u-lecture4
#PBS -N test
#PBS -l select=1:mpiprocs=16      MPI Process # (1-36)
#PBS -Wgroup_list=gt14
#PBS -l walltime=00:05:00
#PBS -e err
#PBS -o t16.lst

cd $PBS_O_WORKDIR
. /etc/profile.d/modules.sh

export I_MPI_PIN_PROCESSOR_LIST=0-15    use 0-15th core
mpirun ./impimap.sh ./a.out
```



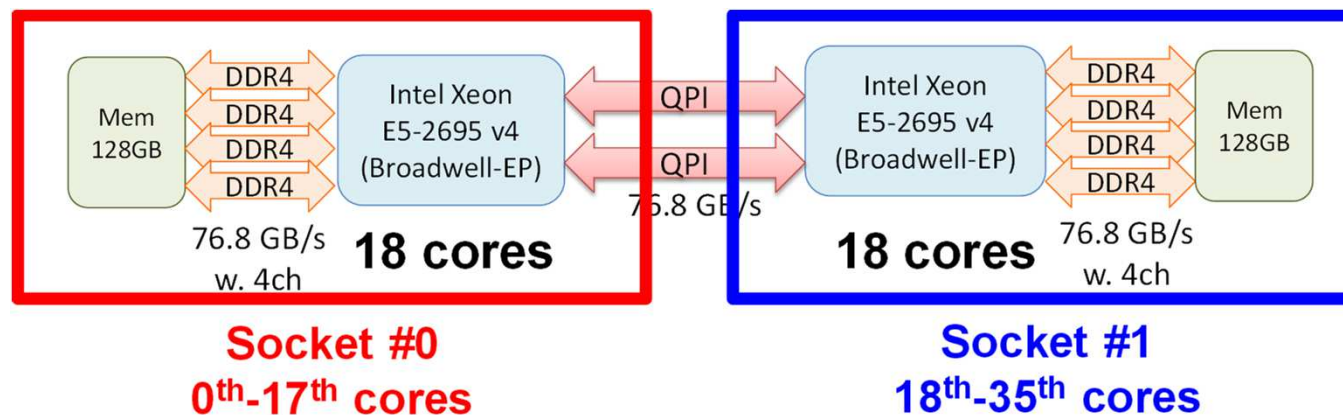
a01.sh: Use 1 core (0th)

```
#!/bin/sh

#PBS -q u-lecture4
#PBS -N test
#PBS -l select=1:mpiprocs=1          MPI Process # (1-36)
#PBS -Wgroup_list=gt14
#PBS -l walltime=00:05:00
#PBS -e err
#PBS -o t01.lst

cd $PBS_O_WORKDIR
. /etc/profile.d/modules.sh

export I_MPI_PIN_PROCESSOR_LIST=0    use 0th core
mpirun ./impimap.sh ./a.out
```



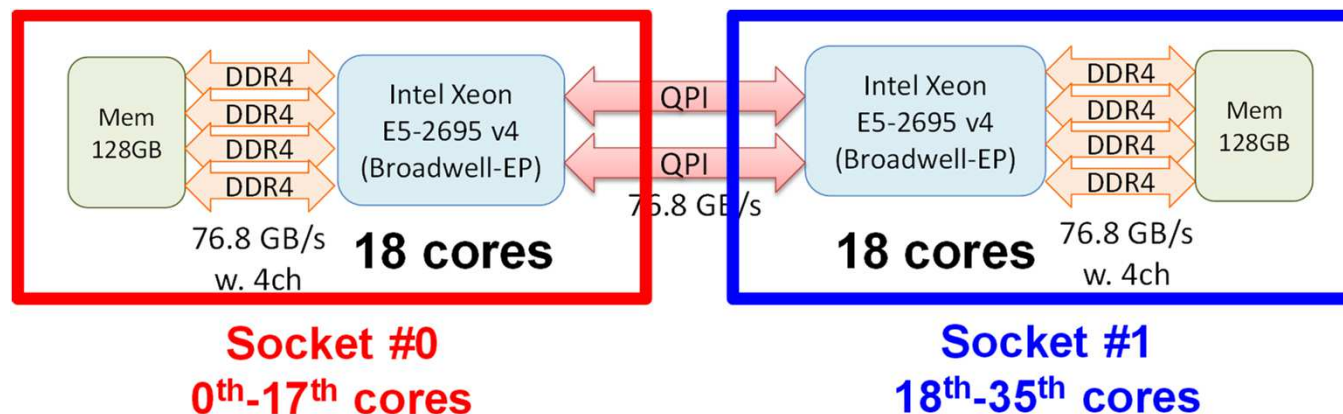
a32.sh: Use 32 cores (16 ea)

```
#!/bin/sh

#PBS -q u-lecture4
#PBS -N test
#PBS -l select=1:mpiprocs=32      MPI Process # (1-36)
#PBS -Wgroup_list=gt14
#PBS -l walltime=00:05:00
#PBS -e err
#PBS -o t32.lst

cd $PBS_O_WORKDIR
. /etc/profile.d/modules.sh

export I_MPI_PIN_PROCESSOR_LIST=0-15,18-33
mpirun ./impimap.sh ./a.out
```



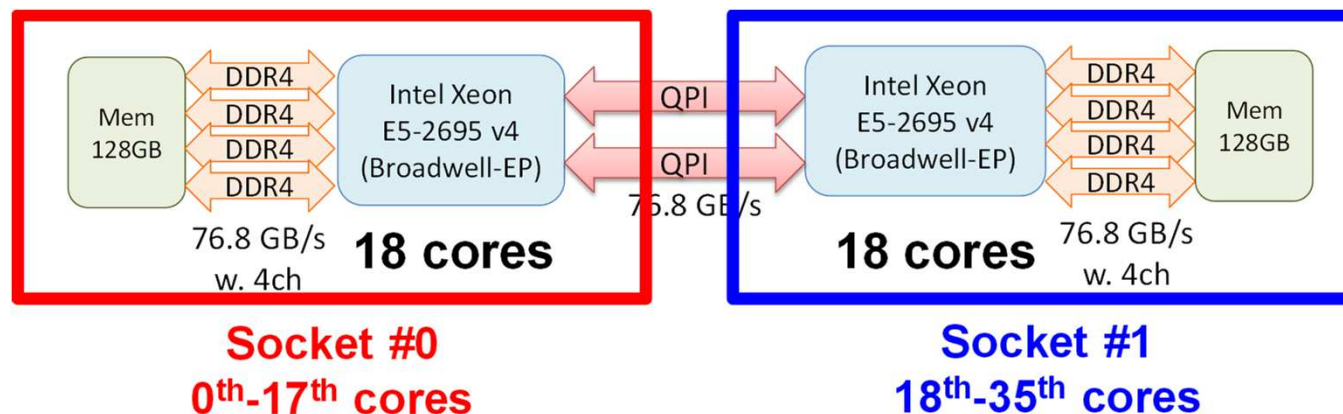
s36.sh: Use 36 cores (ALL)

```
#!/bin/sh

#PBS -q u-lecture4
#PBS -N test
#PBS -l select=1:mpiprocs=36      MPI Process # (1-36)
#PBS -Wgroup_list=gt14
#PBS -l walltime=00:05:00
#PBS -e err
#PBS -o t36.lst

cd $PBS_O_WORKDIR
. /etc/profile.d/modules.sh

export I_MPI_PIN_PROCESSOR_LIST=0-35
mpirun ./impimap.sh ./a.out
```



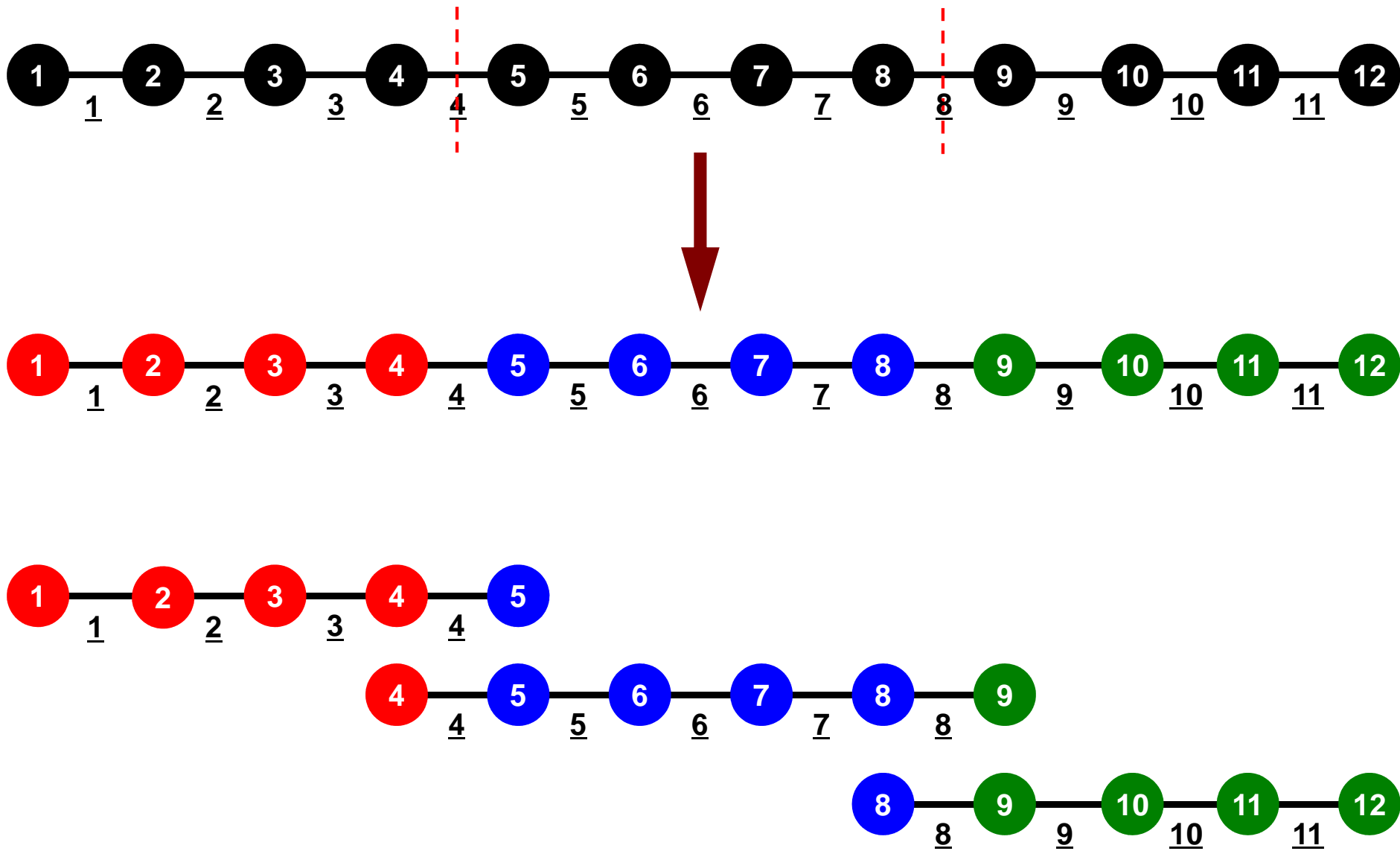
- What is MPI ?
- Your First MPI Program: Hello World
- Collective Communication
- **Point-to-Point Communication**

Point-to-Point Communicatio

1対1通信

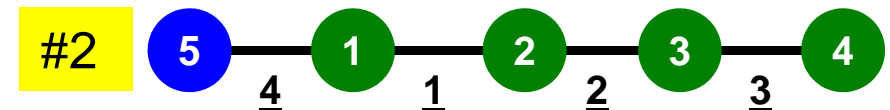
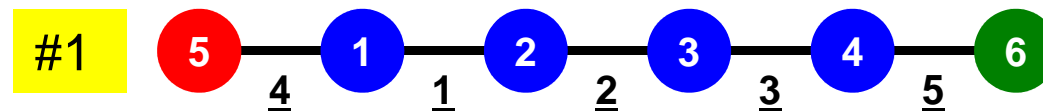
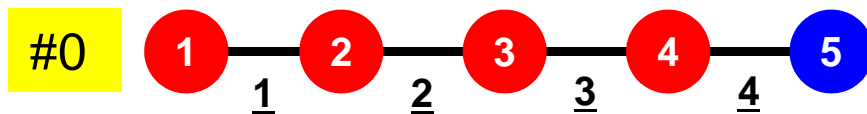
- What is PtoP Communication ?
- 2D Problem, Generalized Communication Table
- Report S2

1D FEM: 12 nodes/11 elem's/3 domains



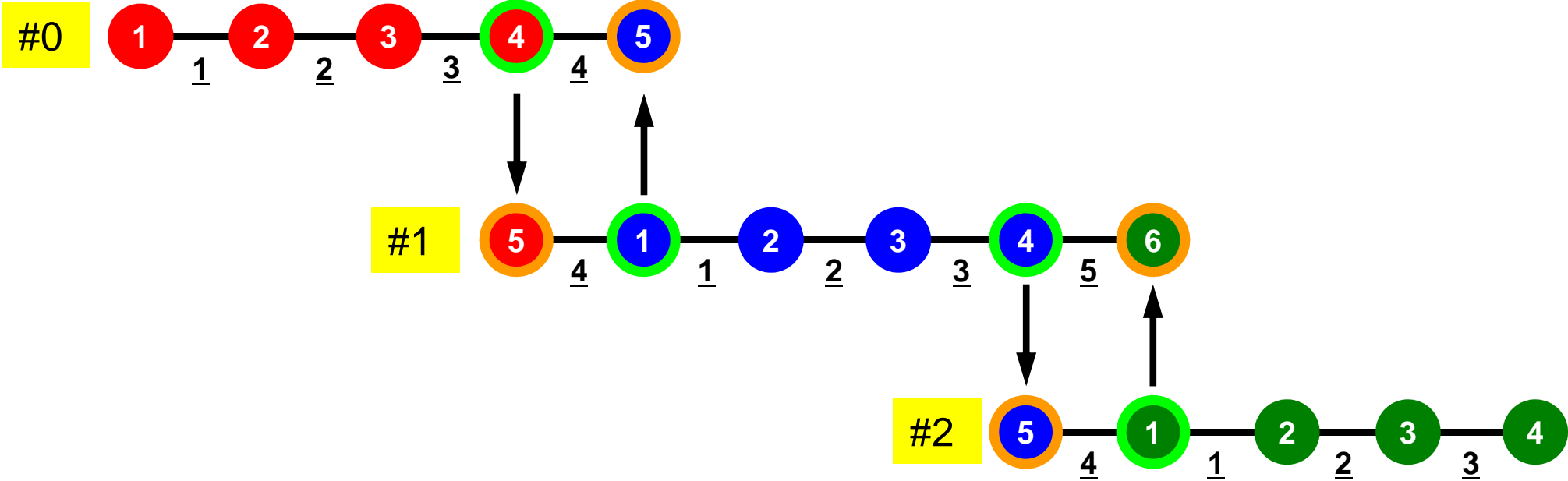
1D FEM: 12 nodes/11 elem's/3 domains

Local ID: Starting from 1 for node and elem at each domain



1D FEM: 12 nodes/11 elem's/3 domains

Internal/External Nodes



Preconditioned Conjugate Gradient Method (CG)

```

Compute  $\mathbf{r}^{(0)} = \mathbf{b} - [\mathbf{A}]\mathbf{x}^{(0)}$ 
for i = 1, 2, ...
    solve  $[\mathbf{M}]\mathbf{z}^{(i-1)} = \mathbf{r}^{(i-1)}$ 
     $\rho_{i-1} = \mathbf{r}^{(i-1)} \cdot \mathbf{z}^{(i-1)}$ 
    if i = 1
         $\mathbf{p}^{(1)} = \mathbf{z}^{(0)}$ 
    else
         $\beta_{i-1} = \rho_{i-1} / \rho_{i-2}$ 
         $\mathbf{p}^{(i)} = \mathbf{z}^{(i-1)} + \beta_{i-1} \mathbf{p}^{(i-1)}$ 
    endif
     $\mathbf{q}^{(i)} = [\mathbf{A}]\mathbf{p}^{(i)}$ 
     $\alpha_i = \rho_{i-1} / (\mathbf{p}^{(i)} \cdot \mathbf{q}^{(i)})$ 
     $\mathbf{x}^{(i)} = \mathbf{x}^{(i-1)} + \alpha_i \mathbf{p}^{(i)}$ 
     $\mathbf{r}^{(i)} = \mathbf{r}^{(i-1)} - \alpha_i \mathbf{q}^{(i)}$ 
    check convergence  $|\mathbf{r}|$ 
end

```

Preconditioner:

Diagonal Scaling

Point-Jacobi Preconditioning

$$[\mathbf{M}] = \begin{bmatrix} D_1 & 0 & \dots & 0 & 0 \\ 0 & D_2 & & 0 & 0 \\ \dots & & \dots & & \dots \\ 0 & 0 & & D_{N-1} & 0 \\ 0 & 0 & \dots & 0 & D_N \end{bmatrix}$$

Preconditioning, DAXPY

Local Operations by Only Internal Points: Parallel Processing is possible

```
!C
!C-- {z}= [Minv]{r}

do i= 1, N
  W(i, Z)= W(i, DD) * W(i, R)
enddo
```

```
!C
!C-- {x}= {x} + ALPHA*{p}      DAXPY: double a{x} plus {y}
!C  {r}= {r} - ALPHA*{q}

do i= 1, N
  PHI(i)= PHI(i) + ALPHA * W(i, P)
  W(i, R)= W(i, R) - ALPHA * W(i, Q)
enddo
```

1
2
3
4
5
6
7
8
9
10
11
12

Dot Products

Global Summation needed: Communication ?

```
!C
!C-- ALPHA= RHO / {p} {q}

C1= 0. d0
do i= 1, N
  C1= C1 + W(i, P)*W(i, Q)
enddo
ALPHA= RHO / C1
```

1
2
3
4
5
6
7
8
9
10
11
12

Matrix-Vector Products

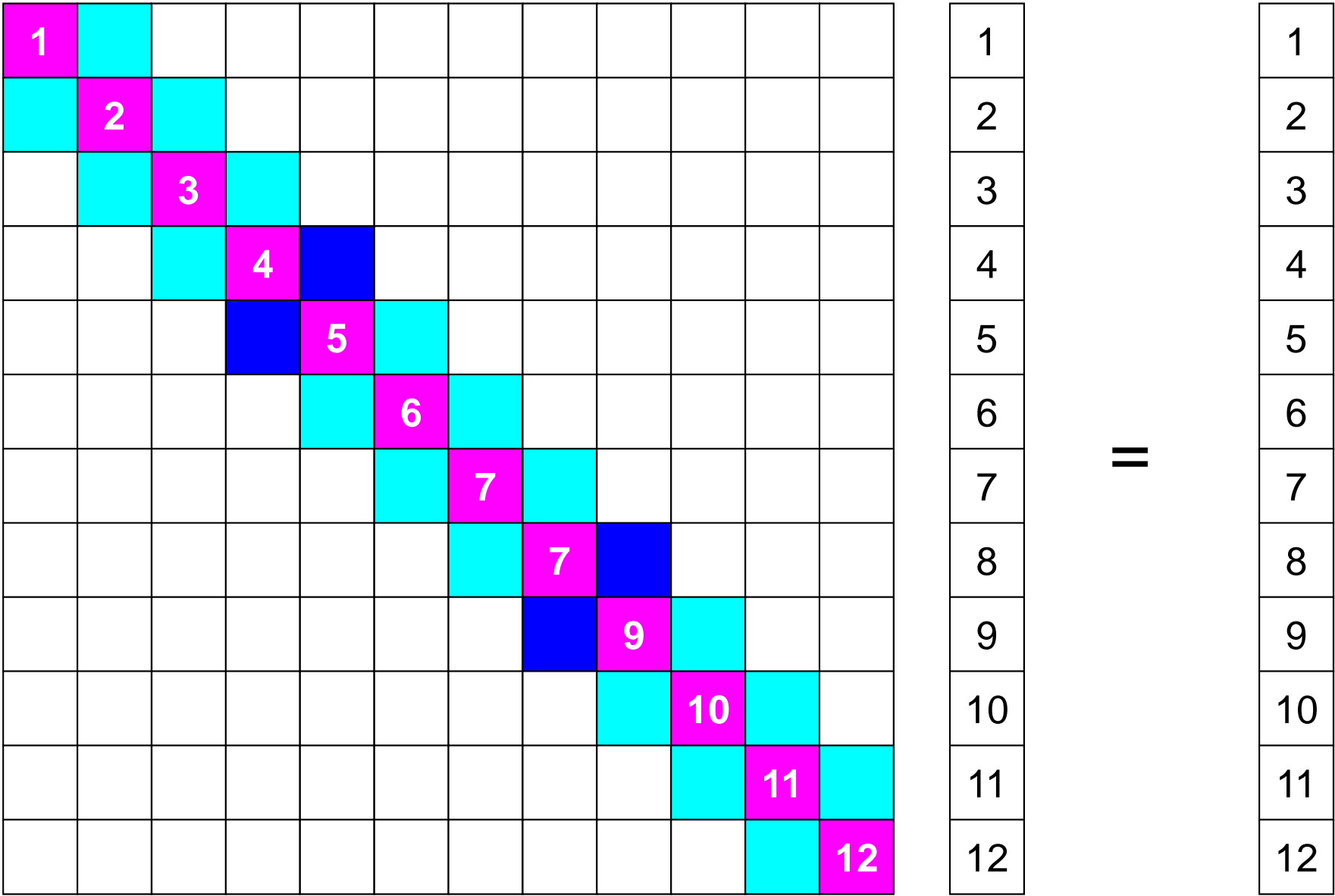
Values at External Points: P-to-P Communication

```
!C
!C-- {q} = [A] {p}

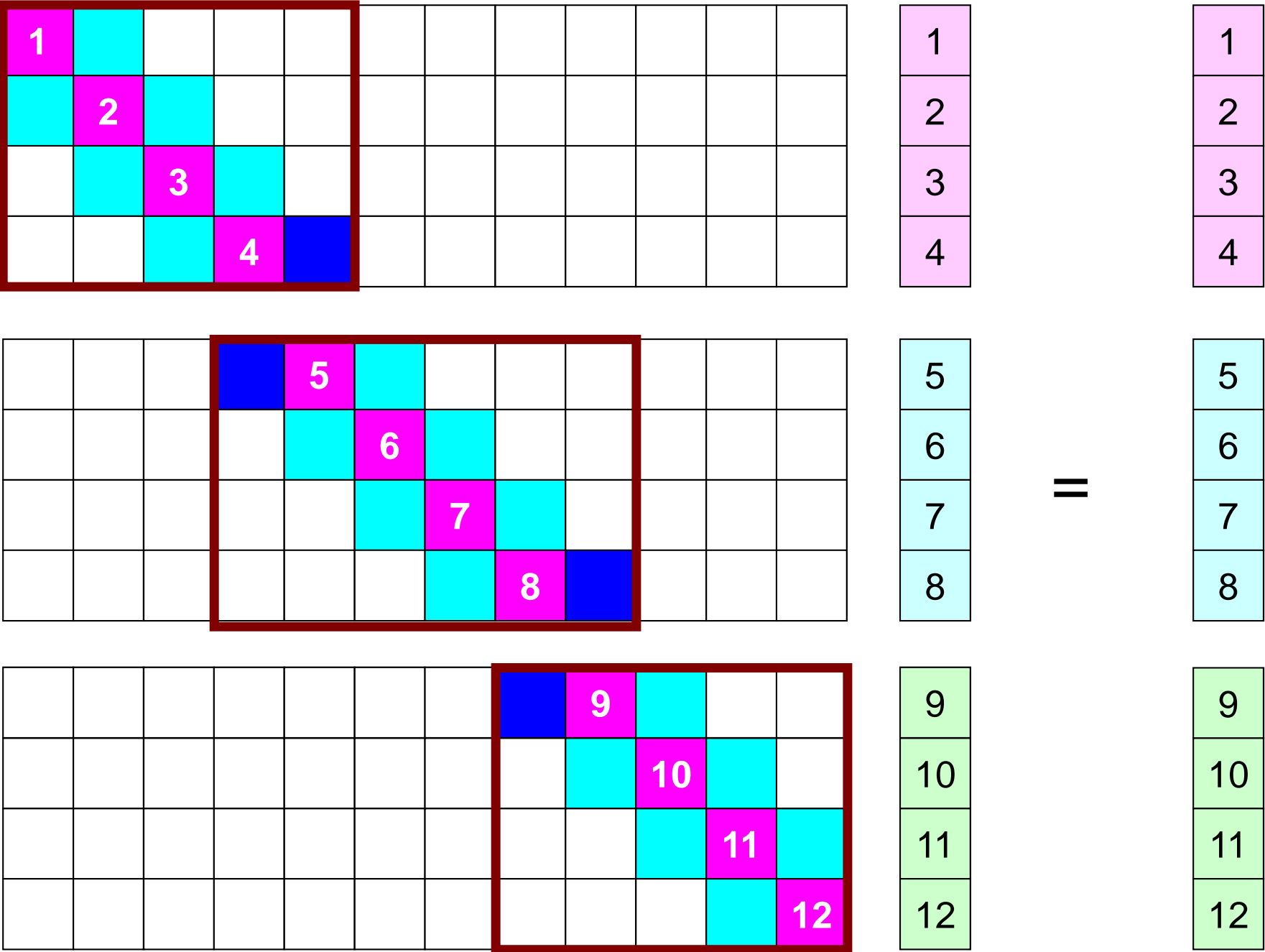
do i= 1, N
  W(i, Q) = DIAG(i)*W(i, P)
  do j= INDEX(i-1)+1, INDEX(i)
    W(i, Q) = W(i, Q) + AMAT(j)*W(ITEM(j), P)
  enddo
enddo
```



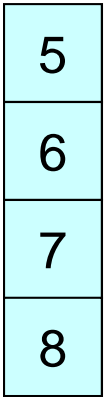
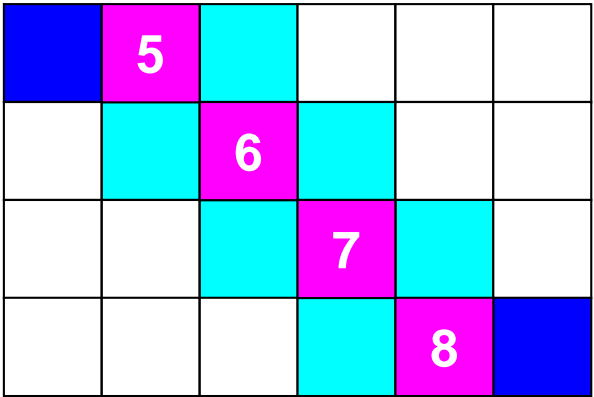
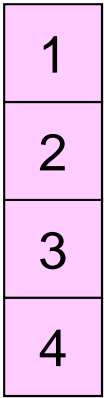
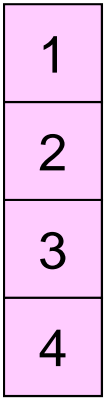
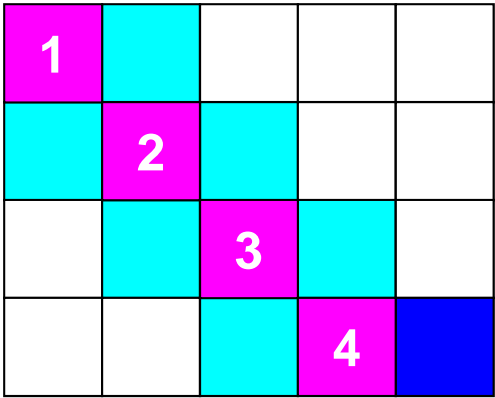
Mat-Vec Products: Local Op. Possible



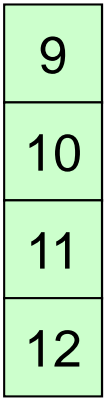
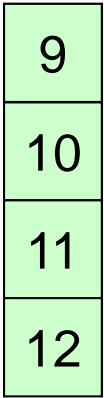
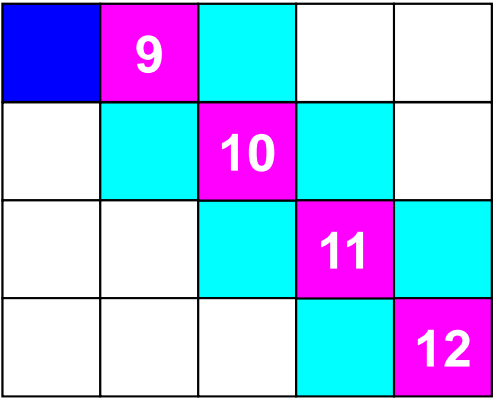
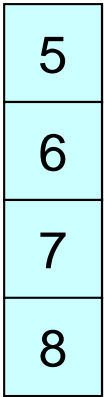
Mat-Vec Products: Local Op. Possible



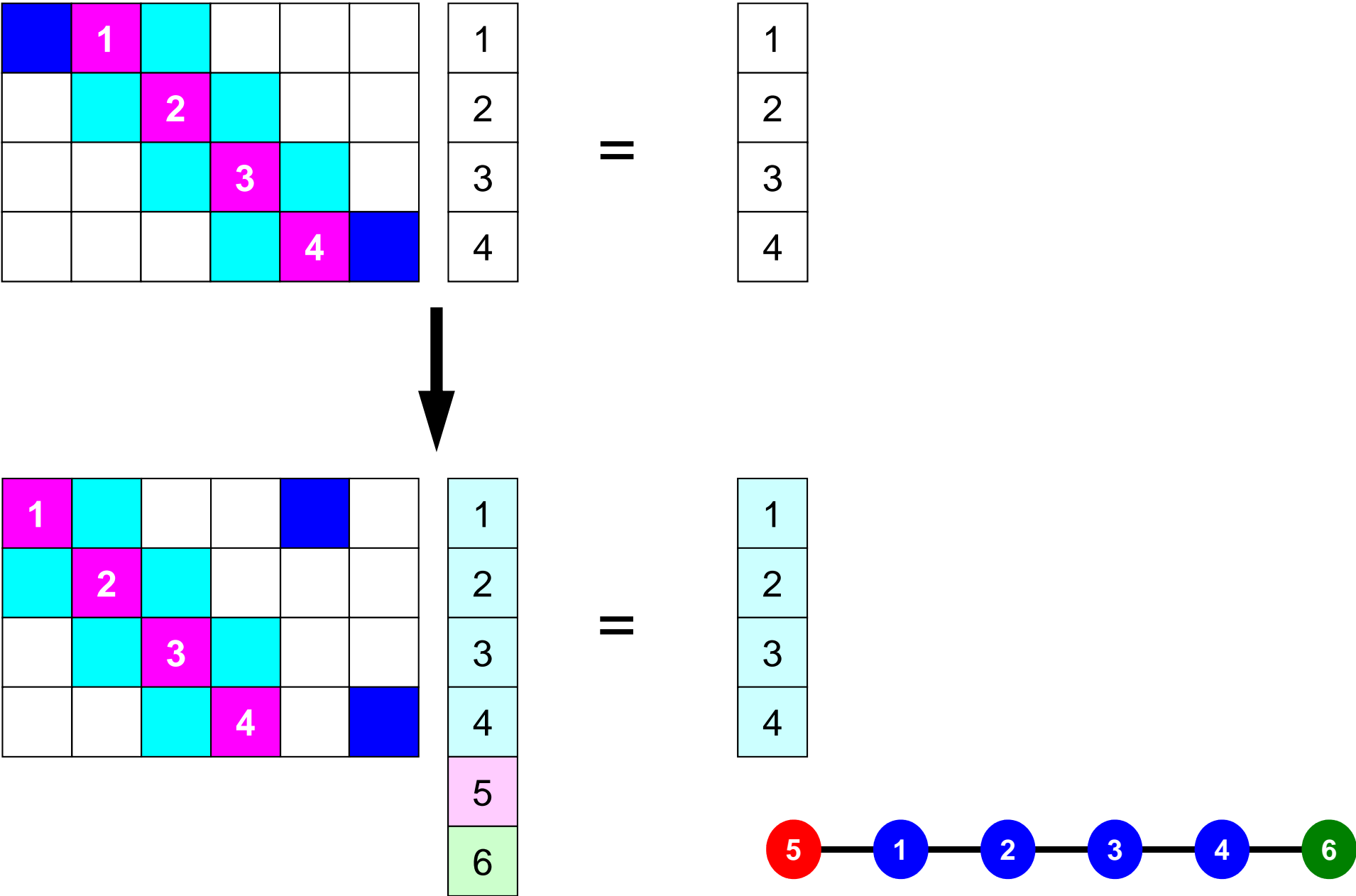
Mat-Vec Products: Local Op. Possible



=

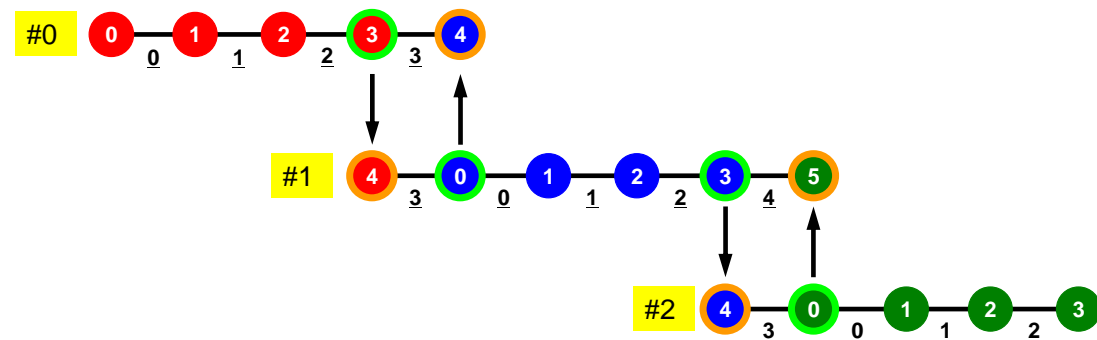


Mat-Vec Products: Local Op. #1



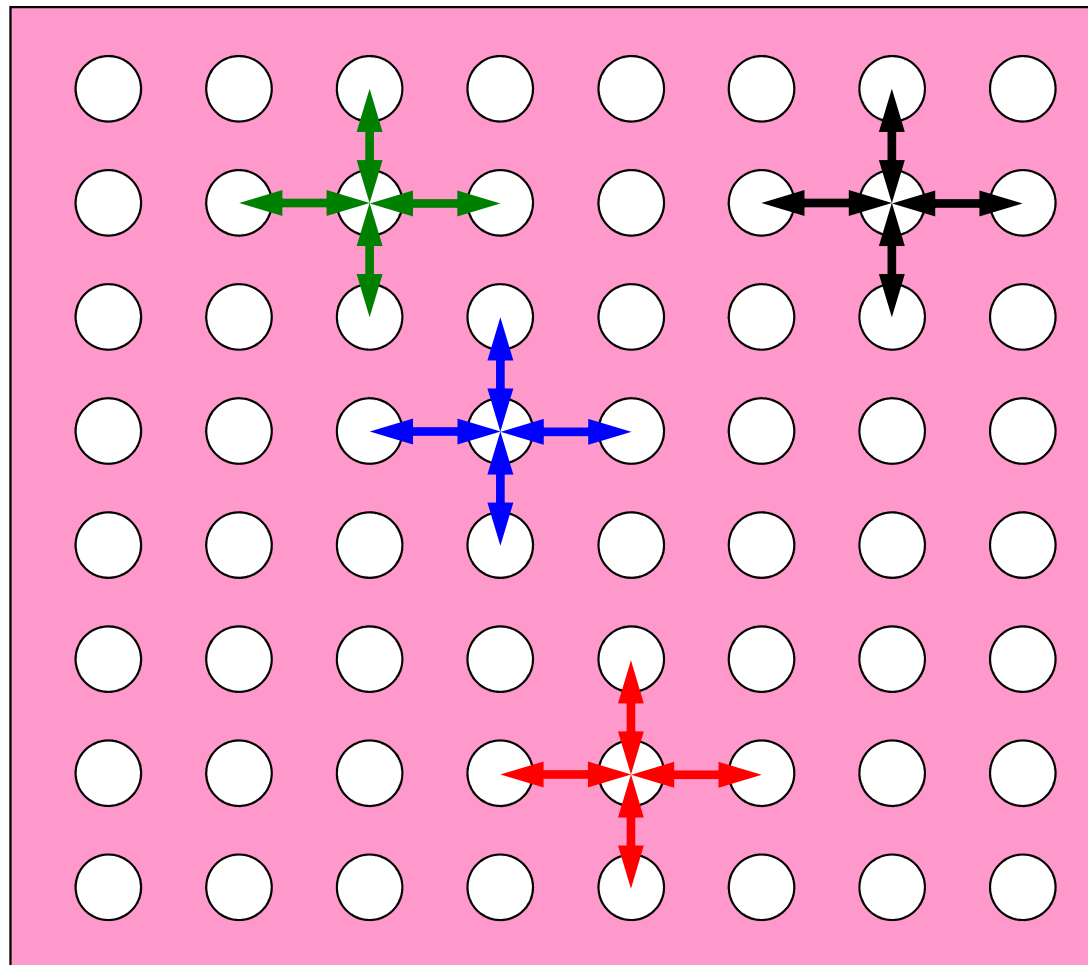
What is Point-to-Point Comm. ?

- Collective Communication
 - MPI_Reduce, MPI_Scatter/Gather etc.
 - Communications with all processes in the communicator
 - Application Area
 - BEM, Spectral Method, MD: global interactions are considered
 - Dot products, MAX/MIN: Global Summation & Comparison
- Peer-toPeer/Point-to-Point
 - MPI_Send, MPI_Recv
 - Communication with limited processes
 - Neighbors
 - Application Area
 - FEM, FDM: Localized Method



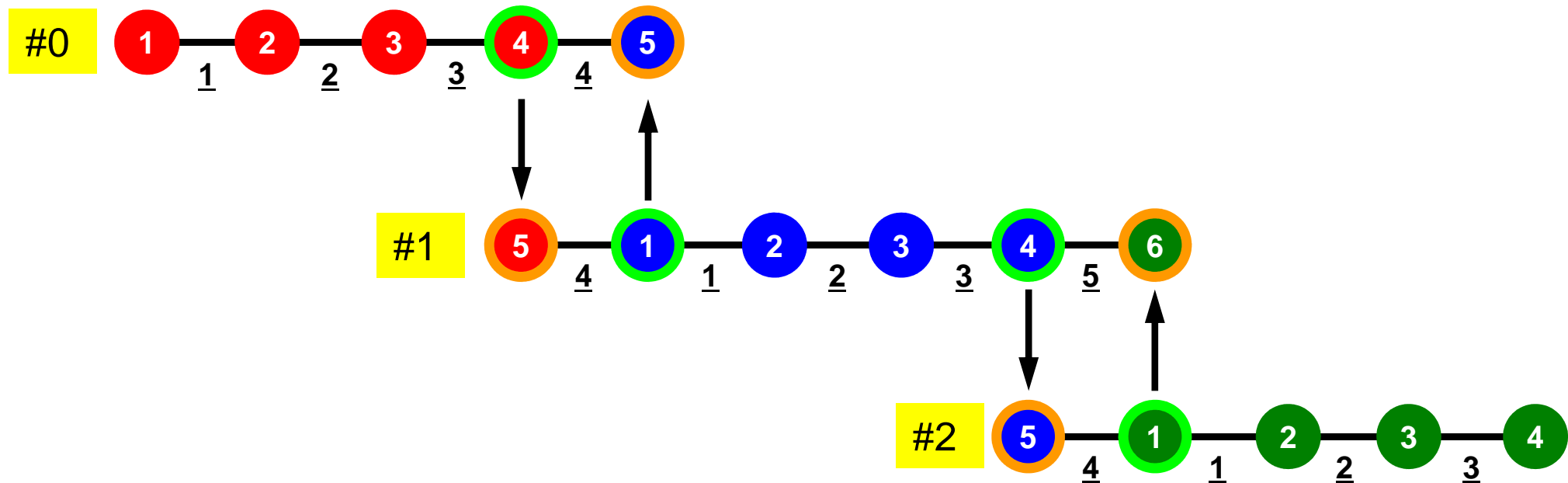
Collective/PtoP Communications

Interactions with only Neighboring Processes/Element
Finite Difference Method (FDM), Finite Element
Method (FEM)



When do we need PtoP comm.: 1D-FEM

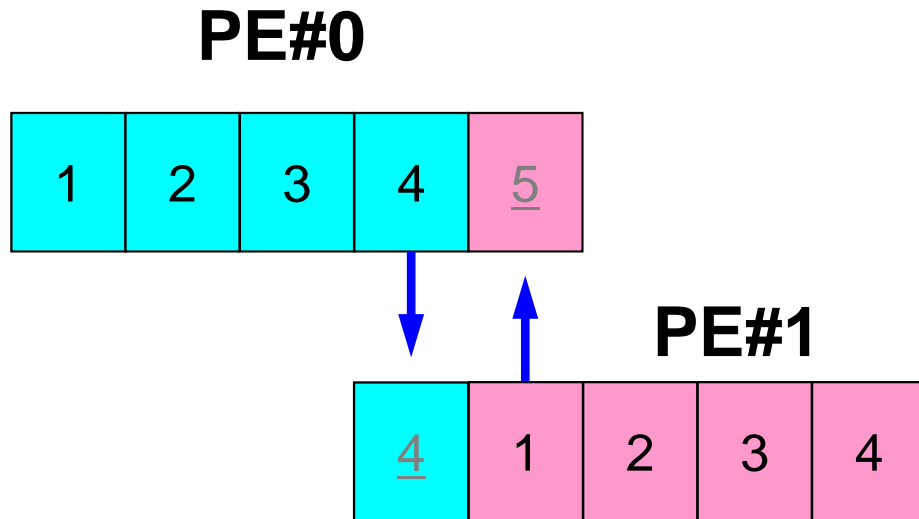
Info in neighboring domains is required for FEM operations
Matrix assembling, Iterative Method



Method for PtoP Comm.

- **MPI_Send, MPI_Recv**
- These are “blocking” functions. “Dead lock” occurs for these “blocking” functions.
- A “blocking” MPI call means that the program execution will be suspended until the message buffer is safe to use.
- The MPI standards specify that a blocking SEND or RECV does not return until the send buffer is safe to reuse (for MPI_Send), or the receive buffer is ready to use (for MPI_Recv).
 - Blocking comm. confirms “secure” communication, but it is very inconvenient.
- Please just remember that “there are such functions”.

MPI_Send/MPI_Recv

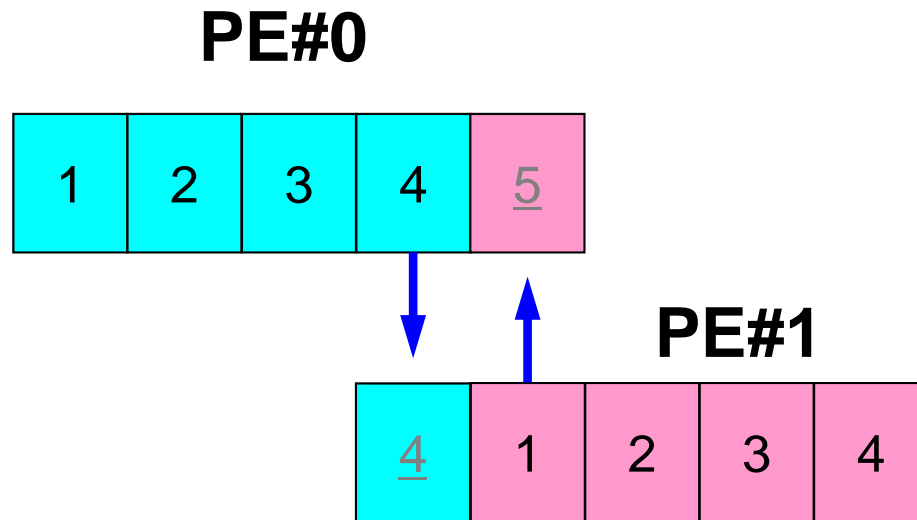


```
if (my_rank.eq.0) NEIB_ID=1
if (my_rank.eq.1) NEIB_ID=0

...
call MPI_SEND (NEIB_ID, arg's)
call MPI_RECV (NEIB_ID, arg's)
...
```

- This seems reasonable, but it stops at MPI_Send/MPI_Recv.
 - Sometimes it works (according to implementation).

MPI_Send/MPI_Recv (cont.)



```
if (my_rank.eq.0) NEIB_ID=1
if (my_rank.eq.1) NEIB_ID=0

...
if (my_rank.eq.0) then
  call MPI_SEND (NEIB_ID, arg's)
  call MPI_RECV (NEIB_ID, arg's)
endif

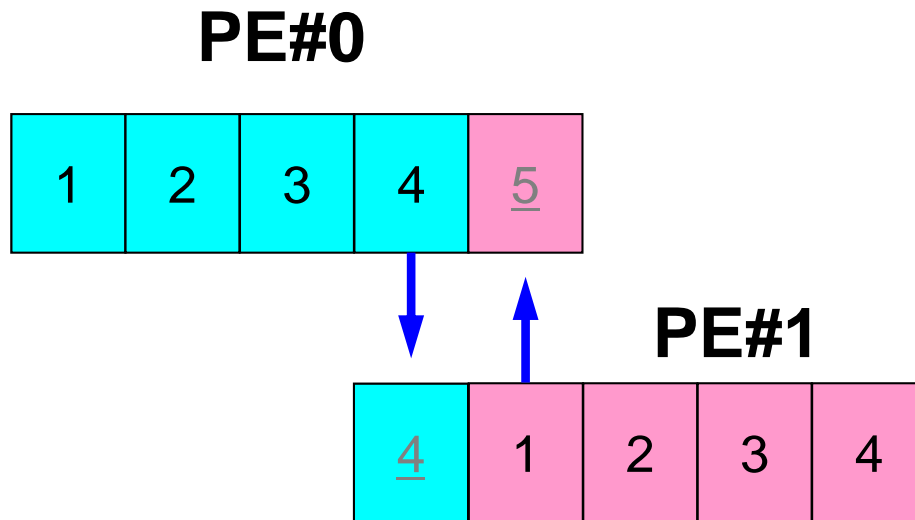
if (my_rank.eq.1) then
  call MPI_RECV (NEIB_ID, arg's)
  call MPI_SEND (NEIB_ID, arg's)
endif

...
```

- It works.
- It is OK for Structured Meshes for FDM (Finite Difference Method).

How to do PtoP Comm. ?

- Using “non-blocking” functions **`MPI_Isend`** & **`MPI_Irecv`** together with **`MPI_Waitall`** for synchronization
- **`MPI_Sendrecv`** is also available.



```
if (my_rank.eq.0) NEIB_ID=1
if (my_rank.eq.1) NEIB_ID=0

...
call MPI_Isend (NEIB_ID, arg's)
call MPI_Irecv (NEIB_ID, arg's)
...
call MPI_Waitall (for Irecv)
...
call MPI_Waitall (for Isend)
```

**`MPI_Waitall` for both of
`MPI_Isend`/`MPI_Irecv` is possible**

MPI_ISEND

- Begins a non-blocking send
 - Send the contents of sending buffer (starting from **sendbuf**, number of messages: **count**) to **dest** with **tag** .
 - Contents of sending buffer cannot be modified before calling corresponding **MPI_Waitall**.

- **call MPI_ISEND**

(sendbuf, count, datatype, dest, tag, comm, request, ierr)

- | | | | | |
|---|-----------------|--------|---|---|
| – | <u>sendbuf</u> | choice | I | starting address of sending buffer |
| – | <u>count</u> | I | I | number of elements sent to each process |
| – | <u>datatype</u> | I | I | data type of elements of sending buffer |
| – | <u>dest</u> | I | I | rank of destination |
| – | <u>tag</u> | I | I | message tag |
| | | | | This integer can be used by the application to distinguish messages. Communication occurs if tag' s of MPI_Isend and MPI_Irecv are matched. Usually tag is set to be “0” (in this class), |
| – | <u>comm</u> | I | I | communicator |
| – | <u>request</u> | I | O | communication request array used in MPI_Waitall |
| – | <u>ierr</u> | I | O | completion code |

Communication Request: request 通信識別子

- call MPI_ISEND
(sendbuf, count, datatype, dest, tag, comm, request, ierr)
 - sendbuf choice I starting address of sending buffer
 - count I I number of elements sent to each process
 - datatype I I data type of elements of sending buffer
 - dest I I rank of destination
 - tag I I message tag
This integer can be used by the application to distinguish messages. Communication occurs if tag's of MPI_Isend and MPI_Irecv are matched. Usually tag is set to be "0" (in this class),
 - comm I I communicator
 - request I O communication request used in MPI_Waitall
Size of the array is total number of neighboring processes
 - ierr I O completion code
- Just define the array

```
allocate (request (NEIBPETOT))
```

MPI_Irecv

- Begins a non-blocking receive
 - Receiving the contents of receiving buffer (starting from **recvbuf**, number of messages: **count**) from **source** with **tag** .
 - Contents of receiving buffer cannot be used before calling corresponding **MPI_Waitall**.

- **call MPI_Irecv**

(recvbuf, count, datatype, dest, tag, comm, request, ierr)

– <u>recvbuf</u>	choice	I	starting address of receiving buffer
– <u>count</u>	I	I	number of elements in receiving buffer
– <u>datatype</u>	I	I	data type of elements of receiving buffer
– <u>source</u>	I	I	rank of source
– <u>tag</u>	I	I	message tag
This integer can be used by the application to distinguish messages. Communication occurs if tag' s of MPI_Isend and MPI_Irecv are matched.			
Usually tag is set to be “0” (in this class),			
– <u>comm</u>	I	I	communicator
– <u>request</u>	I	O	communication request used in MPI_Waitall
– <u>ierr</u>	I	O	completion code

MPI_WAITALL

- **MPI_Waitall** blocks until all comm's, associated with request in the array, complete. It is used for synchronizing MPI_Isend and MPI_Irecv in this class.
- At sending phase, contents of sending buffer cannot be modified before calling corresponding **MPI_Waitall**. At receiving phase, contents of receiving buffer cannot be used before calling corresponding **MPI_Waitall**.
- MPI_Isend and MPI_Irecv can be synchronized simultaneously with a single **MPI_Waitall** if it is consistent.
 - Same request should be used in MPI_Isend and MPI_Irecv.
- Its operation is similar to that of **MPI_Barrier** but, **MPI_Waitall** can not be replaced by **MPI_Barrier**.
 - Possible troubles using **MPI_Barrier** instead of **MPI_Waitall**: Contents of **request** and **status** are not updated properly, very slow operations etc.
- **call MPI_WAITALL (count, request, status, ierr)**
 - count I I number of processes to be synchronized
 - request I I/O comm. request used in MPI_Waitall (array size: count)
 - status I O array of status objects
MPI_STATUS_SIZE: defined in 'mpif.h', 'mpi.h'
 - ierr I O completion code

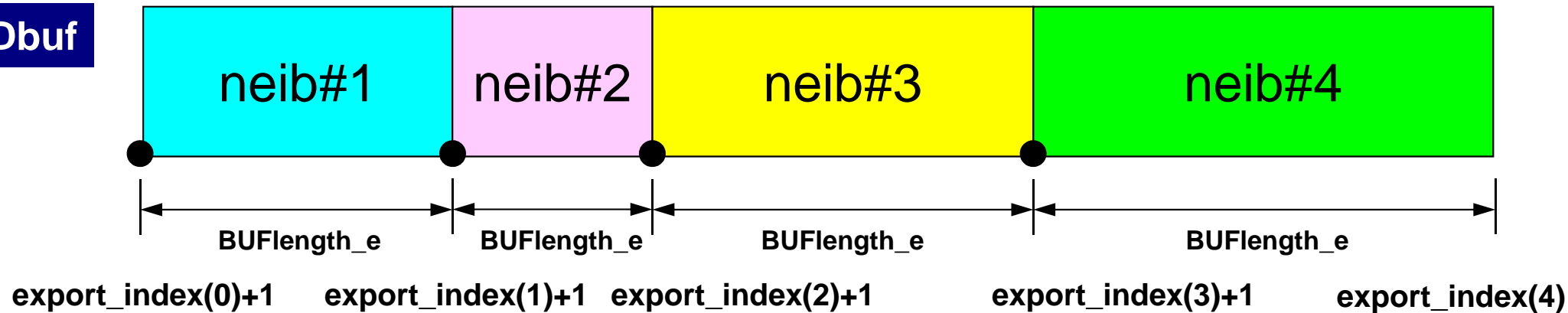
Array of status object: status 状況オブジェクト配列

- **call MPI_WAITALL (count, request, status, ierr)**
 - count I I number of processes to be synchronized
 - request I I/O comm. request used in MPI_Waitall (array size: count)
 - status I O array of status objects
MPI_STATUS_SIZE: defined in 'mpif.h', 'mpi.h'
 - ierr I O completion code
- Just define the array

```
allocate (stat(MPI_STATUS_SIZE, NEIBPETOT))
```

SEND: MPI_Isend/Irecv/Waitall

SENDbuf



```
do neib= 1, NEIBPETOT
```

```
  iS_e= export_index(neib-1) + 1
```

```
  iE_e= export_index(neib )
```

```
  BUFlength_e= iE_e + 1 - iS_e
```

```
  call MPI_ISEND
```

```
&      (SENDbuf(iS_e), BUFlength_e, MPI_INTEGER,
```

```
&      NEIBPE(neib), 0, MPI_COMM_WORLD,
```

```
&      request_send(neib), ierr)
```

```
enddo
```

```
call MPI_WAITALL (NEIBPETOT, request_send, stat_recv, ierr)
```

RECV: MPI_Isend/Irecv/Waitall

```
do neib= 1, NEIBPETOT
```

```
  iS_i= import_index(neib-1) + 1
```

```
  iE_i= import_index(neib )
```

```
  BUFlength_i= iE_i + 1 - iS_i
```

```
  call MPI_Irecv
```

```
&      (RECVbuf(iS_i), BUFlength_i, MPI_INTEGER,
```

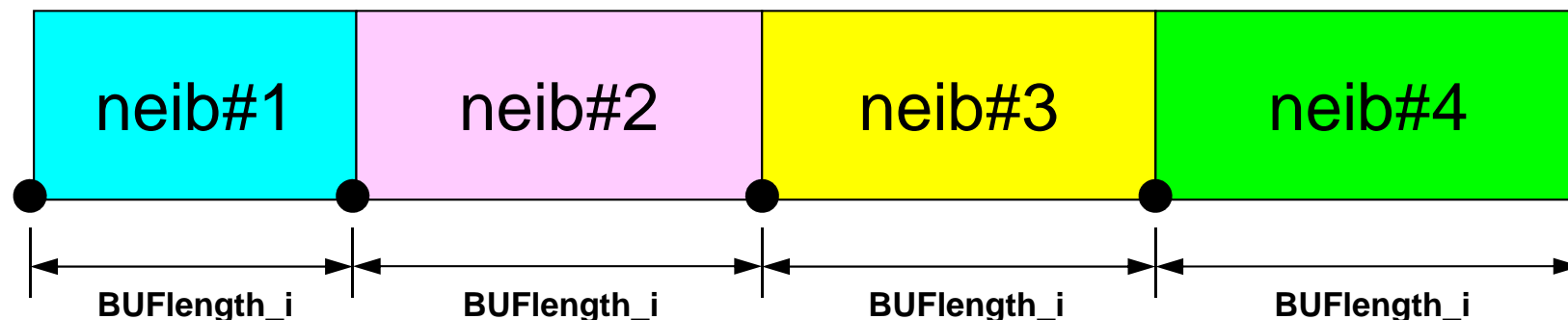
```
&      NEIBPE(neib), 0, MPI_COMM_WORLD,
```

```
&      request_recv(neib), ierr)
```

```
enddo
```

```
call MPI_WAITALL (NEIBPETOT, request_recv, stat_recv, ierr)
```

RECVbuf



import_index(0)+1 import_index(1)+1 import_index(2)+1 import_index(3)+1 import_index(4)

MPI_SENDRECV

- MPI_Send+MPI_Recv: not recommended, many restrictions
- call MPI_SENDRECV
 (sendbuf, sendcount, sendtype, dest, sendtag, recvbuf,
 recvcount, recvtype, source, recvtag, comm, status, ierr)

– <u>sendbuf</u>	choice	I	starting address of sending buffer
– <u>sendcount</u>	I	I	number of elements in sending buffer
– <u>sendtype</u>	I	I	datatype of each sending buffer element
– <u>dest</u>	I	I	rank of destination
– <u>sendtag</u>	I	I	message tag for sending
– <u>comm</u>	I	I	communicator
– <u>recvbuf</u>	choice	I	starting address of receiving buffer
– <u>recvcount</u>	I	I	number of elements in receiving buffer
– <u>recvtype</u>	I	I	datatype of each receiving buffer element
– <u>source</u>	I	I	rank of source
– <u>recvtag</u>	I	I	message tag for receiving
– <u>comm</u>	I	I	communicator
– <u>status</u>	I	O	array of status objects MPI_STATUS_SIZE: defined in 'mpif.h', 'mpi.h'
– <u>ierr</u>	I	O	completion code

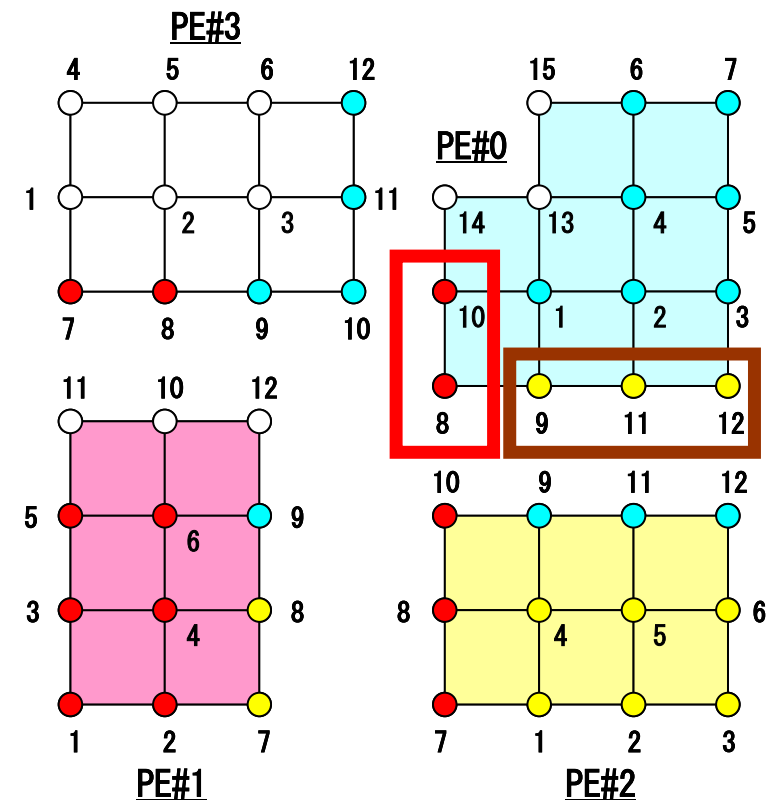
RECV: receiving to external nodes

Recv. continuous data to recv. buffer from neighbors

- MPI_Irecv**

(recvbuf, count, datatype, dest, tag, comm, request)

- recvbuf choice I starting address of receiving buffer
- count I I number of elements in receiving buffer
- datatype I I data type of elements of receiving buffer
- source I I rank of source



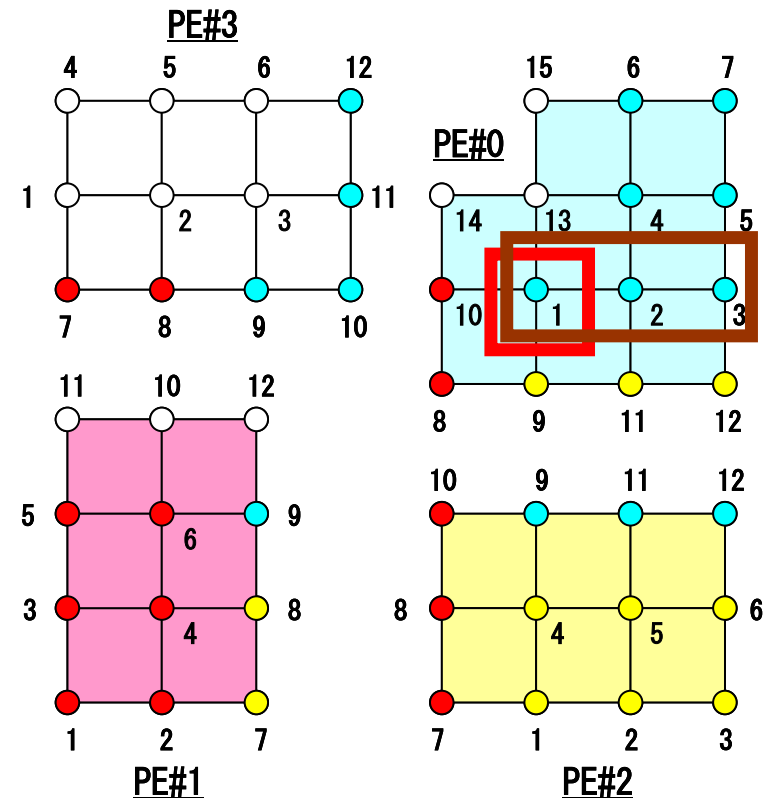
SEND: sending from boundary nodes

Send continuous data to send buffer of neighbors

- MPI_Isend**

(sendbuf, count, datatype, dest, tag, comm, request)

- **sendbuf** choice I starting address of sending buffer
- **count** I I number of elements sent to each process
- **datatype** I I data type of elements of sending buffer
- **dest** I I rank of destination



Request, Status in Fortran

- **MPI_Isend: request**
- **MPI_Irecv: request**
- **MPI_Waitall: request, status**

```
integer request (NEIBPETOT)  
integer status (MPI_STAUTS_SIZE, NEIBPETOT)
```

- **MPI_Sendrecv: status**

```
integer status (MPI_STATUS_SIZE)
```

Files on Reedbush-U

Fotran

```
>$ cdw  
>$ cd pFEM  
>$ cp /luster/gt00/z30088/class_eps/F/s2-f.tar .  
>$ tar xvf s2-f.tar
```

C

```
>$ cdw  
>$ cd pFEM  
>$ cp /lustre/gt16/z30088/class_eps/C/s2-c.tar .  
>$ tar xvf s2-c.tar
```

Confirm Directory

```
>$ ls  
mpi  
  
>$ cd mpi/S2
```

This directory is called as <\$O-S2> in this course.

<\$O-S2> = <\$O-TOP>/mpi/S2

Ex.1: Send-Recv a Scalar

- Exchange VAL (real, 8-byte) between PE#0 & PE#1

```

if (my_rank.eq.0) NEIB= 1
if (my_rank.eq.1) NEIB= 0

call MPI_Isend (VAL      ,1,MPI_DOUBLE_PRECISION,NEIB,..., req_send,...)
call MPI_Irecv (VALtemp,1,MPI_DOUBLE_PRECISION,NEIB,..., req_recv,...)
call MPI_Waitall (... ,req_recv,stat_recv,...) Recv.buf VALtemp can be used
call MPI_Waitall (... ,req_send,stat_send,...) Send buf VAL can be modified
VAL= VALtemp

```

```

if (my_rank.eq.0) NEIB= 1
if (my_rank.eq.1) NEIB= 0

call MPI_Sendrecv (VAL      ,1,MPI_DOUBLE_PRECISION,NEIB,...           &
                  VALtemp,1,MPI_DOUBLE_PRECISION,NEIB,..., status,...)
VAL= VALtemp

```

Name of recv. buffer could be “VAL”, but not recommended.

Ex.1: Send-Recv a Scalar

Isend/Irecv/Waitall

```
$> cd /lustre/gt14/t14XXX/pFEM/mpi/S2
$> mpiifort -O3 ex1-1.f
$> qsub go2.sh
```

```
implicit REAL*8 (A-H,O-Z)
include 'mpif.h'
integer(kind=4) :: my_rank, PETOT, NEIB
real (kind=8) :: VAL, VALtemp
integer(kind=4), dimension(MPI_STATUS_SIZE,1) :: stat_send, stat_recv
integer(kind=4), dimension(1) :: request_send, request_recv

call MPI_INIT (ierr)
call MPI_COMM_SIZE (MPI_COMM_WORLD, PETOT, ierr )
call MPI_COMM_RANK (MPI_COMM_WORLD, my_rank, ierr )

if (my_rank.eq.0) then
    NEIB= 1
    VAL = 10.d0
else
    NEIB= 0
    VAL = 11.d0
endif

call MPI_ISEND (VAL, 1,MPI_DOUBLE_PRECISION,NEIB,0,MPI_COMM_WORLD,request_send(1),ierr)
call MPI_IRecv (VALx,1,MPI_DOUBLE_PRECISION,NEIB,0,MPI_COMM_WORLD,request_recv(1),ierr)
call MPI_WAITALL (1, request_recv, stat_recv, ierr)
call MPI_WAITALL (1, request_send, stat_send, ierr)
VAL= VALx

call MPI_FINALIZE (ierr)
end
```

Ex.1: Send-Recv a Scalar

SendRecv

```
$> cd /lustre/gt14/t14XXX/pFEM/mpi/S2
$> mpiifort -O3 ex1-2.f
$> qsub go2.sh
```

```
implicit REAL*8 (A-H,O-Z)
include 'mpif.h'
integer(kind=4) :: my_rank, PETOT, NEIB
real      (kind=8) :: VAL, VALtemp
integer(kind=4) :: status(MPI_STATUS_SIZE)

call MPI_INIT      (ierr)
call MPI_COMM_SIZE (MPI_COMM_WORLD, PETOT, ierr )
call MPI_COMM_RANK (MPI_COMM_WORLD, my_rank, ierr )

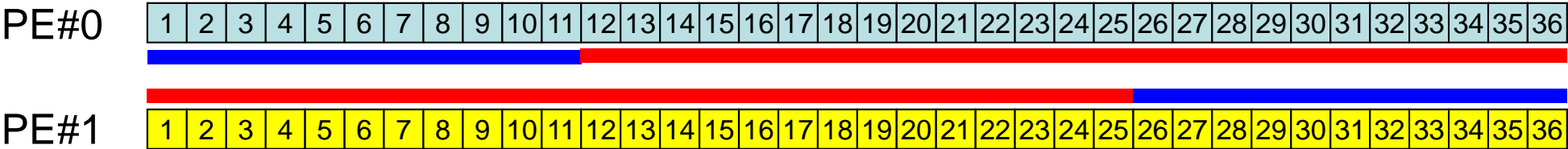
if (my_rank.eq.0) then
    NEIB= 1
    VAL = 10.d0
endif
if (my_rank.eq.1) then
    NEIB= 0
    VAL = 11.d0
endif

call MPI_SENDRECV
    & (VAL      , 1, MPI_DOUBLE_PRECISION, NEIB, 0,
    & VALtemp, 1, MPI_DOUBLE_PRECISION, NEIB, 0, MPI_COMM_WORLD, status, ierr)
    &

VAL= VALtemp
call MPI_FINALIZE (ierr)
end
```

Ex.2: Send-Recv an Array (1/4)

- Exchange VEC (real, 8-byte) between PE#0 & PE#1
- PE#0 to PE#1
 - PE#0: send VEC(1)-VEC(11) (length=11)
 - PE#1: recv. as VEC(26)-VEC(36) (length=11)
- PE#1 to PE#0
 - PE#1: send VEC(1)-VEC(25) (length=25)
 - PE#0: recv. as VEC(12)-VEC(36) (length=25)
- Practice: Develop a program for this operation.



Practice: t1

- Initial status of VEC(:):
 - PE#0 VEC(1-36)= 101,102,103,~,135,136
 - PE#1 VEC(1-36)= 201,202,203,~,235,236
- Confirm the results in the next page
- Using following two functions:
 - MPI_Isend/Irecv/Waitall
 - MPI_Sendrecv

Estimated Results

t1

0	#BEFORE#	1	101.
0	#BEFORE#	2	102.
0	#BEFORE#	3	103.
0	#BEFORE#	4	104.
0	#BEFORE#	5	105.
0	#BEFORE#	6	106.
0	#BEFORE#	7	107.
0	#BEFORE#	8	108.
0	#BEFORE#	9	109.
0	#BEFORE#	10	110.
0	#BEFORE#	11	111.
0	#BEFORE#	12	112.
0	#BEFORE#	13	113.
0	#BEFORE#	14	114.
0	#BEFORE#	15	115.
0	#BEFORE#	16	116.
0	#BEFORE#	17	117.
0	#BEFORE#	18	118.
0	#BEFORE#	19	119.
0	#BEFORE#	20	120.
0	#BEFORE#	21	121.
0	#BEFORE#	22	122.
0	#BEFORE#	23	123.
0	#BEFORE#	24	124.
0	#BEFORE#	25	125.
0	#BEFORE#	26	126.
0	#BEFORE#	27	127.
0	#BEFORE#	28	128.
0	#BEFORE#	29	129.
0	#BEFORE#	30	130.
0	#BEFORE#	31	131.
0	#BEFORE#	32	132.
0	#BEFORE#	33	133.
0	#BEFORE#	34	134.
0	#BEFORE#	35	135.
0	#BEFORE#	36	136.

0	#AFTER #	1	101.
0	#AFTER #	2	102.
0	#AFTER #	3	103.
0	#AFTER #	4	104.
0	#AFTER #	5	105.
0	#AFTER #	6	106.
0	#AFTER #	7	107.
0	#AFTER #	8	108.
0	#AFTER #	9	109.
0	#AFTER #	10	110.
0	#AFTER #	11	111.
0	#AFTER #	12	201.
0	#AFTER #	13	202.
0	#AFTER #	14	203.
0	#AFTER #	15	204.
0	#AFTER #	16	205.
0	#AFTER #	17	206.
0	#AFTER #	18	207.
0	#AFTER #	19	208.
0	#AFTER #	20	209.
0	#AFTER #	21	210.
0	#AFTER #	22	211.
0	#AFTER #	23	212.
0	#AFTER #	24	213.
0	#AFTER #	25	214.
0	#AFTER #	26	215.
0	#AFTER #	27	216.
0	#AFTER #	28	217.
0	#AFTER #	29	218.
0	#AFTER #	30	219.
0	#AFTER #	31	220.
0	#AFTER #	32	221.
0	#AFTER #	33	222.
0	#AFTER #	34	223.
0	#AFTER #	35	224.
0	#AFTER #	36	225.

1	#BEFORE#	1	201.
1	#BEFORE#	2	202.
1	#BEFORE#	3	203.
1	#BEFORE#	4	204.
1	#BEFORE#	5	205.
1	#BEFORE#	6	206.
1	#BEFORE#	7	207.
1	#BEFORE#	8	208.
1	#BEFORE#	9	209.
1	#BEFORE#	10	210.
1	#BEFORE#	11	211.
1	#BEFORE#	12	212.
1	#BEFORE#	13	213.
1	#BEFORE#	14	214.
1	#BEFORE#	15	215.
1	#BEFORE#	16	216.
1	#BEFORE#	17	217.
1	#BEFORE#	18	218.
1	#BEFORE#	19	219.
1	#BEFORE#	20	220.
1	#BEFORE#	21	221.
1	#BEFORE#	22	222.
1	#BEFORE#	23	223.
1	#BEFORE#	24	224.
1	#BEFORE#	25	225.
1	#BEFORE#	26	226.
1	#BEFORE#	27	227.
1	#BEFORE#	28	228.
1	#BEFORE#	29	229.
1	#BEFORE#	30	230.
1	#BEFORE#	31	231.
1	#BEFORE#	32	232.
1	#BEFORE#	33	233.
1	#BEFORE#	34	234.
1	#BEFORE#	35	235.
1	#BEFORE#	36	236.

1	#AFTER #	1	201.
1	#AFTER #	2	202.
1	#AFTER #	3	203.
1	#AFTER #	4	204.
1	#AFTER #	5	205.
1	#AFTER #	6	206.
1	#AFTER #	7	207.
1	#AFTER #	8	208.
1	#AFTER #	9	209.
1	#AFTER #	10	210.
1	#AFTER #	11	211.
1	#AFTER #	12	212.
1	#AFTER #	13	213.
1	#AFTER #	14	214.
1	#AFTER #	15	215.
1	#AFTER #	16	216.
1	#AFTER #	17	217.
1	#AFTER #	18	218.
1	#AFTER #	19	219.
1	#AFTER #	20	220.
1	#AFTER #	21	221.
1	#AFTER #	22	222.
1	#AFTER #	23	223.
1	#AFTER #	24	224.
1	#AFTER #	25	225.
1	#AFTER #	26	101.
1	#AFTER #	27	102.
1	#AFTER #	28	103.
1	#AFTER #	29	104.
1	#AFTER #	30	105.
1	#AFTER #	31	106.
1	#AFTER #	32	107.
1	#AFTER #	33	108.
1	#AFTER #	34	109.
1	#AFTER #	35	110.
1	#AFTER #	36	111.

Ex.2: Send-Recv an Array (2/4)

```
if (my_rank.eq.0) then
  call MPI_Isend (VEC( 1), 11, MPI_DOUBLE_PRECISION, 1, ..., req_send, ...)
  call MPI_Irecv (VEC(12), 25, MPI_DOUBLE_PRECISION, 1, ..., req_recv, ...)
endif

if (my_rank.eq.1) then
  call MPI_Isend (VEC( 1), 25, MPI_DOUBLE_PRECISION, 0, ..., req_send, ...)
  call MPI_Irecv (VEC(26), 11, MPI_DOUBLE_PRECISION, 0, ..., req_recv, ...)
endif

call MPI_Waitall (... , req_recv, stat_recv, ...)
call MPI_Waitall (... , req_send, stat_send, ...)
```

It works, but complicated operations.

Not looks like SPMD.

Not portable.

Ex.2: Send-Recv an Array (3/4)

```
if (my_rank.eq.0) then
  NEIB= 1
  start_send= 1
  length_send= 11
  start_recv= length_send + 1
  length_recv= 25
endif

if (my_rank.eq.1) then
  NEIB= 0
  start_send= 1
  length_send= 25
  start_recv= length_send + 1
  length_recv= 11
endif

call MPI_Isend
(VEC(start_send), length_send, MPI_DOUBLE_PRECISION, NEIB, ..., req_send, ...) &
call MPI_Irecv
(VEC(start_recv), length_recv, MPI_DOUBLE_PRECISION, NEIB, ..., req_recv, ...) &

call MPI_Waitall (... , req_recv, stat_recv, ...)
call MPI_Waitall (... , req_send, stat_send, ...)
```

This is “SMPD” !!

Ex.2: Send-Recv an Array (4/4)

```
if (my_rank.eq.0) then
  NEIB= 1
  start_send= 1
  length_send= 11
  start_recv= length_send + 1
  length_recv= 25
endif
```

```
if (my_rank.eq.1) then
  NEIB= 0
  start_send= 1
  length_send= 25
  start_recv= length_send + 1
  length_recv= 11
endif
```

```
call MPI_Sendrecv
(VEC(start_send), length_send, MPI_DOUBLE_PRECISION, NEIB, ...
VEC(start_recv), length_recv, MPI_DOUBLE_PRECISION, NEIB, ..., status, ...)
```

t1

Notice: Send/Recv Arrays

#PE0

send:

```
VEC(start_send) ~  
VEC(start_send+length_send-1)
```

#PE1

send:

```
VEC(start_send) ~  
VEC(start_send+length_send-1)
```

#PE0

recv:

```
VEC(start_recv) ~  
VEC(start_recv+length_recv-1)
```

#PE1

recv:

```
VEC(start_recv) ~  
VEC(start_recv+length_recv-1)
```

- “length_send” of sending process must be equal to “length_recv” of receiving process.
 - PE#0 to PE#1, PE#1 to PE#0
- “sendbuf” and “recvbuf”: different address

Point-to-Point Communication

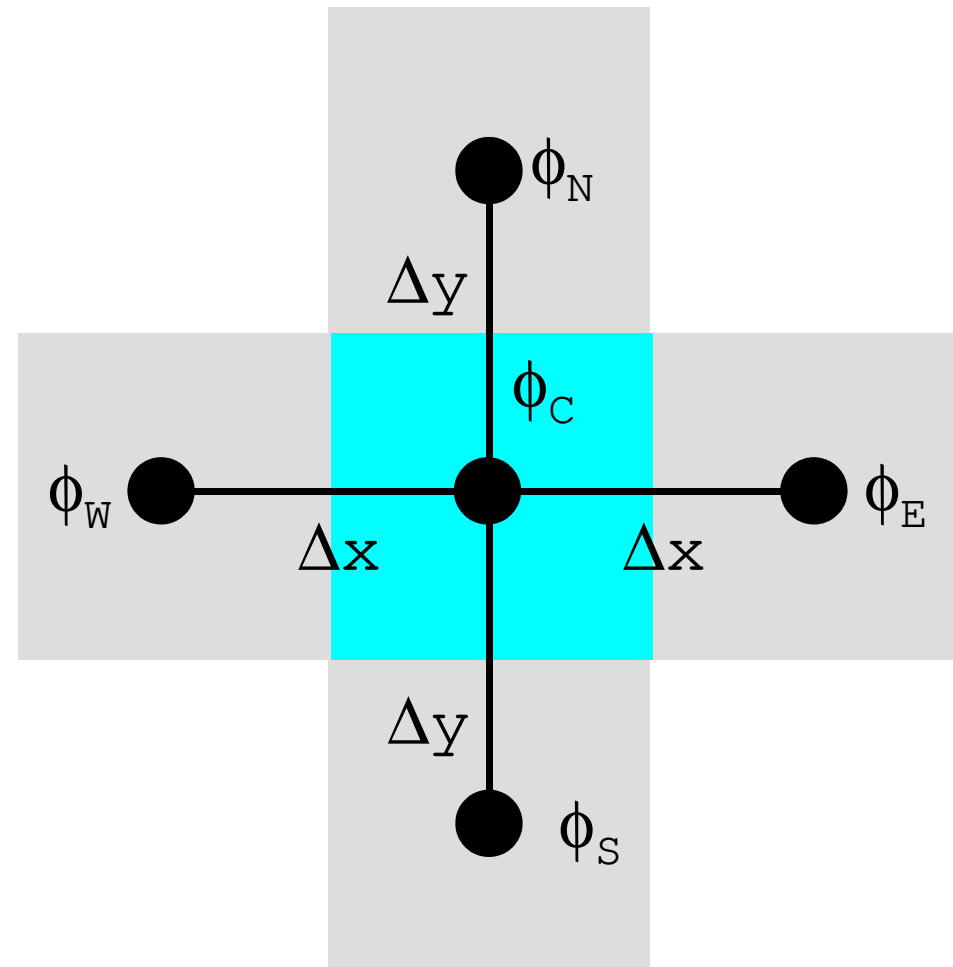
- What is PtoP Communication ?
- 2D Problem, Generalized Communication Table
 - 2D FDM
 - Problem Setting
 - Distributed Local Data and Communication Table
 - Implementation
- Report S2

[illegible]

2D FDM (5-point, central difference)

$$\frac{\partial^2 \phi}{\partial x^2} + \frac{\partial^2 \phi}{\partial y^2} = f$$

$$\left(\frac{\phi_E - 2\phi_C + \phi_W}{\Delta x^2} \right) + \left(\frac{\phi_N - 2\phi_C + \phi_S}{\Delta y^2} \right) = f_C$$



Decompose into 4 domains

<u>57</u>	<u>58</u>	<u>59</u>	<u>60</u>	<u>61</u>	<u>62</u>	<u>63</u>	<u>64</u>
<u>49</u>	<u>50</u>	<u>51</u>	<u>52</u>	<u>53</u>	<u>54</u>	<u>55</u>	<u>56</u>
<u>41</u>	<u>42</u>	<u>43</u>	<u>44</u>	<u>45</u>	<u>46</u>	<u>47</u>	<u>48</u>
<u>33</u>	<u>34</u>	<u>35</u>	<u>36</u>	<u>37</u>	<u>38</u>	<u>39</u>	<u>40</u>
<u>25</u>	<u>26</u>	<u>27</u>	<u>28</u>	<u>29</u>	<u>30</u>	<u>31</u>	<u>32</u>
<u>17</u>	<u>18</u>	<u>19</u>	<u>20</u>	<u>21</u>	<u>22</u>	<u>23</u>	<u>24</u>
<u>9</u>	<u>10</u>	<u>11</u>	<u>12</u>	<u>13</u>	<u>14</u>	<u>15</u>	<u>16</u>
<u>1</u>	<u>2</u>	<u>3</u>	<u>4</u>	<u>5</u>	<u>6</u>	<u>7</u>	<u>8</u>

4 domains: Global ID

PE#2

<u>57</u>	<u>58</u>	<u>59</u>	<u>60</u>
<u>49</u>	<u>50</u>	<u>51</u>	<u>52</u>
<u>41</u>	<u>42</u>	<u>43</u>	<u>44</u>
<u>33</u>	<u>34</u>	<u>35</u>	<u>36</u>

PE#3

<u>61</u>	<u>62</u>	<u>63</u>	<u>64</u>
<u>53</u>	<u>54</u>	<u>55</u>	<u>56</u>
<u>45</u>	<u>46</u>	<u>47</u>	<u>48</u>
<u>37</u>	<u>38</u>	<u>39</u>	<u>40</u>

PE#0

<u>25</u>	<u>26</u>	<u>27</u>	<u>28</u>
<u>17</u>	<u>18</u>	<u>19</u>	<u>20</u>
<u>9</u>	<u>10</u>	<u>11</u>	<u>12</u>
<u>1</u>	<u>2</u>	<u>3</u>	<u>4</u>

PE#1

<u>29</u>	<u>30</u>	<u>31</u>	<u>32</u>
<u>21</u>	<u>22</u>	<u>23</u>	<u>24</u>
<u>13</u>	<u>14</u>	<u>15</u>	<u>16</u>
<u>5</u>	<u>6</u>	<u>7</u>	<u>8</u>

4 domains: Local ID

PE#2

13	14	15	16
9	10	11	12
5	6	7	8
1	2	3	4

PE#3

13	14	15	16
9	10	11	12
5	6	7	8
1	2	3	4

PE#0

13	14	15	16
9	10	11	12
5	6	7	8
1	2	3	4

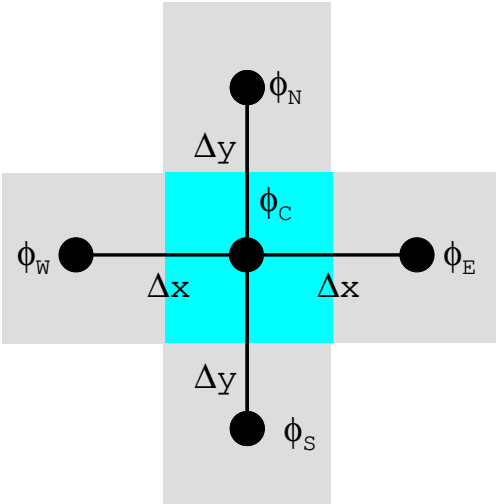
PE#1

13	14	15	16
9	10	11	12
5	6	7	8
1	2	3	4

External Points: Overlapped Region

PE#2

PE#3



13	14	15	16	13	14	15	16
9	10	11	12	9	10	11	12
5	6	7	8	5	6	7	8
1	2	3	4	1	2	3	4
13	14	15	16	13	14	15	16
9	10	11	12	9	10	11	12
5	6	7	8	5	6	7	8
1	2	3	4	1	2	3	4

PE#0

PE#1

External Points: Overlapped Region

PE#2

13	14	15	16
9	10	11	12
5	6	7	8
1	2	3	4

PE#3

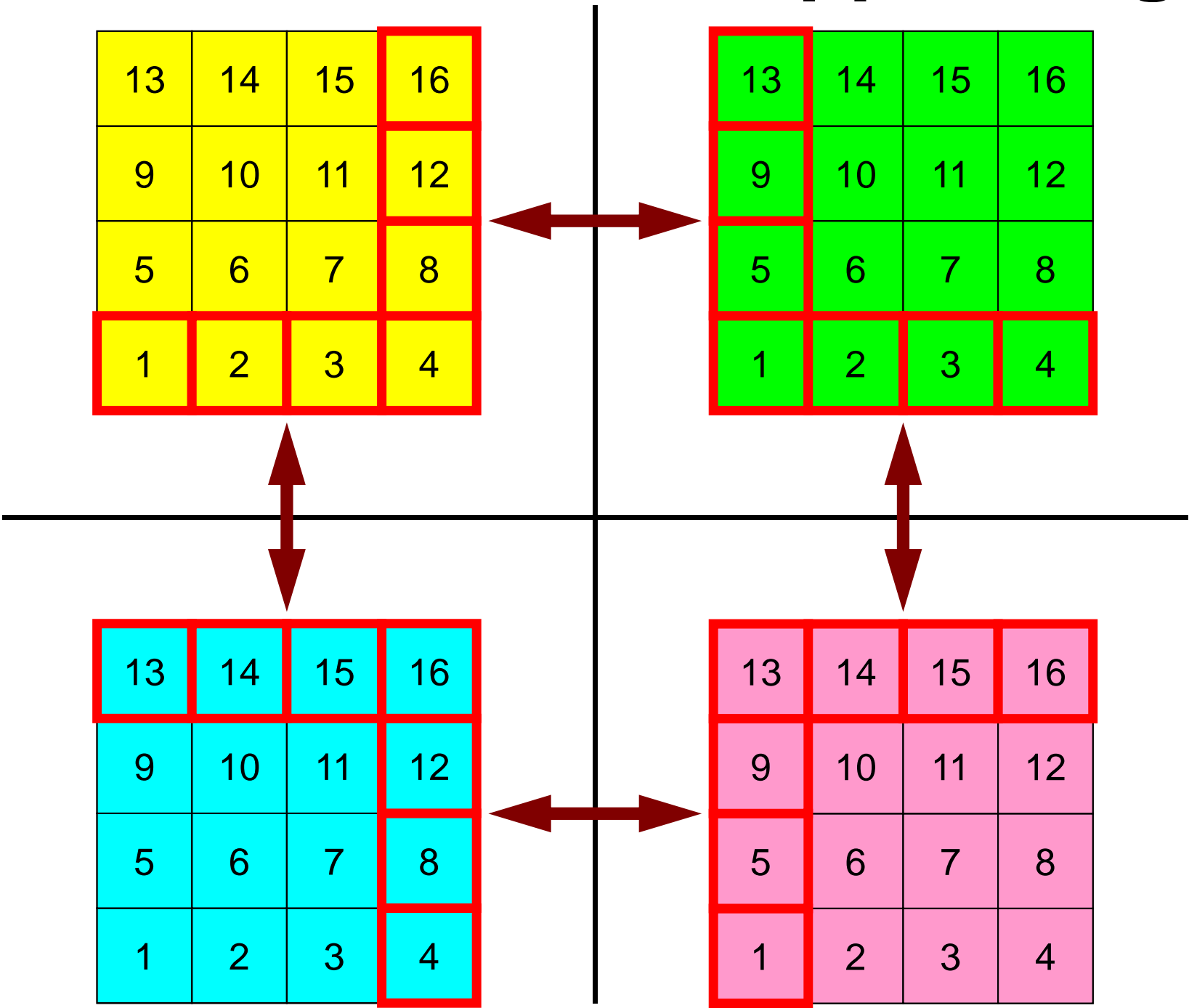
13	14	15	16
9	10	11	12
5	6	7	8
1	2	3	4

PE#0

13	14	15	16
9	10	11	12
5	6	7	8
1	2	3	4

PE#1

13	14	15	16
9	10	11	12
5	6	7	8
1	2	3	4



Local ID of External Points ?

PE#2

13	14	15	16	?
9	10	11	12	?
5	6	7	8	?
1	2	3	4	?
?	?	?	?	

PE#3

?	13	14	15	16
?	9	10	11	12
?	5	6	7	8
?	1	2	3	4
	?	?	?	?

PE#0

?	?	?	?	
13	14	15	16	?
9	10	11	12	?
5	6	7	8	?
1	2	3	4	?

PE#1

	?	?	?	?
?	13	14	15	16
?	9	10	11	12
?	5	6	7	8
?	1	2	3	4

Overlapped Region

PE#2

13	14	15	16	?
9	10	11	12	?
5	6	7	8	?
1	2	3	4	?


?	?	?	?
---	---	---	---

PE#3

?	13	14	15	16
?	9	10	11	12
?	5	6	7	8
?	1	2	3	4

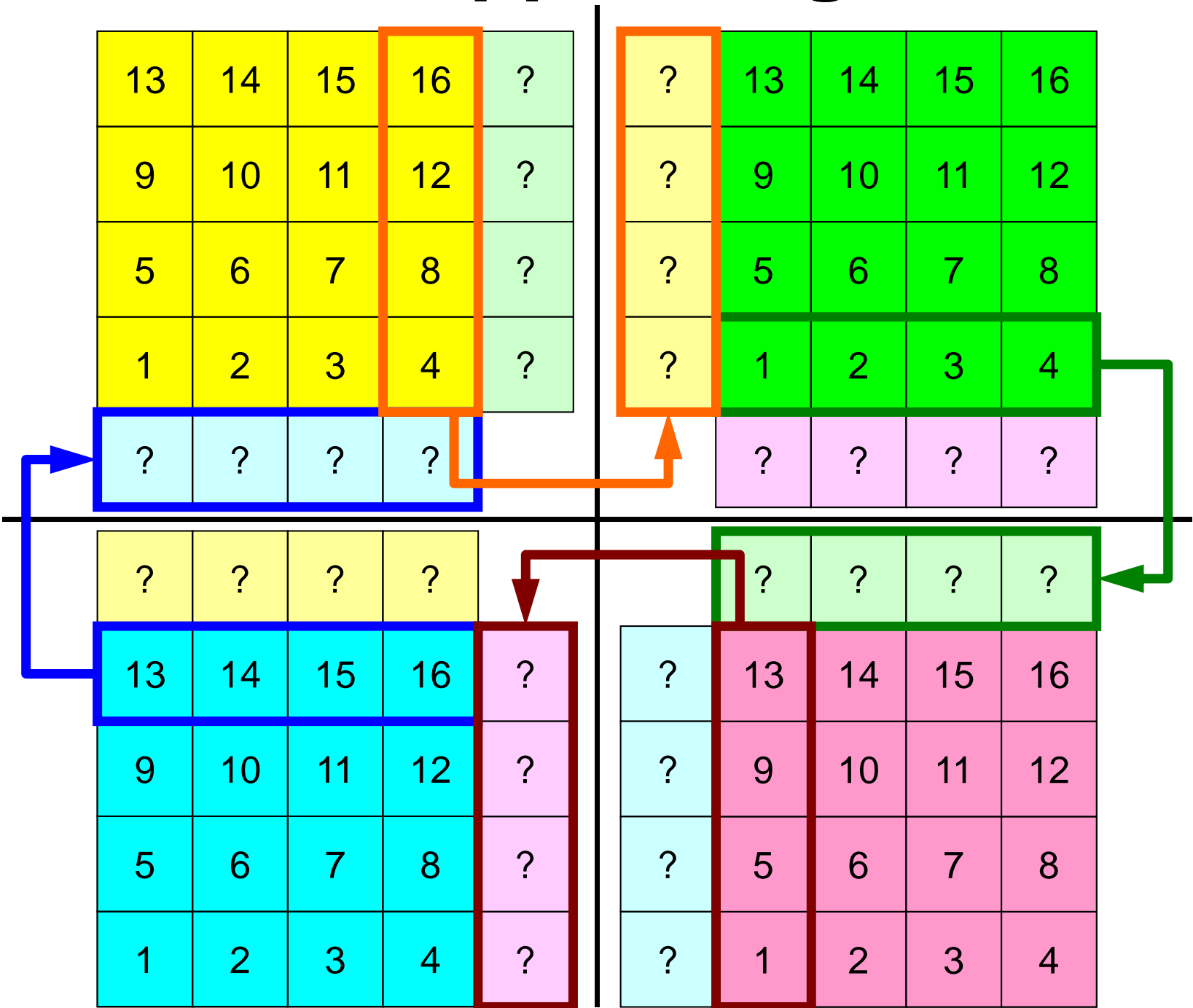
?	?	?	?
---	---	---	---

PE#0

?	?	?	?	
13	14	15	16	?
9	10	11	12	?
5	6	7	8	?
1	2	3	4	?

PE#1

		?	?	?	?
?	13	14	15	16	
?	9	10	11	12	
?	5	6	7	8	
?	1	2	3	4	



Overlapped Region

PE#2

13	14	15	16	?
9	10	11	12	?
5	6	7	8	?
1	2	3	4	?
?	?	?	?	

PE#3

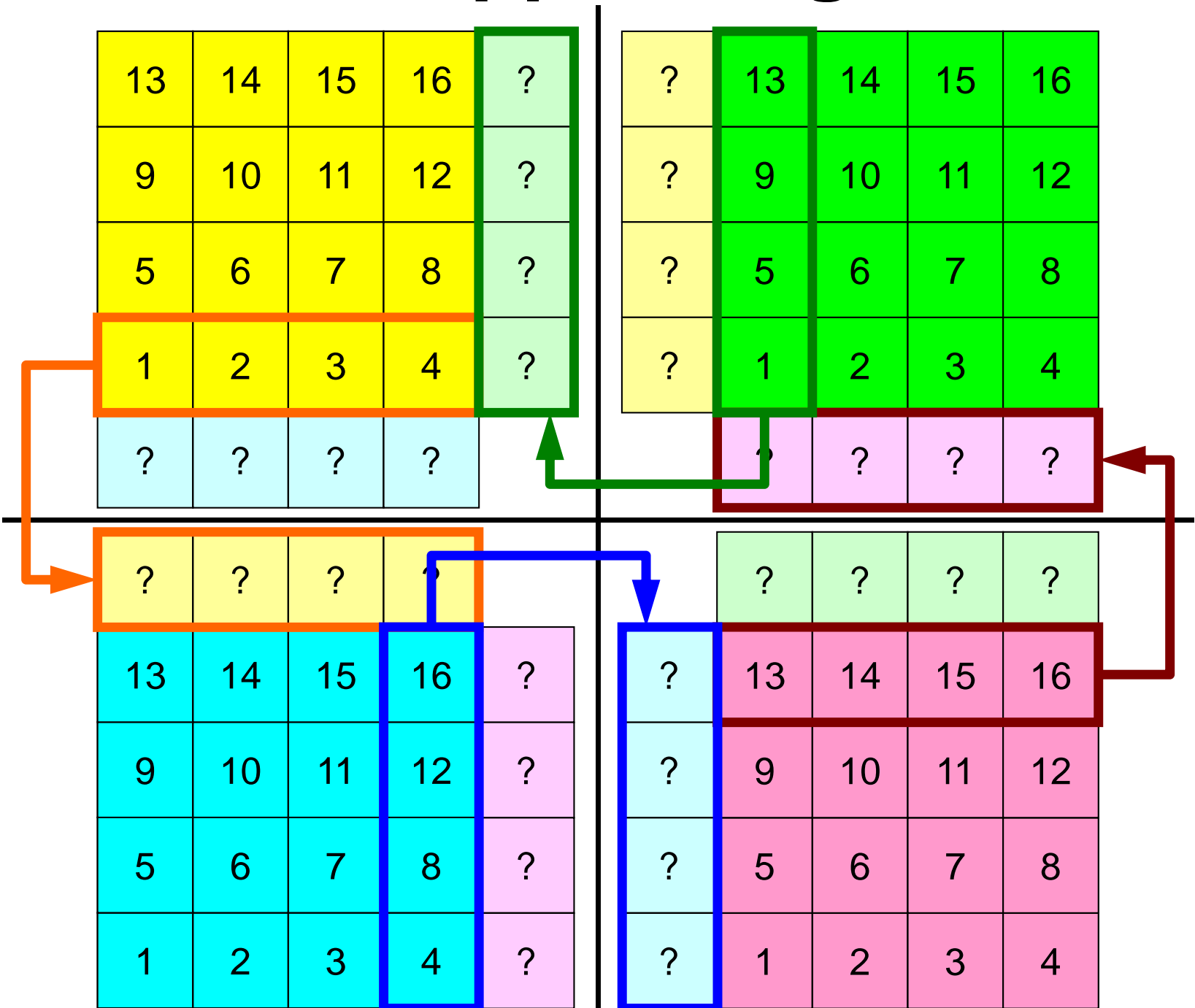
?	13	14	15	16
?	9	10	11	12
?	5	6	7	8
?	1	2	3	4
	?	?	?	?

PE#0

?	?	?	?	
13	14	15	16	?
9	10	11	12	?
5	6	7	8	?
1	2	3	4	?

PE#1

	?	?	?	?
?	13	14	15	16
?	9	10	11	12
?	5	6	7	8
?	1	2	3	4



Point-to-Point Communication

- What is PtoP Communication ?
- 2D Problem, Generalized Communication Table
 - 2D FDM
 - Problem Setting
 - Distributed Local Data and Communication Table
 - Implementation
- Report S2

Problem Setting: 2D FDM

<u>57</u>	<u>58</u>	<u>59</u>	<u>60</u>	<u>61</u>	<u>62</u>	<u>63</u>	<u>64</u>
<u>49</u>	<u>50</u>	<u>51</u>	<u>52</u>	<u>53</u>	<u>54</u>	<u>55</u>	<u>56</u>
<u>41</u>	<u>42</u>	<u>43</u>	<u>44</u>	<u>45</u>	<u>46</u>	<u>47</u>	<u>48</u>
<u>33</u>	<u>34</u>	<u>35</u>	<u>36</u>	<u>37</u>	<u>38</u>	<u>39</u>	<u>40</u>
<u>25</u>	<u>26</u>	<u>27</u>	<u>28</u>	<u>29</u>	<u>30</u>	<u>31</u>	<u>32</u>
<u>17</u>	<u>18</u>	<u>19</u>	<u>20</u>	<u>21</u>	<u>22</u>	<u>23</u>	<u>24</u>
<u>9</u>	<u>10</u>	<u>11</u>	<u>12</u>	<u>13</u>	<u>14</u>	<u>15</u>	<u>16</u>
<u>1</u>	<u>2</u>	<u>3</u>	<u>4</u>	<u>5</u>	<u>6</u>	<u>7</u>	<u>8</u>

- 2D region with 64 meshes (8x8)
- Each mesh has global ID from 1 to 64
 - In this example, this global ID is considered as dependent variable, such as temperature, pressure etc.
 - Something like computed results

Problem Setting: Distributed Local Data

PE#2

<u>57</u>	<u>58</u>	<u>59</u>	<u>60</u>
<u>49</u>	<u>50</u>	<u>51</u>	<u>52</u>
<u>41</u>	<u>42</u>	<u>43</u>	<u>44</u>
<u>33</u>	<u>34</u>	<u>35</u>	<u>36</u>

PE#3

<u>61</u>	<u>62</u>	<u>63</u>	<u>64</u>
<u>53</u>	<u>54</u>	<u>55</u>	<u>56</u>
<u>45</u>	<u>46</u>	<u>47</u>	<u>48</u>
<u>37</u>	<u>38</u>	<u>39</u>	<u>40</u>

- 4 sub-domains.
- Info. of external points (global ID of mesh) is received from neighbors.
 - PE#0 receives

<u>25</u>	<u>26</u>	<u>27</u>	<u>28</u>
<u>17</u>	<u>18</u>	<u>19</u>	<u>20</u>
<u>9</u>	<u>10</u>	<u>11</u>	<u>12</u>
<u>1</u>	<u>2</u>	<u>3</u>	<u>4</u>

<u>29</u>	<u>30</u>	<u>31</u>	<u>32</u>
<u>21</u>	<u>22</u>	<u>23</u>	<u>24</u>
<u>13</u>	<u>14</u>	<u>15</u>	<u>16</u>
<u>5</u>	<u>6</u>	<u>7</u>	<u>8</u>

PE#0

PE#1

PE#2

<u>57</u>	<u>58</u>	<u>59</u>	<u>60</u>	
<u>49</u>	<u>50</u>	<u>51</u>	<u>52</u>	
<u>41</u>	<u>42</u>	<u>43</u>	<u>44</u>	
<u>33</u>	<u>34</u>	<u>35</u>	<u>36</u>	

PE#3

	<u>61</u>	<u>62</u>	<u>63</u>	<u>64</u>
	<u>53</u>	<u>54</u>	<u>55</u>	<u>56</u>
	<u>45</u>	<u>46</u>	<u>47</u>	<u>48</u>
	<u>37</u>	<u>38</u>	<u>39</u>	<u>40</u>

<u>25</u>	<u>26</u>	<u>27</u>	<u>28</u>	
<u>17</u>	<u>18</u>	<u>19</u>	<u>20</u>	
<u>9</u>	<u>10</u>	<u>11</u>	<u>12</u>	
<u>1</u>	<u>2</u>	<u>3</u>	<u>4</u>	

PE#0

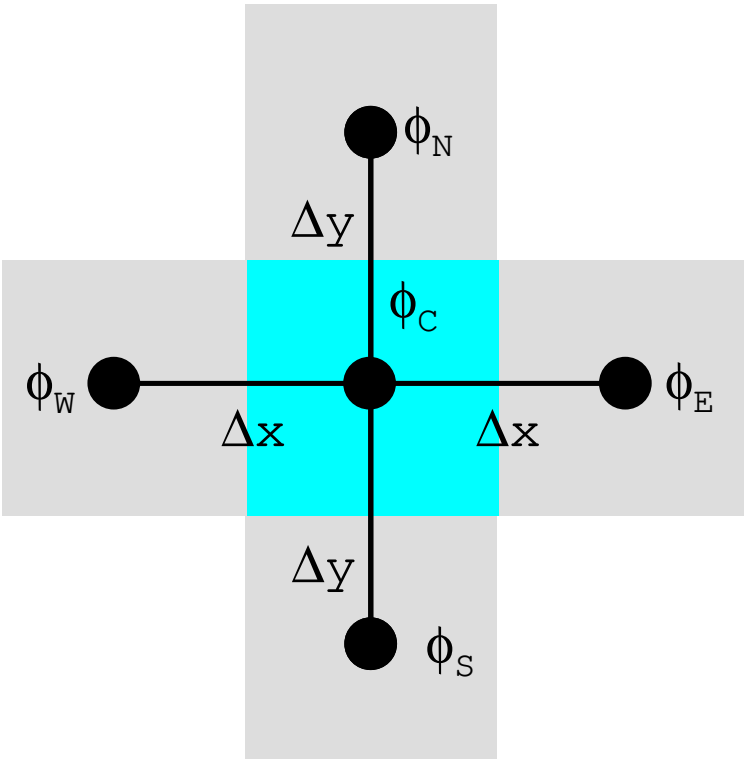
	<u>29</u>	<u>30</u>	<u>31</u>	<u>32</u>
	<u>21</u>	<u>22</u>	<u>23</u>	<u>24</u>
	<u>13</u>	<u>14</u>	<u>15</u>	<u>16</u>
	<u>5</u>	<u>6</u>	<u>7</u>	<u>8</u>

PE#1

Operations of 2D FDM

$$\frac{\partial^2 \phi}{\partial x^2} + \frac{\partial^2 \phi}{\partial y^2} = f$$

$$\left(\frac{\phi_E - 2\phi_C + \phi_W}{\Delta x^2}\right) + \left(\frac{\phi_N - 2\phi_C + \phi_S}{\Delta y^2}\right) = f_C$$

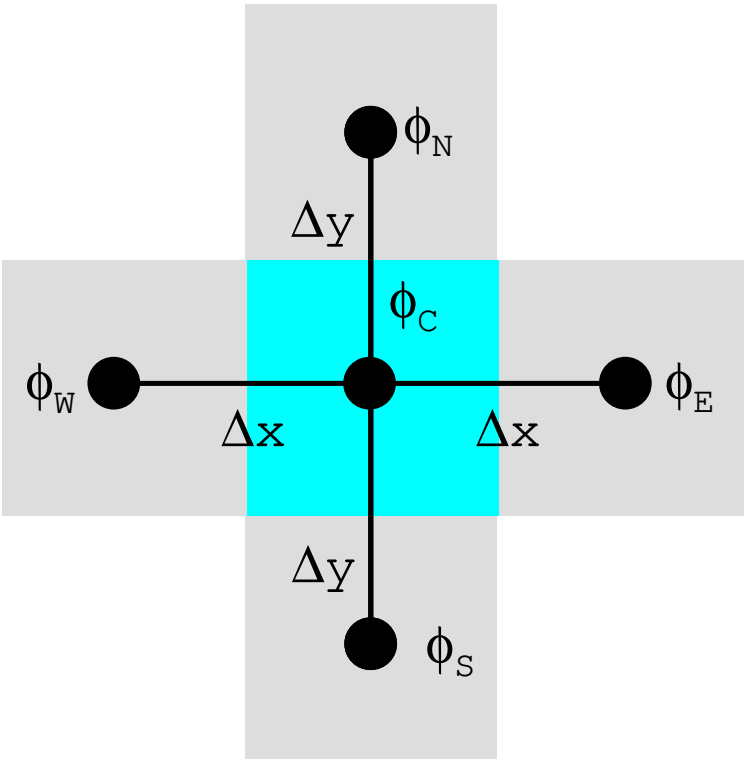


<u>57</u>	<u>58</u>	<u>59</u>	<u>60</u>	<u>61</u>	<u>62</u>	<u>63</u>	<u>64</u>
<u>49</u>	<u>50</u>	<u>51</u>	<u>52</u>	<u>53</u>	<u>54</u>	<u>55</u>	<u>56</u>
<u>41</u>	<u>42</u>	<u>43</u>	<u>44</u>	<u>45</u>	<u>46</u>	<u>47</u>	<u>48</u>
<u>33</u>	<u>34</u>	<u>35</u>	<u>36</u>	<u>37</u>	<u>38</u>	<u>39</u>	<u>40</u>
<u>25</u>	<u>26</u>	<u>27</u>	<u>28</u>	<u>29</u>	<u>30</u>	<u>31</u>	<u>32</u>
<u>17</u>	<u>18</u>	<u>19</u>	<u>20</u>	<u>21</u>	<u>22</u>	<u>23</u>	<u>24</u>
<u>9</u>	<u>10</u>	<u>11</u>	<u>12</u>	<u>13</u>	<u>14</u>	<u>15</u>	<u>16</u>
<u>1</u>	<u>2</u>	<u>3</u>	<u>4</u>	<u>5</u>	<u>6</u>	<u>7</u>	<u>8</u>

Operations of 2D FDM

$$\frac{\partial^2 \phi}{\partial x^2} + \frac{\partial^2 \phi}{\partial y^2} = f$$

$$\left(\frac{\phi_E - 2\phi_C + \phi_W}{\Delta x^2}\right) + \left(\frac{\phi_N - 2\phi_C + \phi_S}{\Delta y^2}\right) = f_C$$



<u>57</u>	<u>58</u>	<u>59</u>	<u>60</u>	<u>61</u>	<u>62</u>	<u>63</u>	<u>64</u>
<u>49</u>	<u>50</u>	<u>51</u>	<u>52</u>	<u>53</u>	<u>54</u>	<u>55</u>	<u>56</u>
<u>41</u>	<u>42</u>	<u>43</u>	<u>44</u>	<u>45</u>	<u>46</u>	<u>47</u>	<u>48</u>
<u>33</u>	<u>34</u>	<u>35</u>	<u>36</u>	<u>37</u>	<u>38</u>	<u>39</u>	<u>40</u>
<u>25</u>	<u>26</u>	<u>27</u>	<u>28</u>	<u>29</u>	<u>30</u>	<u>31</u>	<u>32</u>
<u>17</u>	<u>18</u>	<u>19</u>	<u>20</u>	<u>21</u>	<u>22</u>	<u>23</u>	<u>24</u>
<u>9</u>	<u>10</u>	<u>11</u>	<u>12</u>	<u>13</u>	<u>14</u>	<u>15</u>	<u>16</u>
<u>1</u>	<u>2</u>	<u>3</u>	<u>4</u>	<u>5</u>	<u>6</u>	<u>7</u>	<u>8</u>

Computation (1/3)

<u>PE#2</u>	<u>57</u>	<u>58</u>	<u>59</u>	<u>60</u>	<u>61</u>	<u>62</u>	<u>63</u>	<u>64</u>	<u>PE#3</u>
	<u>49</u>	<u>50</u>	<u>51</u>	<u>52</u>	<u>53</u>	<u>54</u>	<u>55</u>	<u>56</u>	
	<u>41</u>	<u>42</u>	<u>43</u>	<u>44</u>	<u>45</u>	<u>46</u>	<u>47</u>	<u>48</u>	
	<u>33</u>	<u>34</u>	<u>35</u>	<u>36</u>	<u>37</u>	<u>38</u>	<u>39</u>	<u>40</u>	
	<u>25</u>	<u>26</u>	<u>27</u>	<u>28</u>	<u>29</u>	<u>30</u>	<u>31</u>	<u>32</u>	
	<u>17</u>	<u>18</u>	<u>19</u>	<u>20</u>	<u>21</u>	<u>22</u>	<u>23</u>	<u>24</u>	
	<u>9</u>	<u>10</u>	<u>11</u>	<u>12</u>	<u>13</u>	<u>14</u>	<u>15</u>	<u>16</u>	
<u>PE#0</u>	<u>1</u>	<u>2</u>	<u>3</u>	<u>4</u>	<u>5</u>	<u>6</u>	<u>7</u>	<u>8</u>	<u>PE#1</u>

- On each PE, info. of internal pts ($i=1-N(=16)$) are read from distributed local data, info. of boundary pts are sent to neighbors, and they are received as info. of external pts.

Computation (2/3): Before Send/Recv

1: <u>33</u>	9: <u>49</u>	17: <u>?</u>
2: <u>34</u>	10: <u>50</u>	18: <u>?</u>
3: <u>35</u>	11: <u>51</u>	19: <u>?</u>
4: <u>36</u>	12: <u>52</u>	20: <u>?</u>
5: <u>41</u>	13: <u>57</u>	21: <u>?</u>
6: <u>42</u>	14: <u>58</u>	22: <u>?</u>
7: <u>43</u>	15: <u>59</u>	23: <u>?</u>
8: <u>44</u>	16: <u>60</u>	24: <u>?</u>

PE#2

<u>57</u>	<u>58</u>	<u>59</u>	<u>60</u>	
<u>49</u>	<u>50</u>	<u>51</u>	<u>52</u>	
<u>41</u>	<u>42</u>	<u>43</u>	<u>44</u>	
<u>33</u>	<u>34</u>	<u>35</u>	<u>36</u>	

PE#3

	<u>61</u>	<u>62</u>	<u>63</u>	<u>64</u>
	<u>53</u>	<u>54</u>	<u>55</u>	<u>56</u>
	<u>45</u>	<u>46</u>	<u>47</u>	<u>48</u>
	<u>37</u>	<u>38</u>	<u>39</u>	<u>40</u>

1: <u>37</u>	9: <u>53</u>	17: <u>?</u>
2: <u>38</u>	10: <u>54</u>	18: <u>?</u>
3: <u>39</u>	11: <u>55</u>	19: <u>?</u>
4: <u>40</u>	12: <u>56</u>	20: <u>?</u>
5: <u>45</u>	13: <u>61</u>	21: <u>?</u>
6: <u>46</u>	14: <u>62</u>	22: <u>?</u>
7: <u>47</u>	15: <u>63</u>	23: <u>?</u>
8: <u>48</u>	16: <u>64</u>	24: <u>?</u>

1: <u>1</u>	9: <u>17</u>	17: <u>?</u>
2: <u>2</u>	10: <u>18</u>	18: <u>?</u>
3: <u>3</u>	11: <u>19</u>	19: <u>?</u>
4: <u>4</u>	12: <u>20</u>	20: <u>?</u>
5: <u>9</u>	13: <u>25</u>	21: <u>?</u>
6: <u>10</u>	14: <u>26</u>	22: <u>?</u>
7: <u>11</u>	15: <u>27</u>	23: <u>?</u>
8: <u>12</u>	16: <u>28</u>	24: <u>?</u>

PE#0

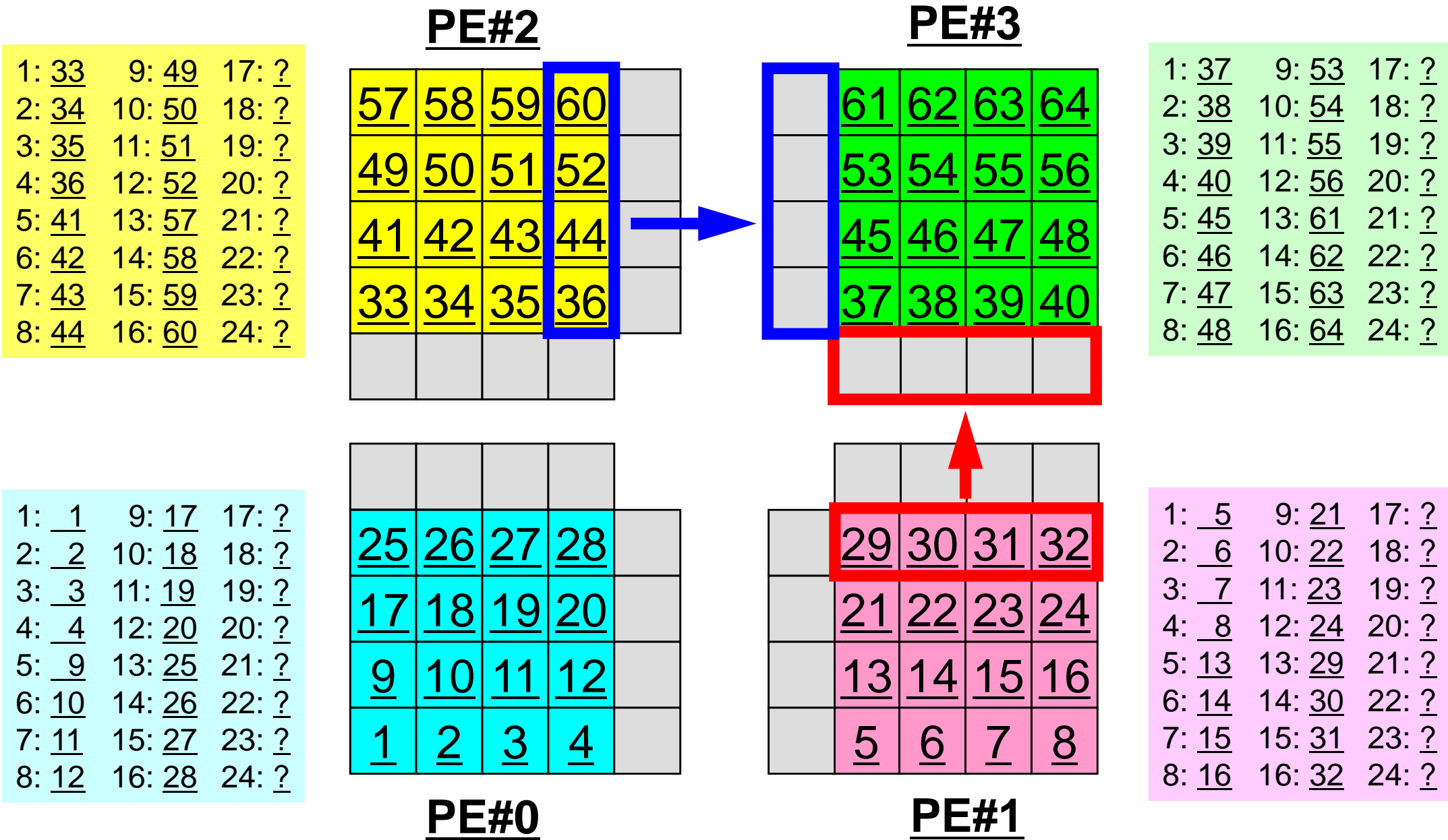
<u>25</u>	<u>26</u>	<u>27</u>	<u>28</u>	
<u>17</u>	<u>18</u>	<u>19</u>	<u>20</u>	
<u>9</u>	<u>10</u>	<u>11</u>	<u>12</u>	
<u>1</u>	<u>2</u>	<u>3</u>	<u>4</u>	

PE#1

	<u>29</u>	<u>30</u>	<u>31</u>	<u>32</u>
	<u>21</u>	<u>22</u>	<u>23</u>	<u>24</u>
	<u>13</u>	<u>14</u>	<u>15</u>	<u>16</u>
	<u>5</u>	<u>6</u>	<u>7</u>	<u>8</u>

1: <u>5</u>	9: <u>21</u>	17: <u>?</u>
2: <u>6</u>	10: <u>22</u>	18: <u>?</u>
3: <u>7</u>	11: <u>23</u>	19: <u>?</u>
4: <u>8</u>	12: <u>24</u>	20: <u>?</u>
5: <u>13</u>	13: <u>29</u>	21: <u>?</u>
6: <u>14</u>	14: <u>30</u>	22: <u>?</u>
7: <u>15</u>	15: <u>31</u>	23: <u>?</u>
8: <u>16</u>	16: <u>32</u>	24: <u>?</u>

Computation (2/3): Before Send/Recv



Computation (3/3): After Send/Recv

1: <u>33</u>	9: <u>49</u>	17: <u>37</u>
2: <u>34</u>	10: <u>50</u>	18: <u>45</u>
3: <u>35</u>	11: <u>51</u>	19: <u>53</u>
4: <u>36</u>	12: <u>52</u>	20: <u>61</u>
5: <u>41</u>	13: <u>57</u>	21: <u>25</u>
6: <u>42</u>	14: <u>58</u>	22: <u>26</u>
7: <u>43</u>	15: <u>59</u>	23: <u>27</u>
8: <u>44</u>	16: <u>60</u>	24: <u>28</u>

PE#2

<u>57</u>	<u>58</u>	<u>59</u>	<u>60</u>	<u>61</u>
<u>49</u>	<u>50</u>	<u>51</u>	<u>52</u>	<u>53</u>
<u>41</u>	<u>42</u>	<u>43</u>	<u>44</u>	<u>45</u>
<u>33</u>	<u>34</u>	<u>35</u>	<u>36</u>	<u>37</u>
<u>25</u>	<u>26</u>	<u>27</u>	<u>28</u>	

PE#3

<u>60</u>	<u>61</u>	<u>62</u>	<u>63</u>	<u>64</u>
<u>52</u>	<u>53</u>	<u>54</u>	<u>55</u>	<u>56</u>
<u>44</u>	<u>45</u>	<u>46</u>	<u>47</u>	<u>48</u>
<u>36</u>	<u>37</u>	<u>38</u>	<u>39</u>	<u>40</u>
	<u>29</u>	<u>30</u>	<u>31</u>	<u>32</u>

1: <u>37</u>	9: <u>53</u>	17: <u>36</u>
2: <u>38</u>	10: <u>54</u>	18: <u>44</u>
3: <u>39</u>	11: <u>55</u>	19: <u>52</u>
4: <u>40</u>	12: <u>56</u>	20: <u>60</u>
5: <u>45</u>	13: <u>61</u>	21: <u>29</u>
6: <u>46</u>	14: <u>62</u>	22: <u>30</u>
7: <u>47</u>	15: <u>63</u>	23: <u>31</u>
8: <u>48</u>	16: <u>64</u>	24: <u>32</u>

1: <u>1</u>	9: <u>17</u>	17: <u>5</u>
2: <u>2</u>	10: <u>18</u>	18: <u>14</u>
3: <u>3</u>	11: <u>19</u>	19: <u>21</u>
4: <u>4</u>	12: <u>20</u>	20: <u>29</u>
5: <u>9</u>	13: <u>25</u>	21: <u>33</u>
6: <u>10</u>	14: <u>26</u>	22: <u>34</u>
7: <u>11</u>	15: <u>27</u>	23: <u>35</u>
8: <u>12</u>	16: <u>28</u>	24: <u>36</u>

PE#0

<u>33</u>	<u>34</u>	<u>35</u>	<u>36</u>	
<u>25</u>	<u>26</u>	<u>27</u>	<u>28</u>	<u>29</u>
<u>17</u>	<u>18</u>	<u>19</u>	<u>20</u>	<u>21</u>
<u>9</u>	<u>10</u>	<u>11</u>	<u>12</u>	<u>13</u>
<u>1</u>	<u>2</u>	<u>3</u>	<u>4</u>	<u>5</u>

PE#1

	<u>37</u>	<u>38</u>	<u>39</u>	<u>40</u>
<u>28</u>	<u>29</u>	<u>30</u>	<u>31</u>	<u>32</u>
<u>20</u>	<u>21</u>	<u>22</u>	<u>23</u>	<u>24</u>
<u>12</u>	<u>13</u>	<u>14</u>	<u>15</u>	<u>16</u>
<u>4</u>	<u>5</u>	<u>6</u>	<u>7</u>	<u>8</u>

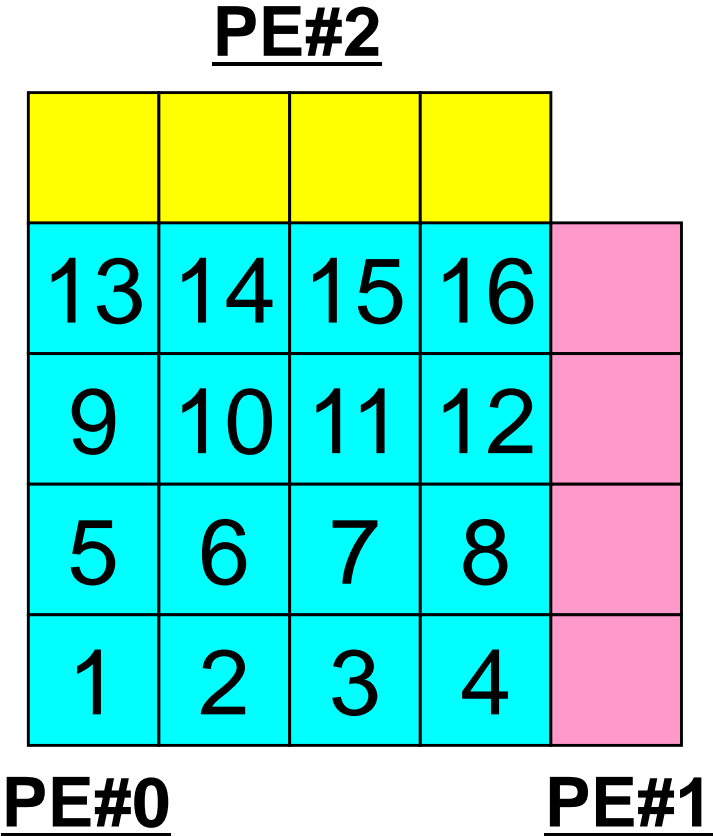
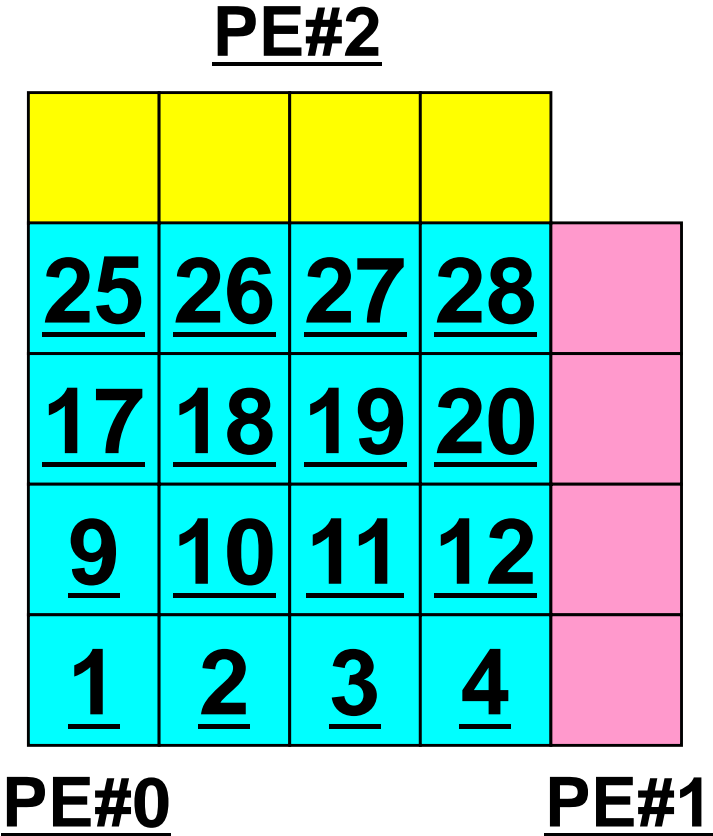
1: <u>5</u>	9: <u>21</u>	17: <u>4</u>
2: <u>6</u>	10: <u>22</u>	18: <u>12</u>
3: <u>7</u>	11: <u>23</u>	19: <u>20</u>
4: <u>8</u>	12: <u>24</u>	20: <u>28</u>
5: <u>13</u>	13: <u>29</u>	21: <u>37</u>
6: <u>14</u>	14: <u>30</u>	22: <u>38</u>
7: <u>15</u>	15: <u>31</u>	23: <u>39</u>
8: <u>16</u>	16: <u>32</u>	24: <u>40</u>

Peer-to-Peer Communication

- What is P2P Communication ?
- 2D Problem, Generalized Communication Table
 - 2D FDM
 - Problem Setting
 - Distributed Local Data and Communication Table
 - Implementation
- Report S2

Overview of Distributed Local Data

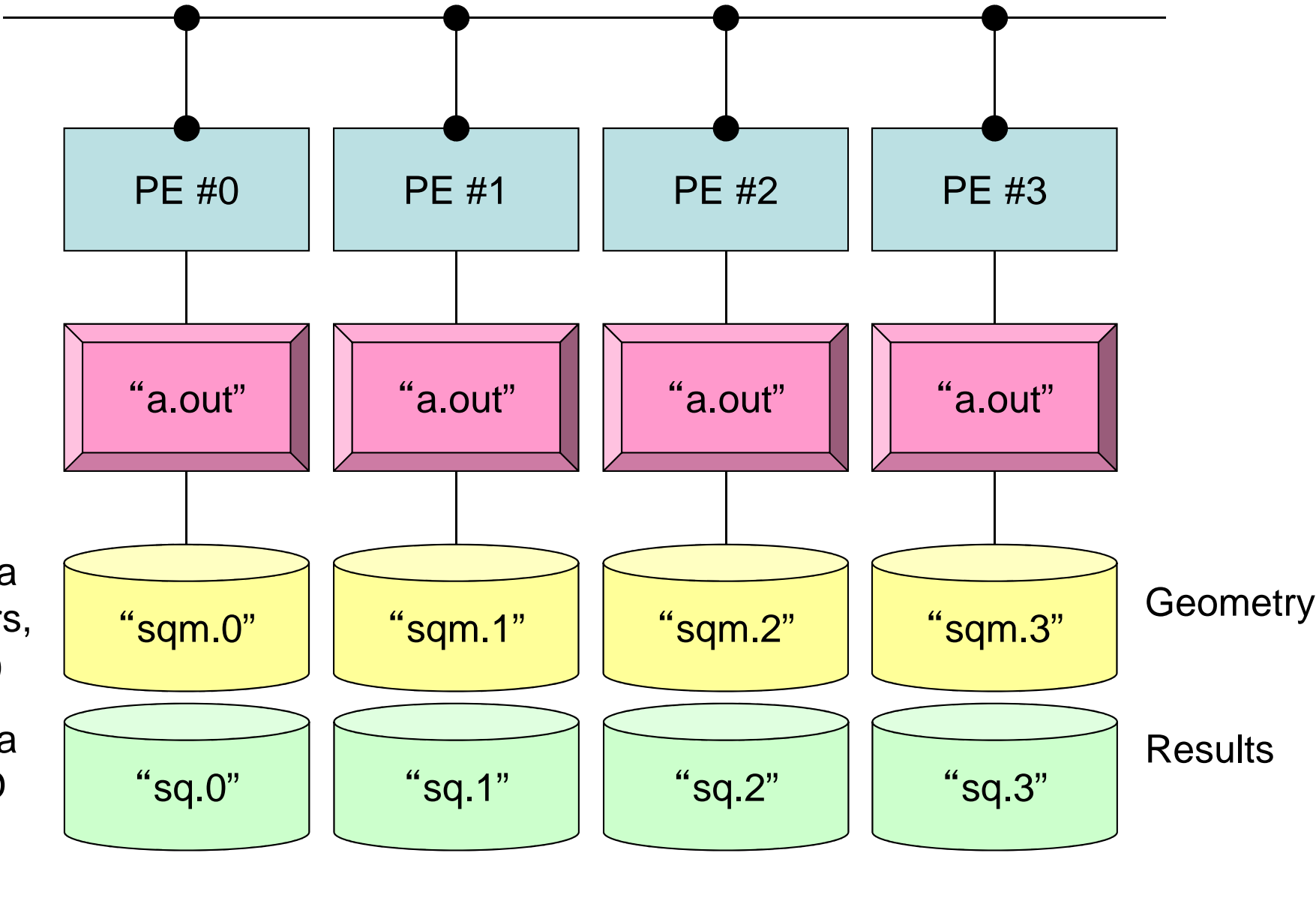
Example on PE#0



Value at each mesh (= Global ID)

Local ID

SPMD...



2D FDM: PE#0

Information at each domain (1/4)









Internal Points
Meshes originally assigned to the domain

13	14	15	16
9	10	11	12
5	6	7	8
1	2	3	4

2D FDM: PE#0

Information at each domain (2/4)

PE#2

				
13	14	15	16	
9	10	11	12	
5	6	7	8	
1	2	3	4	

PE#1

Internal Points

Meshes originally assigned to the domain

External Points

Meshes originally assigned to different domain, but required for computation of meshes in the domain (meshes in overlapped regions)

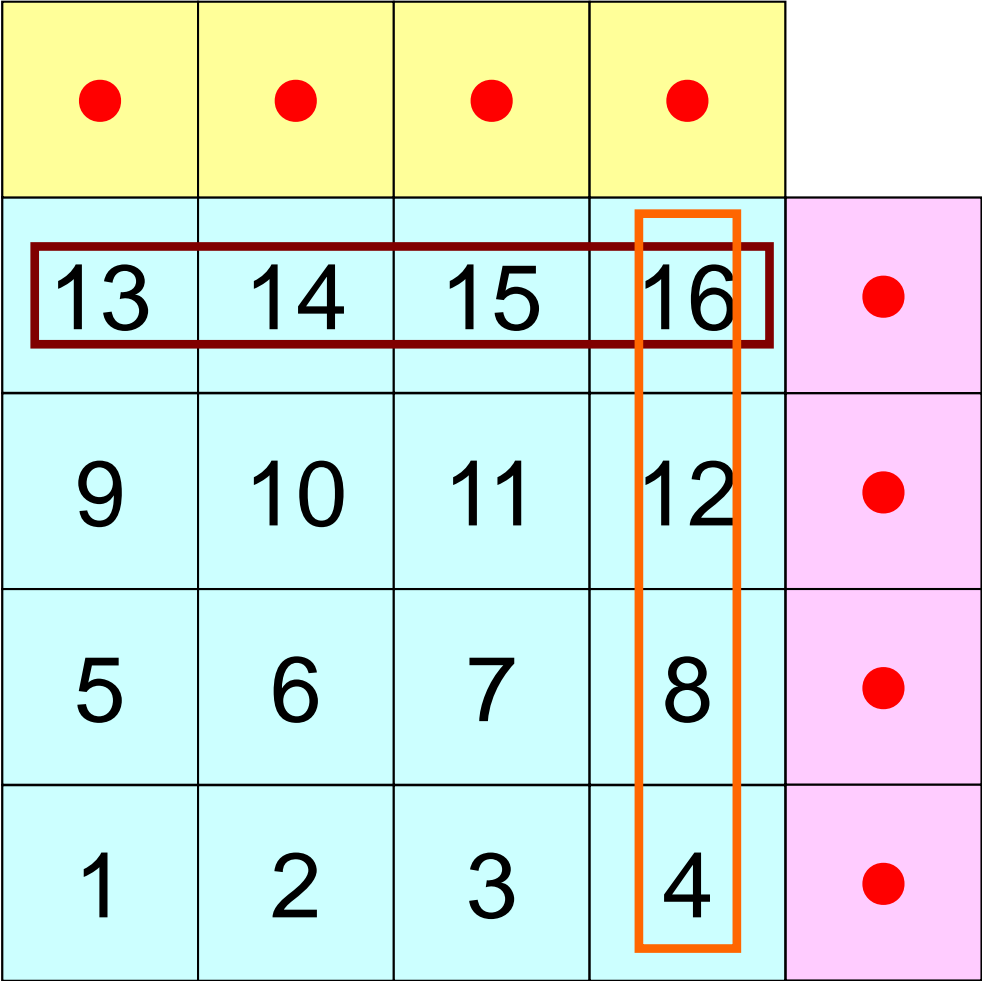
- Sleeves
- Halo



2D FDM: PE#0

Information at each domain (3/4)

PE#2



PE#1

Internal Points

Meshes originally assigned to the domain

External Points

Meshes originally assigned to different domain, but required for computation of meshes in the domain (meshes in overlapped regions)

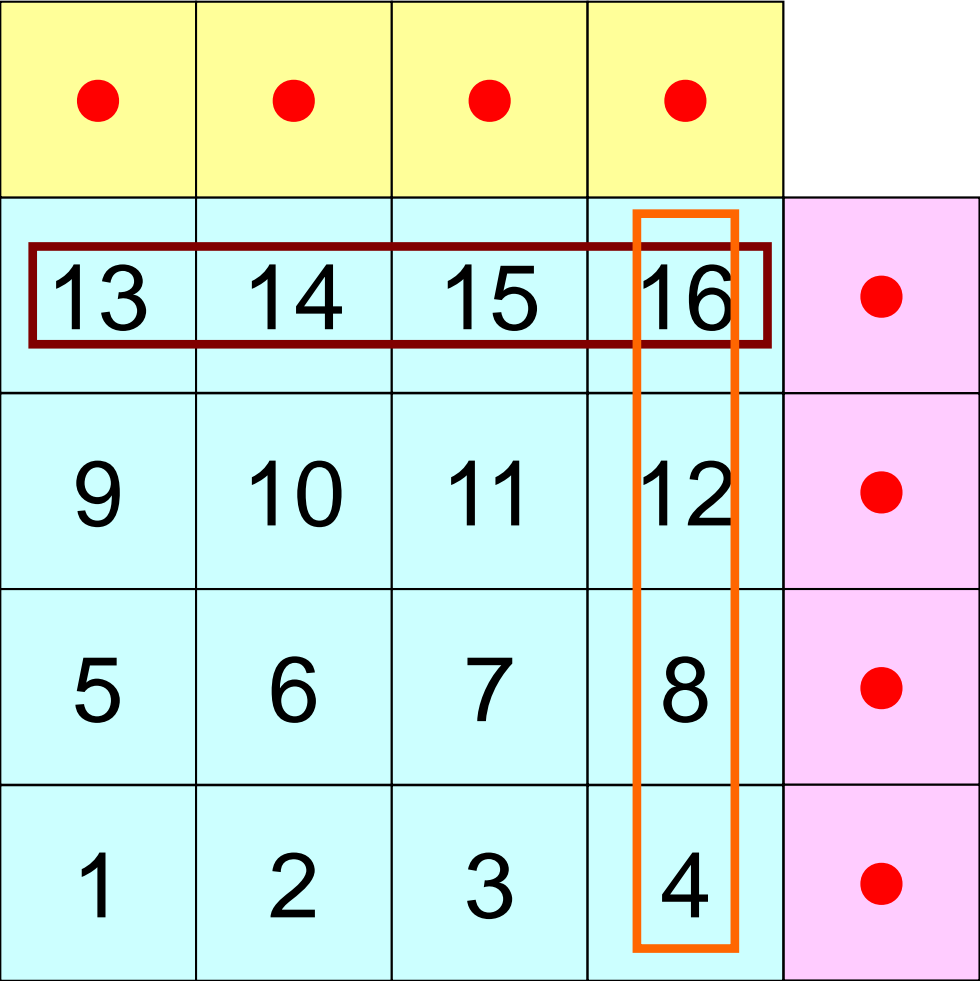
Boundary Points

Internal points, which are also external points of other domains (used in computations of meshes in other domains)

2D FDM: PE#0

Information at each domain (4/4)

PE#2



PE#1

Internal Points

Meshes originally assigned to the domain

External Points

Meshes originally assigned to different domain, but required for computation of meshes in the domain (meshes in overlapped regions)

Boundary Points

Internal points, which are also external points of other domains (used in computations of meshes in other domains)

Relationships between Domains

Communication Table: External/Boundary Points
Neighbors

Description of Distributed Local Data

21	22	23	24	
13	14	15	16	20
9	10	11	12	19
5	6	7	8	18
1	2	3	4	17

- Internal/External Points
 - Numbering: Starting from internal pts, then external pts after that
- Neighbors
 - Shares overlapped meshes
 - Number and ID of neighbors
- Import Table (Receive)
 - From where, how many, and which external points are received/imported ?
- Export Table (Send)
 - To where, how many and which boundary points are sent/exported ?

Overview of Distributed Local Data

Example on PE#0

<u>PE#2</u>				
<u>25</u>	<u>26</u>	<u>27</u>	<u>28</u>	
<u>17</u>	<u>18</u>	<u>19</u>	<u>20</u>	
<u>9</u>	<u>10</u>	<u>11</u>	<u>12</u>	
<u>1</u>	<u>2</u>	<u>3</u>	<u>4</u>	
<u>PE#0</u>				<u>PE#1</u>

<u>PE#2</u>				
21	22	23	24	
13	14	15	16	20
9	10	11	12	19
5	6	7	8	18
1	2	3	4	17
<u>PE#0</u>				<u>PE#1</u>

Value at each mesh (= Global ID)

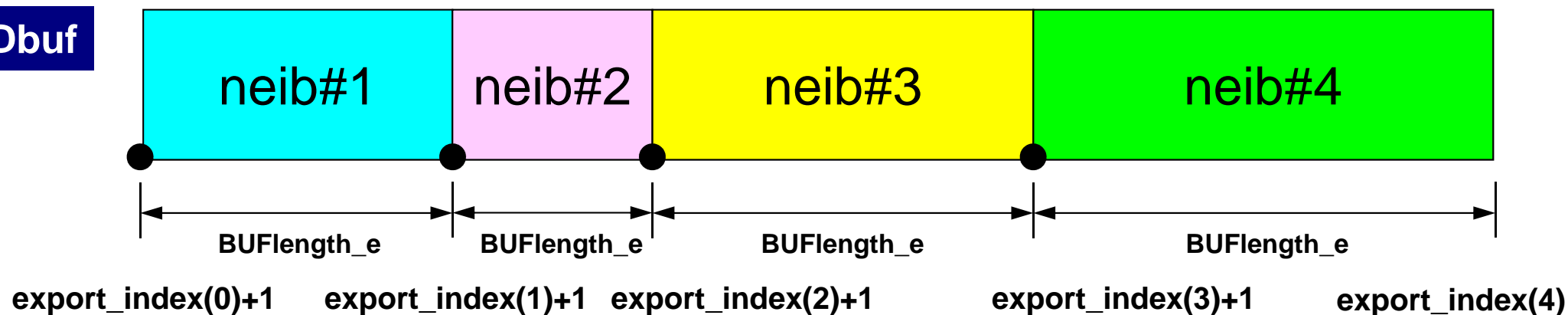
Local ID

Generalized Comm. Table: Send

- Neighbors
 - NEIBPETOT, NEIBPE(neib)
- Message size for each neighbor
 - export_index(neib), neib= 0, NEIBPETOT
- ID of **boundary** points
 - export_item(k), k= 1, export_index(NEIBPETOT)
- Messages to each neighbor
 - SENDbuf(k), k= 1, export_index(NEIBPETOT)

SEND: MPI_Isend/Irecv/Waitall Fortran

SENDbuf



```
do neib= 1, NEIBPETOT
  do k= export_index(neib-1)+1, export_index(neib)
    kk= export_item(k)
    SENDbuf(k) = VAL(kk)
  enddo
enddo
```

Copied to sending buffers

```
do neib= 1, NEIBPETOT
  iS_e= export_index(neib-1) + 1
  iE_e= export_index(neib )
  BUFlength_e= iE_e + 1 - iS_e
```

```
call MPI_ISEND
&      (SENDbuf(iS_e), BUFlength_e, MPI_INTEGER, NEIBPE(neib), 0, &
&      MPI_COMM_WORLD, request_send(neib), ierr)
enddo
```

```
call MPI_WAITALL (NEIBPETOT, request_send, stat_recv, ierr)
```

Generalized Comm. Table: Receive

- Neighbors
 - NEIBPETOT, NEIBPE(neib)
- Message size for each neighbor
 - import_index(neib), neib= 0, NEIBPETOT
- ID of **external** points
 - import_item(k), k= 1, import_index(NEIBPETOT)
- Messages from each neighbor
 - RECVbuf(k), k= 1, import_index(NEIBPETOT)

RECV: MPI_Isend/Irecv/Waitall Fortran

```

do neib= 1, NEIBPETOT
  iS_i= import_index(neib-1) + 1
  iE_i= import_index(neib )
  BUFlength_i= iE_i + 1 - iS_i

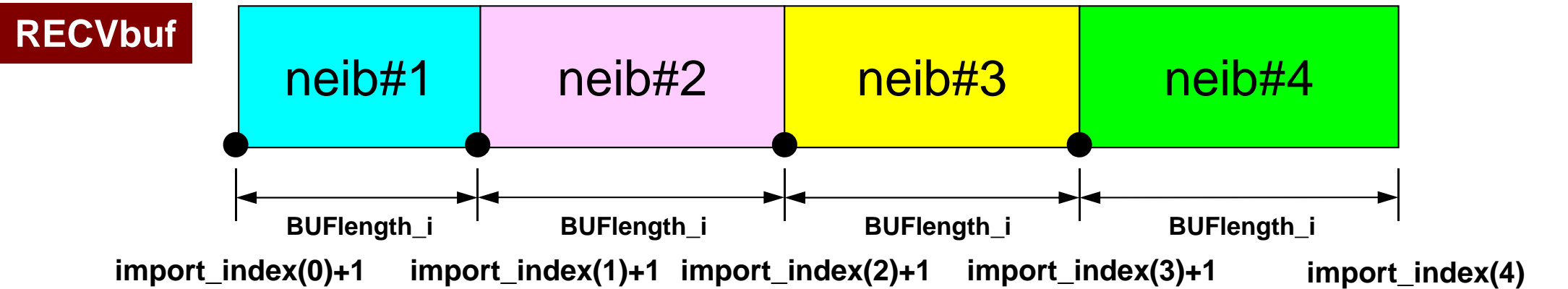
  call MPI_IRECV
&      (RECVbuf(iS_i), BUFlength_i, MPI_INTEGER, NEIBPE(neib), 0, &
&      MPI_COMM_WORLD, request_recv(neib), ierr)
enddo

call MPI_WAITALL (NEIBPETOT, request_recv, stat_recv, ierr)

do neib= 1, NEIBPETOT
  do k= import_index(neib-1)+1, import_index(neib)
    kk= import_item(k)
    VAL(kk)= RECVbuf(k)
  enddo
enddo

```

Copied from receiving buffer



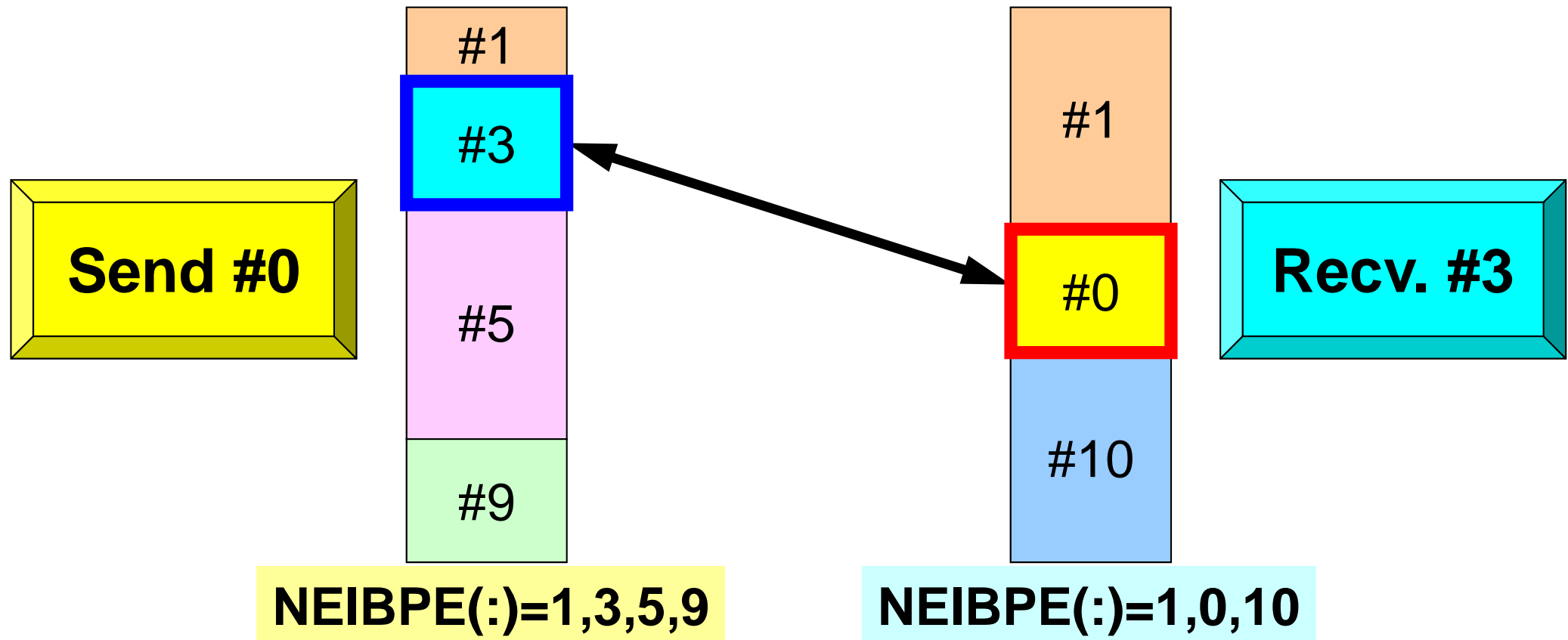
Relationship SEND/RECV

```
do neib= 1, NEIBPETOT  
  iS_e= export_index(neib-1) + 1  
  iE_e= export_index(neib )  
  BUFlength_e= iE_e + 1 - iS_e  
  
  call MPI_ISEND  
&      (SENDbuf(iS_e), BUFlength_e, MPI_INTEGER, NEIBPE(neib), 0, &  
&      MPI_COMM_WORLD, request_send(neib), ierr)  
enddo
```

```
do neib= 1, NEIBPETOT  
  iS_i= import_index(neib-1) + 1  
  iE_i= import_index(neib )  
  BUFlength_i= iE_i + 1 - iS_i  
  
  call MPI_IRECV  
&      (RECVbuf(iS_i), BUFlength_i, MPI_INTEGER, NEIBPE(neib), 0, &  
&      MPI_COMM_WORLD, request_recv(neib), ierr)  
enddo
```

- Consistency of ID's of sources/destinations, size and contents of messages !
- Communication occurs when NEIBPE(neib) matches

Relationship SEND/RECV (#0 to #3)



- Consistency of ID's of sources/destinations, size and contents of messages !
- Communication occurs when NEIBPE(neib) matches

Generalized Comm. Table (1/6)

PE#2

21	22	23	24	
13	14	15	16	20
9	10	11	12	19
5	6	7	8	18
1	2	3	4	17

PE#1

```
#NEIBPEtot
2
#NEIBPE
1 2
#NODE
24 16
#IMPORT_index
4 8
#IMPORT_items
17
18
19
20
21
22
23
24
#EXPORT_index
4 8
#EXPORT_items
4
8
12
16
13
14
15
16
```

Generalized Comm. Table (2/6)

PE#2

21	22	23	24	
13	14	15	16	20
9	10	11	12	19
5	6	7	8	18
1	2	3	4	17

PE#1

```
#NEIBPEtot  Number of neighbors
2
#NEIBPE      ID of neighbors
1  2
#NODE
24 16      Ext/Int Pts, Int Pts
#IMPORT_index
4  8
#IMPORT_items
17
18
19
20
21
22
23
24
#EXPORT_index
4  8
#EXPORT_items
4
8
12
16
13
14
15
16
```

Generalized Comm. Table (3/6)

PE#2

21	22	23	24	
13	14	15	16	20
9	10	11	12	19
5	6	7	8	18
1	2	3	4	17

PE#1

```
#NEIBPEtot
2
#NEIBPE
1 2
#NODE
24 16
#IMPORT_index
4 8
#IMPORT_items
17
18
19
20
21
22
23
24
#EXPORT_index
4 8
#EXPORT_items
4
8
12
16
13
14
15
16
```

Four ext pts (1st-4th items) are imported from 1st neighbor (PE#1), and four (5th-8th items) are from 2nd neighbor (PE#2).

Generalized Comm. Table (4/6)

PE#2

21	22	23	24	
13	14	15	16	20
9	10	11	12	19
5	6	7	8	18
1	2	3	4	17

PE#1

```
#NEIBPEtot
2
#NEIBPE
1 2
#NODE
24 16
#IMPORT_index
4 8
#IMPORT_items
17
18 imported from 1st Neighbor
19 (PE#1) (1st-4th items)
20
21 imported from 2nd Neighbor
22 (PE#2) (5th-8th items)
23
24
#EXPORT_index
4 8
#EXPORT_items
4
8
12
16
13
14
15
16
```

Generalized Comm. Table (5/6)

PE#2

21	22	23	24	
13	14	15	16	20
9	10	11	12	19
5	6	7	8	18
1	2	3	4	17

PE#1

```
#NEIBPEtot
2
#NEIBPE
1 2
#NODE
24 16
#IMPORT_index
4 8
#IMPORT_items
17
18
19
20
21
22
23
24
#EXPORT_index
4 8
#EXPORT_items
4
8
12
16
13
14
15
16
```

Four boundary pts (1st-4th items) are exported to 1st neighbor (PE#1), and four (5th-8th items) are to 2nd neighbor (PE#2).

Generalized Comm. Table (6/6)

PE#2

21	22	23	24	
13	14	15	16	20
9	10	11	12	19
5	6	7	8	18
1	2	3	4	17

PE#1

```
#NEIBPEtot
2
#NEIBPE
1 2
#NODE
24 16
#IMPORT_index
4 8
#IMPORT_items
17
18
19
20
21
22
23
24
#EXPORT_index
4 8
#EXPORT_items
4
8
12
16
13
14
15
16
```

exported to 1st Neighbor
(PE#1) (1st-4th items)

exported to 2nd Neighbor
(PE#2) (5th-8th items)

Generalized Comm. Table (6/6)

PE#2

21	22	23	24	
13	14	15	16	20
9	10	11	12	19
5	6	7	8	18
1	2	3	4	17

PE#1

An external point is only sent from its original domain.

A boundary point could be referred from more than one domain, and sent to multiple domains (e.g. 16th mesh).

Notice: Send/Recv Arrays

#PE0

send:

VEC(start_send) ~
VEC(start_send+length_send-1)

#PE1

send:

VEC(start_send) ~
VEC(start_send+length_send-1)

#PE0

recv:

VEC(start_recv) ~
VEC(start_recv+length_recv-1)

#PE1

recv:

VEC(start_recv) ~
VEC(start_recv+length_recv-1)

- “length_send” of sending process must be equal to “length_recv” of receiving process.
 - PE#0 to PE#1, PE#1 to PE#0
- “sendbuf” and “recvbuf”: different address

Point-to-Point Communication

- What is PtoP Communication ?
- 2D Problem, Generalized Communication Table
 - 2D FDM
 - Problem Setting
 - Distributed Local Data and Communication Table
 - Implementation
- Report S2

Sample Program for 2D FDM

```
$> cd /luster/gt14/t14XXX/pFEM/mpi/S2
```

```
$ mpiifort -O3 sq-sr1.f
```

```
$ mpicc -O3 sq-sr1.c
```

```
(modify go4.sh for 4 processes)
```

```
$ qsub go4.sh
```

Example: sq-sr1.f (1/6)

Initialization

Fortran

```
implicit REAL*8 (A-H,O-Z)
include 'mpif.h'

integer(kind=4) :: my_rank, PETOT
integer(kind=4) :: N, NP, NEIBPETOT, BUFlength

integer(kind=4), dimension(:), allocatable :: VAL
integer(kind=4), dimension(:), allocatable :: SENDbuf, RECVbuf
integer(kind=4), dimension(:), allocatable :: NEIBPE

integer(kind=4), dimension(:), allocatable :: import_index, import_item
integer(kind=4), dimension(:), allocatable :: export_index, export_item

integer(kind=4), dimension(:, :), allocatable :: stat_send, stat_recv
integer(kind=4), dimension(: ), allocatable :: request_send
integer(kind=4), dimension(: ), allocatable :: request_recv

character(len=80)          :: filename, line

!C
!C +-----+
!C |  INIT. MPI  |
!C +-----+
!C===
call MPI_INIT              (ierr)
call MPI_COMM_SIZE (MPI_COMM_WORLD, PETOT, ierr )
call MPI_COMM_RANK  (MPI_COMM_WORLD, my_rank, ierr )
```

Example: sq-sr1.f (2/6)

Fortran

Reading distributed local data files (sqm.*)

```
!C
!C-- MESH
  if (my_rank.eq.0) filename= 'sqm.0'
  if (my_rank.eq.1) filename= 'sqm.1'
  if (my_rank.eq.2) filename= 'sqm.2'
  if (my_rank.eq.3) filename= 'sqm.3'
  open (21, file= filename, status= 'unknown')
    read (21,*) NEIBPETOT
      allocate (NEIBPE(NEIBPETOT))
      allocate (import_index(0:NEIBPETOT))
      allocate (export_index(0:NEIBPETOT))
      import_index= 0
      export_index= 0
    read (21,*) (NEIBPE(neib), neib= 1, NEIBPETOT)
    read (21,*) NP, N
    read (21,'(a80)') line
    read (21,*) (import_index(neib), neib= 1, NEIBPETOT)
      nn= import_index(NEIBPETOT)
      allocate (import_item(nn))
    do i= 1, nn
      read (21,*) import_item(i)
    enddo
    read (21,'(a80)') line
    read (21,*) (export_index(neib), neib= 1, NEIBPETOT)
      nn= export_index(NEIBPETOT)
      allocate (export_item(nn))
    do i= 1, nn
      read (21,*) export_item(i)
    enddo
  close (21)
```

Example: sq-sr1.f (2/6)

Fortran

Reading distributed local data files (sqm.*)

```
!C
!C-- MESH
      if (my_rank.eq.0) filename= 'sqm.0'
      if (my_rank.eq.1) filename= 'sqm.1'
      if (my_rank.eq.2) filename= 'sqm.2'
      if (my_rank.eq.3) filename= 'sqm.3'
      open (21, file= filename, status= 'unknown')
         read (21,*) NEIBPETOT
                allocate (NEIBPE (NEIBPETOT))
                allocate (import_index (0:NEIBPETOT))
                allocate (export_index (0:NEIBPETOT))
                import_index= 0
                export_index= 0
         read (21,*) (NEIBPE(neib), neib= 1, NEIBPETOT)
         read (21,*) NP, N

         read (21,*) (import_index(neib), neib= 1, NEIBPETOT)
                nn= import_index(NEIBPETOT)
                allocate (import_item(nn))

         do i= 1, nn
            read (21,*) import_item(i)
         enddo

         read (21,*) (export_index(neib), neib= 1, NEIBPETOT)
                nn= export_index(NEIBPETOT)
                allocate (export_item(nn))

         do i= 1, nn
            read (21,*) export_item(i)
         enddo
      close (21)
```

```
#NEIBPETot
2
#NEIBPE
1 2
#NODE
24 16
#IMPORTindex
4 8
#IMPORTitems
17
18
19
20
21
22
23
24
#EXPORTindex
4 8
#EXPORTitems
4
8
12
16
13
14
15
16
```

Example: sq-sr1.f (2/6)

Fortran

Reading distributed local data files (sqm.*)

```
!C
!C-- MESH
      if (my_rank.eq.0) filename= 'sqm.0'
      if (my_rank.eq.1) filename= 'sqm.1'
      if (my_rank.eq.2) filename= 'sqm.2'
      if (my_rank.eq.3) filename= 'sqm.3'
      open (21, file= filename, status= 'unknown')
      read (21,*) NEIBPETOT
      allocate (NEIBPE (NEIBPETOT))
      allocate (import_index(0:NEIBPETOT))
      allocate (export_index(0:NEIBPETOT))
      import_index= 0
      export_index= 0
      read (21,*) (NEIBPE(neib), neib= 1, NEIBPETOT)
      read (21,*) NP, N
      read (21,*) (a80), line= 1, line= NEIBPETOT
      NP Number of all meshes (internal + external)
      N  Number of internal meshes
      do i= 1, nn
        read (21,*) import_item(i)
      enddo
      read (21, '(a80)') line
      read (21,*) (export_index(neib), neib= 1, NEIBPETOT)
      nn= export_index(NEIBPETOT)
      allocate (export_item(nn))
      do i= 1, nn
        read (21,*) export_item(i)
      enddo
      close (21)
```

```
#NEIBPEtot
2
#NEIBPE
1 2
#NODE
24 16
#IMPORTindex
4 8
#IMPORTitems
17
18
19
20
21
22
23
24
#EXPORTindex
4 8
#EXPORTitems
4
8
12
16
13
14
15
16
```

Example: sq-sr1.f (2/6)

Fortran

Reading distributed local data files (sqm.*)

```
!C
!C-- MESH
      if (my_rank.eq.0) filename= 'sqm.0'
      if (my_rank.eq.1) filename= 'sqm.1'
      if (my_rank.eq.2) filename= 'sqm.2'
      if (my_rank.eq.3) filename= 'sqm.3'
      open (21, file= filename, status= 'unknown')
      read (21,*) NEIBPETOT
      allocate (NEIBPE (NEIBPETOT))
      allocate (import_index(0:NEIBPETOT))
      allocate (export_index(0:NEIBPETOT))
      import_index= 0
      export_index= 0
      read (21,*) (NEIBPE(neib), neib= 1, NEIBPETOT)
      read (21,*) NP, N

      read (21,*) (import_index(neib), neib= 1, NEIBPETOT)
      nn= import_index(NEIBPETOT)
      allocate (import_item(nn))

      do i= 1, nn
        read (21,*) import_item(i)
      enddo

      read (21,*) (export_index(neib), neib= 1, NEIBPETOT)
      nn= export_index(NEIBPETOT)
      allocate (export_item(nn))

      do i= 1, nn
        read (21,*) export_item(i)
      enddo
      close (21)
```

```
#NEIBPEtot
2
#NEIBPE
1 2
#NODE
24 16
#IMPORTindex
4 8
#IMPORTitems
17
18
19
20
21
22
23
24
#EXPORTindex
4 8
#EXPORTitems
4
8
12
16
13
14
15
16
```


Example: sq-sr1.f (2/6)

Fortran

Reading distributed local data files (sqm.*)

```
!C
!C-- MESH
      if (my_rank.eq.0) filename= 'sqm.0'
      if (my_rank.eq.1) filename= 'sqm.1'
      if (my_rank.eq.2) filename= 'sqm.2'
      if (my_rank.eq.3) filename= 'sqm.3'
      open (21, file= filename, status= 'unknown')
      read (21,*) NEIBPETOT
      allocate (NEIBPE (NEIBPETOT))
      allocate (import_index(0:NEIBPETOT))
      allocate (export_index(0:NEIBPETOT))
      import_index= 0
      export_index= 0
      read (21,*) (NEIBPE(neib), neib= 1, NEIBPETOT)
      read (21,*) NP, N

      read (21,*) (import_index(neib), neib= 1, NEIBPETOT)
      nn= import_index(NEIBPETOT)
      allocate (import_item(nn))

      do i= 1, nn
        read (21,*) import_item(i)
      enddo

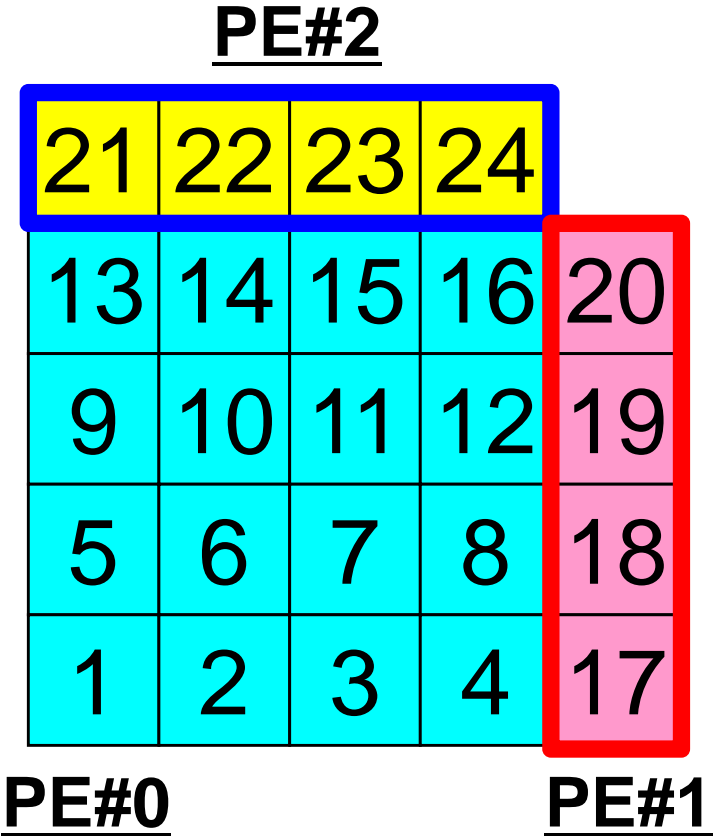
      read (21,*) (export_index(neib), neib= 1, NEIBPETOT)
      nn= export_index(NEIBPETOT)
      allocate (export_item(nn))

      do i= 1, nn
        read (21,*) export_item(i)
      enddo
      close (21)
```

```
#NEIBPEtot
2
#NEIBPE
1 2
#NODE
24 16
#IMPORTindex
4 8
#IMPORTitems
17
18
19
20
21
22
23
24
#EXPORTindex
4 8
#EXPORTitems
4
8
12
16
13
14
15
16
```

RECV/Import: PE#0

```
#NEIBPEtot
2
#NEIBPE
1 2
#NODE
24 16
#IMPORTindex
4 8
#IMPORTitems
17
18
19
20
21
22
23
24
#EXPORTindex
4 8
#EXPORTitems
4
8
12
16
13
14
15
16
```



Example: sq-sr1.f (2/6)

Fortran

Reading distributed local data files (sqm.*)

```
!C
!C-- MESH
      if (my_rank.eq.0) filename= 'sqm.0'
      if (my_rank.eq.1) filename= 'sqm.1'
      if (my_rank.eq.2) filename= 'sqm.2'
      if (my_rank.eq.3) filename= 'sqm.3'
      open (21, file= filename, status= 'unknown')
         read (21,*) NEIBPETOT
            allocate (NEIBPE (NEIBPETOT))
            allocate (import_index(0:NEIBPETOT))
            allocate (export_index(0:NEIBPETOT))
               import_index= 0
               export_index= 0

         read (21,*) (NEIBPE(neib), neib= 1, NEIBPETOT)
         read (21,*) NP, N

         read (21,*) (import_index(neib), neib= 1, NEIBPETOT)
            nn= import_index(NEIBPETOT)
            allocate (import_item(nn))

         do i= 1, nn
            read (21,*) import_item(i)
         enddo

         read (21,*) (export_index(neib), neib= 1, NEIBPETOT)
            nn= export_index(NEIBPETOT)
            allocate (export_item(nn))

         do i= 1, nn
            read (21,*) export_item(i)
         enddo
      close (21)
```

```
#NEIBPEtot
2
#NEIBPE
1 2
#NODE
24 16
#IMPORTindex
4 8
#IMPORTitems
17
18
19
20
21
22
23
24
#EXPORTindex
4 8
#EXPORTitems
4
8
12
16
13
14
15
16
```

Example: sq-sr1.f (2/6)

Fortran

Reading distributed local data files (sqm.*)

```
!C
!C-- MESH
      if (my_rank.eq.0) filename= 'sqm.0'
      if (my_rank.eq.1) filename= 'sqm.1'
      if (my_rank.eq.2) filename= 'sqm.2'
      if (my_rank.eq.3) filename= 'sqm.3'
      open (21, file= filename, status= 'unknown')
         read (21,*) NEIBPETOT
            allocate (NEIBPE (NEIBPETOT))
            allocate (import_index (0:NEIBPETOT))
            allocate (export_index (0:NEIBPETOT))
               import_index= 0
               export_index= 0

         read (21,*) (NEIBPE(neib), neib= 1, NEIBPETOT)
         read (21,*) NP, N

         read (21,*) (import_index(neib), neib= 1, NEIBPETOT)
            nn= import_index (NEIBPETOT)
            allocate (import_item(nn))

         do i= 1, nn
            read (21,*) import_item(i)
         enddo

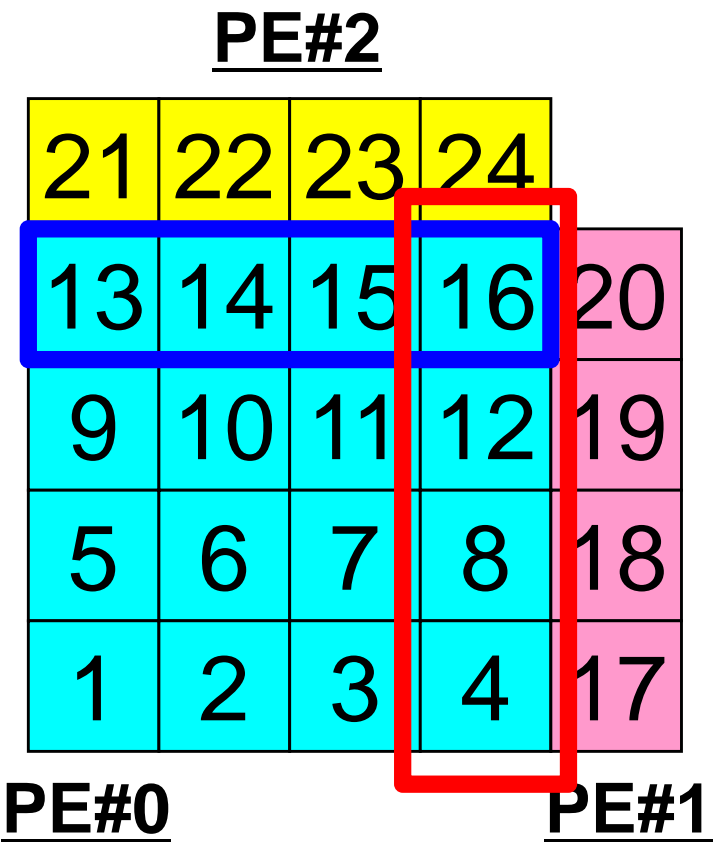
         read (21,*) (export_index(neib), neib= 1, NEIBPETOT)
            nn= export_index (NEIBPETOT)
            allocate (export_item(nn))

         do i= 1, nn
            read (21,*) export_item(i)
         enddo
      close (21)
```

```
#NEIBPEtot
2
#NEIBPE
1 2
#NODE
24 16
#IMPORTindex
4 8
#IMPORTitems
17
18
19
20
21
22
23
24
#EXPORTindex
4 8
#EXPORTitems
4
8
12
16
13
14
15
16
```

SEND/Export: PE#0

```
#NEIBPEtot
2
#NEIBPE
1 2
#NODE
24 16
#IMPORTindex
4 8
#IMPORTitems
17
18
19
20
21
22
23
24
#EXPORTindex
4 8
#EXPORTitems
4
8
12
16
13
14
15
16
```



Example: sq-sr1.f (3/6)

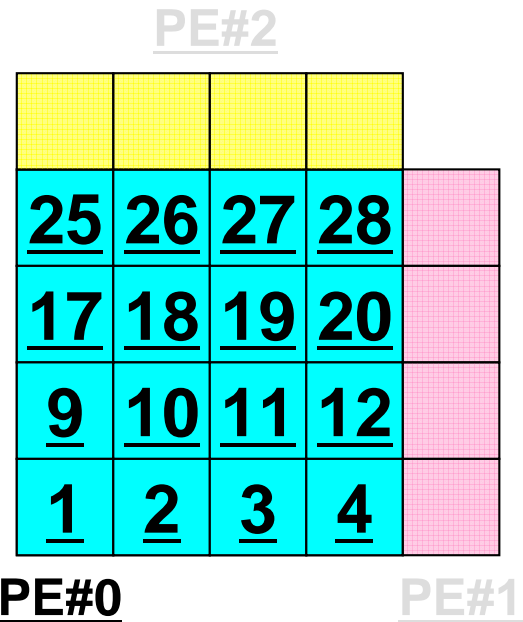
Reading distributed local data files (sq.*)

```
!C
!C-- VAL.
      if (my_rank.eq.0) filename= 'sq.0'
      if (my_rank.eq.1) filename= 'sq.1'
      if (my_rank.eq.2) filename= 'sq.2'
      if (my_rank.eq.3) filename= 'sq.3'

      allocate (VAL(NP))
      VAL= 0
      open (21, file= filename, status= 'unknown')
        do i= 1, N
          read (21,*) VAL(i)
        enddo
      close (21)
!C===
```

N : Number of internal points
VAL: Global ID of meshes

VAL on external points are unknown at this stage.



- 1
- 2
- 3
- 4
- 9
- 10
- 11
- 12
- 17
- 18
- 19
- 20
- 25
- 26
- 27
- 28

Example: sq-sr1.f (4/6)

Fortran

Preparation of sending/receiving buffers

```

!C
!C +-----+
!C |  BUFFER  |
!C +-----+
!C===
      allocate (SENDbuf (export_index (NEIBPETOT)))
      allocate (RECVbuf (import_index (NEIBPETOT)))

      SENDbuf= 0
      RECVbuf= 0

      do neib= 1, NEIBPETOT
        iS= export_index(neib-1) + 1
        iE= export_index(neib  )
        do i= iS, iE
          SENDbuf(i)= VAL (export_item(i))
        enddo
      enddo
!C===

```

Info. of boundary points is written into sending buffer (**SendBuf**).
 Info. sent to **NEIBPE (neib)** is stored in **export_index (neib-1)+1:export_inedx (neib)**

Sending Buffer is nice ...

Fortran

```

do neib= 1, NEIBPETOT
  iS_e= export_index(neib-1) + 1
  iE_e= export_index(neib )
  BUFlength_e= iE_e + 1 - iS_e

  call MPI_ISEND
&      (VAL(...), BUFlength_e, MPI_INTEGER, NEIBPE(neib), 0, &
&      MPI_COMM_WORLD, request_send(neib), ierr)
enddo

```

PE#2

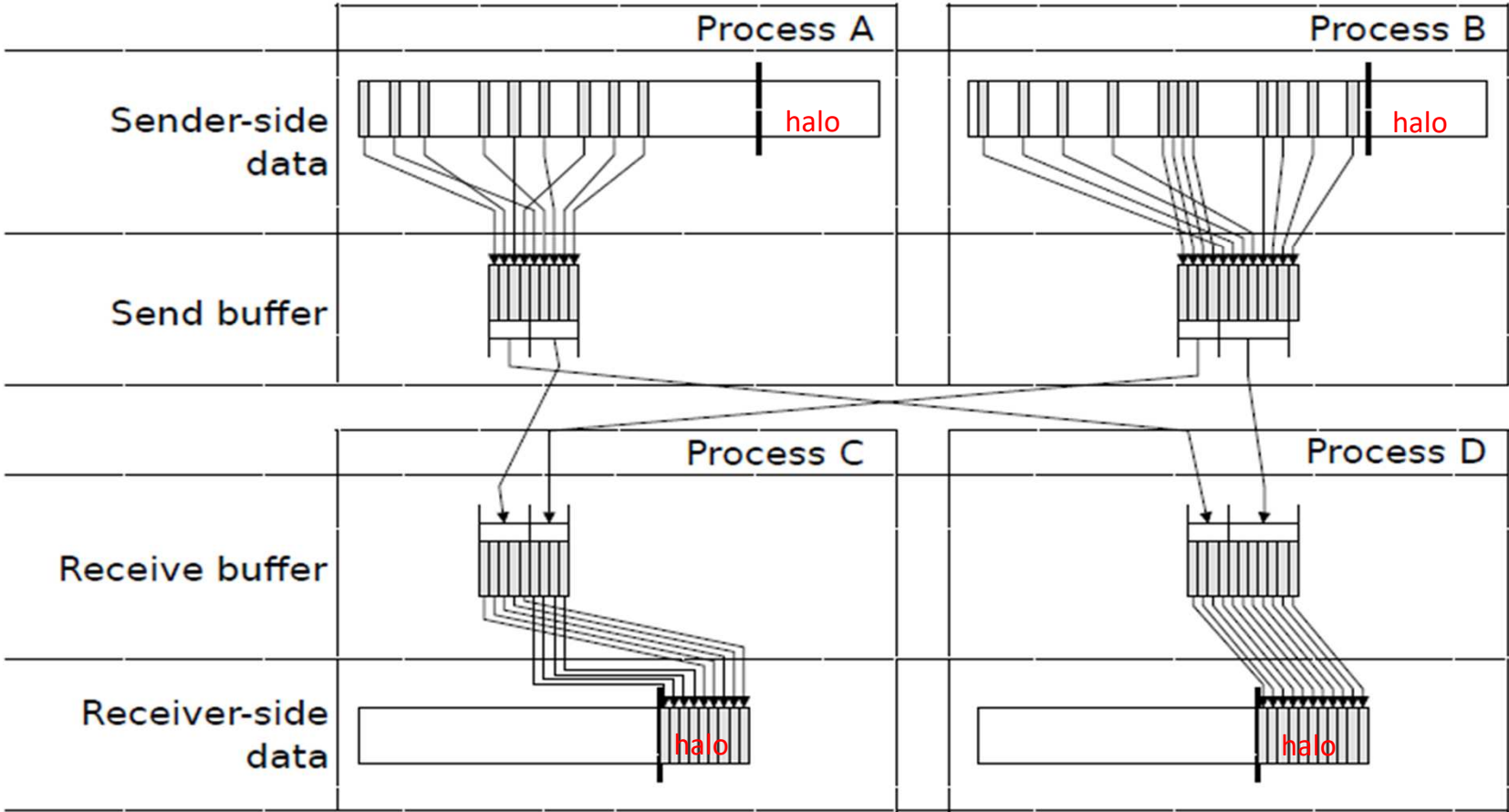
21	22	23	24	
13	14	15	16	20
9	10	11	12	19
5	6	7	8	18
1	2	3	4	17

PE#0 **PE#1**

Numbering of these boundary nodes is not continuous, therefore the following procedure of MPI_Isend is not applied directly:

- Starting address of sending buffer
- XX-messages from that address

Communication Pattern using 1D Structure



Example: sq-sr1.f (5/6)

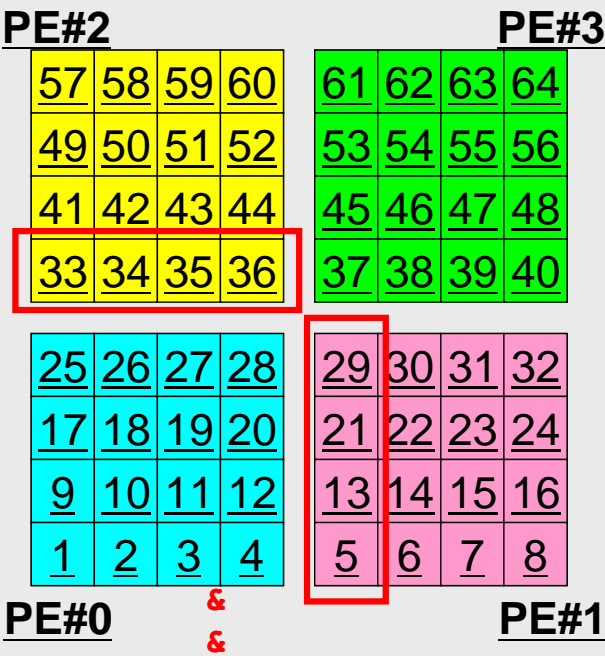
Fortran

SEND/Export: MPI_Isend

```
!C
!C +-----+
!C | SEND-RECV |
!C +-----+
!C===
      allocate (stat_send(MPI_STATUS_SIZE,NEIBPETOT))
      allocate (stat_rcv(MPI_STATUS_SIZE,NEIBPETOT))
      allocate (request_send(NEIBPETOT))
      allocate (request_rcv(NEIBPETOT))

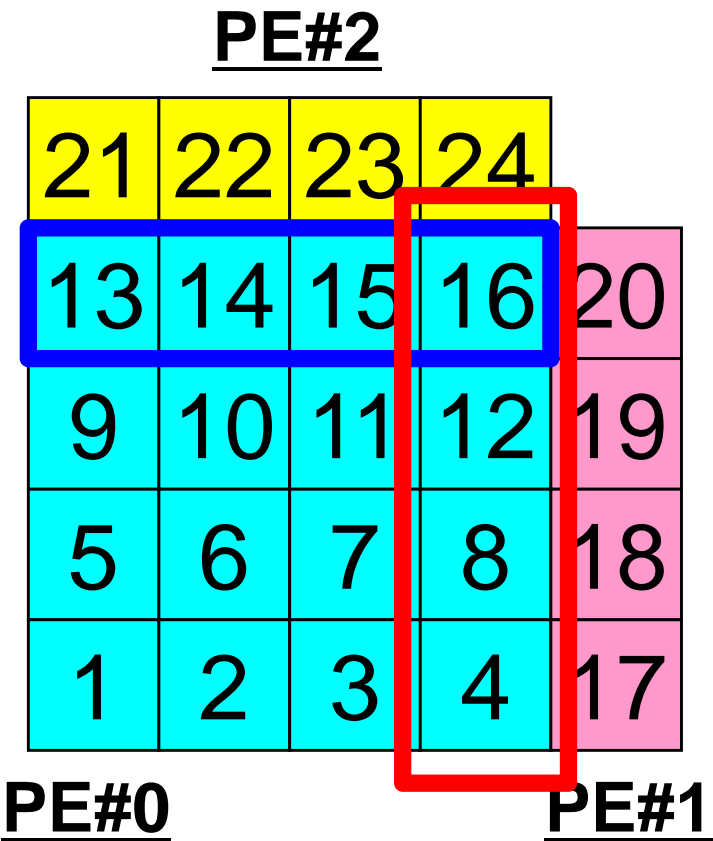
      do neib= 1, NEIBPETOT
        iS= export_index(neib-1) + 1
        iE= export_index(neib  )
        BUFlength= iE + 1 - iS
        call MPI_ISEND (SENDbuf(iS), BUFlength, MPI_INTEGER,
&                      NEIBPE(neib), 0, MPI_COMM_WORLD,
&                      request_send(neib), ierr)
      enddo

      do neib= 1, NEIBPETOT
        iS= import_index(neib-1) + 1
        iE= import_index(neib  )
        BUFlength= iE + 1 - iS
        call MPI_IRECV (RCVbuf(iS), BUFlength, MPI_INTEGER,
&                      NEIBPE(neib), 0, MPI_COMM_WORLD,
&                      request_rcv(neib), ierr)
      enddo
```



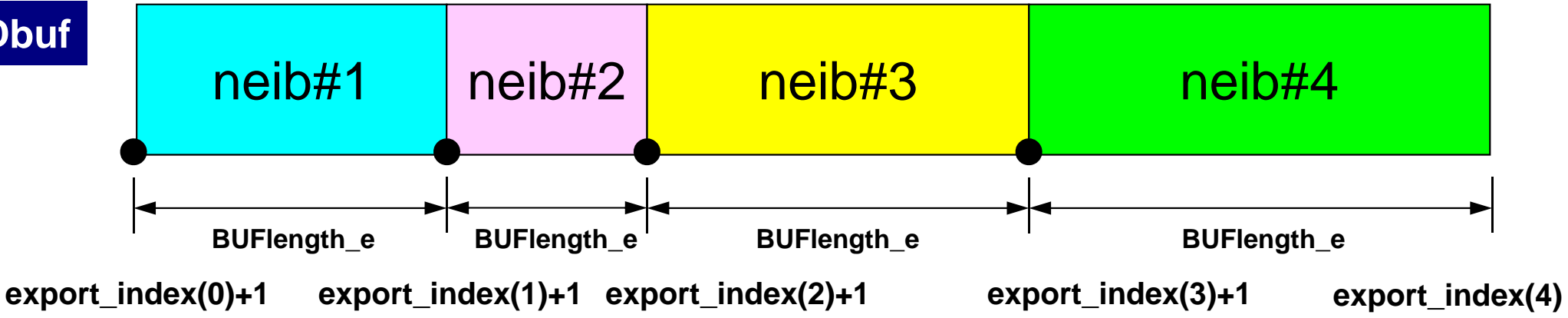
SEND/Export: PE#0

```
#NEIBPEtot
2
#NEIBPE
1 2
#NODE
24 16
#IMPORTindex
4 8
#IMPORTitems
17
18
19
20
21
22
23
24
#EXPORTindex
4 8
#EXPORTitems
4
8
12
16
13
14
15
16
```



SEND: MPI_Isend/Irecv/Waitall Fortran

SENDbuf



```

do neib= 1, NEIBPETOT
  do k= export_index(neib-1)+1, export_index(neib)
    kk= export_item(k)
    SENDbuf(k)= VAL(kk)
  enddo
enddo

do neib= 1, NEIBPETOT
  iS_e= export_index(neib-1) + 1
  iE_e= export_index(neib)
  BUFlength_e= iE_e + 1 - iS_e

  call MPI_ISEND
    &      (SENDbuf(iS_e), BUFlength_e, MPI_INTEGER, NEIBPE(neib), 0, &
    &      MPI_COMM_WORLD, request_send(neib), ierr)
enddo

call MPI_WAITALL (NEIBPETOT, request_send, stat_recv, ierr)

```

Copies to sending buffers

Notice: Send/Recv Arrays

#PE0

send:

VEC(start_send) ~
VEC(start_send+length_send-1)

#PE1

send:

VEC(start_send) ~
VEC(start_send+length_send-1)

#PE0

recv:

VEC(start_recv) ~
VEC(start_recv+length_recv-1)

#PE1

recv:

VEC(start_recv) ~
VEC(start_recv+length_recv-1)

- “length_send” of sending process must be equal to “length_recv” of receiving process.
 - PE#0 to PE#1, PE#1 to PE#0
- “sendbuf” and “recvbuf”: different address

Relationship SEND/RECV

```
do neib= 1, NEIBPETOT
  iS_e= export_index(neib-1) + 1
  iE_e= export_index(neib )
  BUFlength_e= iE_e + 1 - iS_e

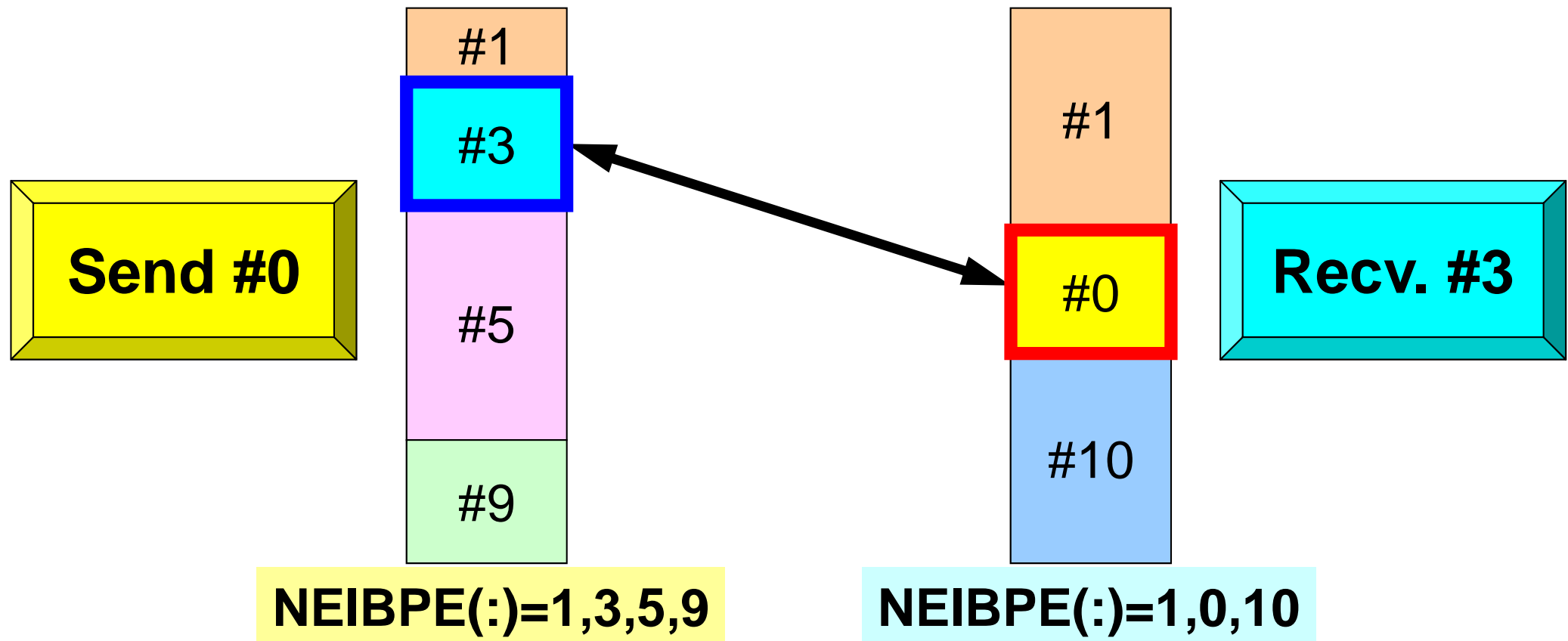
  call MPI_ISEND
&      (SENDbuf(iS_e), BUFlength_e, MPI_INTEGER, NEIBPE(neib), 0, &
&      MPI_COMM_WORLD, request_send(neib), ierr)
enddo
```

```
do neib= 1, NEIBPETOT
  iS_i= import_index(neib-1) + 1
  iE_i= import_index(neib )
  BUFlength_i= iE_i + 1 - iS_i

  call MPI_IRECV
&      (RECVbuf(iS_i), BUFlength_i, MPI_INTEGER, NEIBPE(neib), 0, &
&      MPI_COMM_WORLD, request_recv(neib), ierr)
enddo
```

- Consistency of ID's of sources/destinations, size and contents of messages !
- Communication occurs when NEIBPE(neib) matches

Relationship SEND/RECV (#0 to #3)



- Consistency of ID's of sources/destinations, size and contents of messages !
- Communication occurs when NEIBPE(neib) matches

Example: sq-sr1.f (5/6)

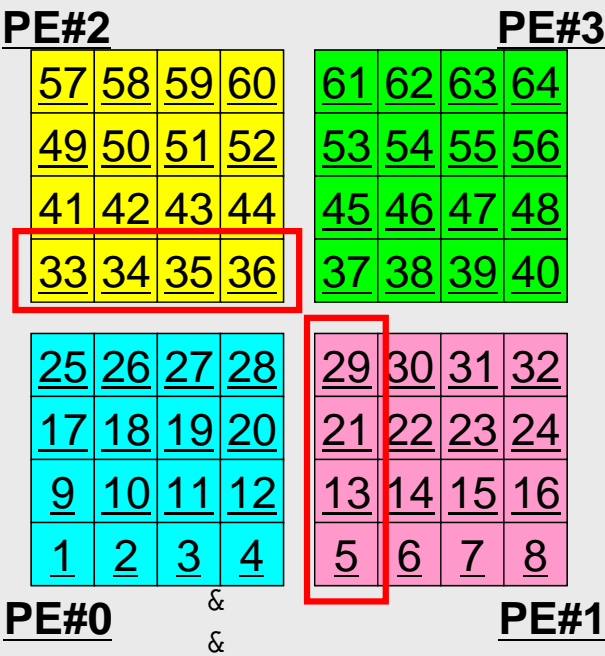
Fortran

RECV/Import: MPI_Irecv

```
!C
!C +-----+
!C | SEND-RECV |
!C +-----+
!C===
      allocate (stat_send(MPI_STATUS_SIZE,NEIBPETOT))
      allocate (stat_recv(MPI_STATUS_SIZE,NEIBPETOT))
      allocate (request_send(NEIBPETOT))
      allocate (request_recv(NEIBPETOT))

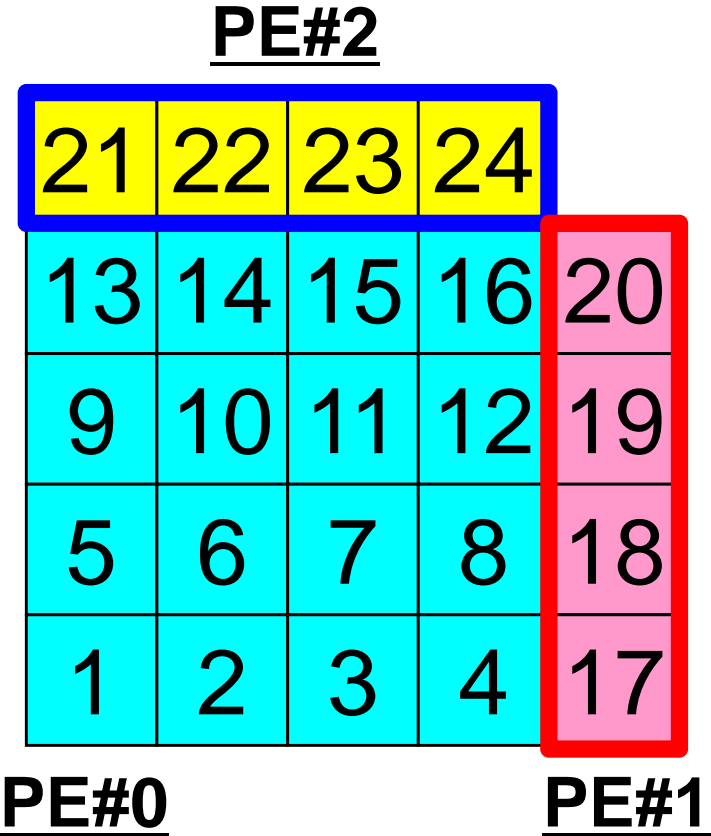
      do neib= 1, NEIBPETOT
        iS= export_index(neib-1) + 1
        iE= export_index(neib  )
        BUFlength= iE + 1 - iS
        call MPI_ISEND (SENDbuf(iS), BUFlength, MPI_INTEGER,
&                      NEIBPE(neib), 0, MPI_COMM_WORLD,
&                      request_send(neib), ierr)
      enddo

      do neib= 1, NEIBPETOT
        iS= import_index(neib-1) + 1
        iE= import_index(neib  )
        BUFlength= iE + 1 - iS
        call MPI_Irecv (RECVbuf(iS), BUFlength, MPI_INTEGER,
&                      NEIBPE(neib), 0, MPI_COMM_WORLD,
&                      request_recv(neib), ierr)
      enddo
```



RECV/Import: PE#0

```
#NEIBPEtot
2
#NEIBPE
1 2
#NODE
24 16
#IMPORTindex
4 8
#IMPORTitems
17
18
19
20
21
22
23
24
#EXPORTindex
4 8
#EXPORTitems
4
8
12
16
13
14
15
16
```



RECV: MPI_Isend/Irecv/Waitall Fortran

```

do neib= 1, NEIBPETOT
  iS_i= import_index(neib-1) + 1
  iE_i= import_index(neib )
  BUFlength_i= iE_i + 1 - iS_i

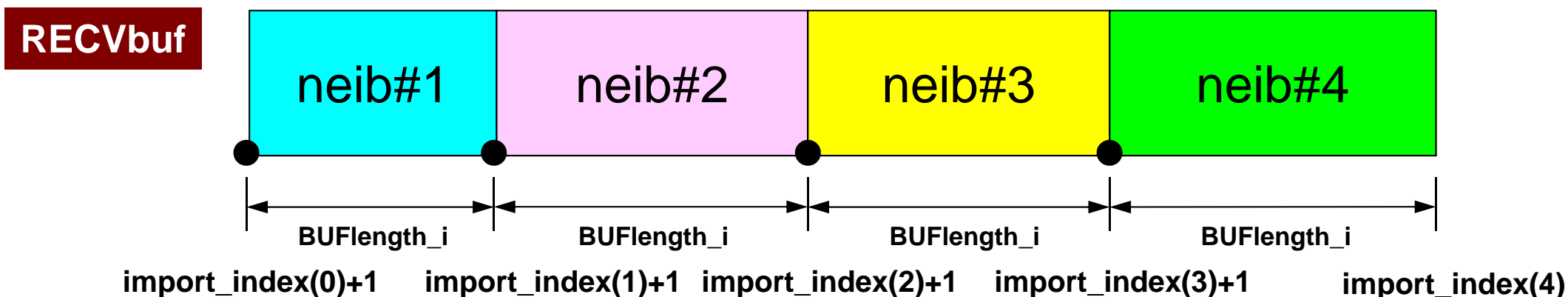
  call MPI_Irecv
&      (RECVbuf(iS_i), BUFlength_i, MPI_INTEGER, NEIBPE(neib), 0, &
&      MPI_COMM_WORLD, request_recv(neib), ierr)
enddo

call MPI_WAITALL (NEIBPETOT, request_recv, stat_recv, ierr)

do neib= 1, NEIBPETOT
  do k= import_index(neib-1)+1, import_index(neib)
    kk= import_item(k)
    VAL(kk)= RECVbuf(k)
  enddo
enddo

```

Copies from receiving buffers



Example: sq-sr1.f (6/6)

Fortran

Reading info of ext pts from receiving buffers

```
call MPI_WAITALL (NEIBPETOT, request_rcv, stat_rcv, ierr)
```

```
do neib= 1, NEIBPETOT
  iS= import_index(neib-1) + 1
  iE= import_index(neib  )
  do i= iS, iE
    VAL(import_item(i))= RECVbuf(i)
  enddo
enddo
```

Contents of RecvBuf are copied to values at external points.

```
call MPI_WAITALL (NEIBPETOT, request_send, stat_send, ierr)
```

```
!C===
```

```
!C
```

```
!C +-----+
```

```
!C | OUTPUT |
```

```
!C +-----+
```

```
!C===
```

```
do neib= 1, NEIBPETOT
  iS= import_index(neib-1) + 1
  iE= import_index(neib  )
  do i= iS, iE
    in= import_item(i)
    write (*,'(a, 3i8)') 'RECVbuf', my_rank, NEIBPE(neib), VAL(in)
  enddo
enddo
```

```
!C===
```

```
call MPI_FINALIZE (ierr)
stop
```

```
end
```

Example: sq-sr1.f (6/6)

Writing values at external points

Fortran

```

call MPI_WAITALL (NEIBPETOT, request_recv, stat_recv, ierr)

do neib= 1, NEIBPETOT
  iS= import_index(neib-1) + 1
  iE= import_index(neib  )
  do i= iS, iE
    VAL(import_item(i))= RECVbuf(i)
  enddo
enddo

call MPI_WAITALL (NEIBPETOT, request_send, stat_send, ierr)
!C===

!C
!C +-----+
!C |  OUTPUT  |
!C +-----+
!C===

  do neib= 1, NEIBPETOT
    iS= import_index(neib-1) + 1
    iE= import_index(neib  )
    do i= iS, iE
      in= import_item(i)
      write (*,'(a, 3i8)') 'RECVbuf', my_rank, NEIBPE(neib), VAL(in)
    enddo
  enddo
!C===

call MPI_FINALIZE (ierr)
stop

end

```

Results (PE#0)

PE#2

<u>57</u>	<u>58</u>	<u>59</u>	<u>60</u>
<u>49</u>	<u>50</u>	<u>51</u>	<u>52</u>
<u>41</u>	<u>42</u>	<u>43</u>	<u>44</u>
<u>33</u>	<u>34</u>	<u>35</u>	<u>36</u>

<u>25</u>	<u>26</u>	<u>27</u>	<u>28</u>
<u>17</u>	<u>18</u>	<u>19</u>	<u>20</u>
<u>9</u>	<u>10</u>	<u>11</u>	<u>12</u>
<u>1</u>	<u>2</u>	<u>3</u>	<u>4</u>

PE#0

PE#3

<u>61</u>	<u>62</u>	<u>63</u>	<u>64</u>
<u>53</u>	<u>54</u>	<u>55</u>	<u>56</u>
<u>45</u>	<u>46</u>	<u>47</u>	<u>48</u>
<u>37</u>	<u>38</u>	<u>39</u>	<u>40</u>

<u>29</u>	<u>30</u>	<u>31</u>	<u>32</u>
<u>21</u>	<u>22</u>	<u>23</u>	<u>24</u>
<u>13</u>	<u>14</u>	<u>15</u>	<u>16</u>
<u>5</u>	<u>6</u>	<u>7</u>	<u>8</u>

PE#1

RECVbuf	0	1	5
RECVbuf	0	1	13
RECVbuf	0	1	21
RECVbuf	0	1	29
RECVbuf	0	2	33
RECVbuf	0	2	34
RECVbuf	0	2	35
RECVbuf	0	2	36
RECVbuf	1	0	4
RECVbuf	1	0	12
RECVbuf	1	0	20
RECVbuf	1	0	28
RECVbuf	1	3	37
RECVbuf	1	3	38
RECVbuf	1	3	39
RECVbuf	1	3	40
RECVbuf	2	3	37
RECVbuf	2	3	45
RECVbuf	2	3	53
RECVbuf	2	3	61
RECVbuf	2	0	25
RECVbuf	2	0	26
RECVbuf	2	0	27
RECVbuf	2	0	28
RECVbuf	3	2	36
RECVbuf	3	2	44
RECVbuf	3	2	52
RECVbuf	3	2	60
RECVbuf	3	1	29
RECVbuf	3	1	30
RECVbuf	3	1	31
RECVbuf	3	1	32

Results (PE#1)

PE#2

<u>57</u>	<u>58</u>	<u>59</u>	<u>60</u>
<u>49</u>	<u>50</u>	<u>51</u>	<u>52</u>
<u>41</u>	<u>42</u>	<u>43</u>	<u>44</u>
<u>33</u>	<u>34</u>	<u>35</u>	<u>36</u>

PE#3

<u>61</u>	<u>62</u>	<u>63</u>	<u>64</u>
<u>53</u>	<u>54</u>	<u>55</u>	<u>56</u>
<u>45</u>	<u>46</u>	<u>47</u>	<u>48</u>
<u>37</u>	<u>38</u>	<u>39</u>	<u>40</u>

<u>25</u>	<u>26</u>	<u>27</u>	<u>28</u>
<u>17</u>	<u>18</u>	<u>19</u>	<u>20</u>
<u>9</u>	<u>10</u>	<u>11</u>	<u>12</u>
<u>1</u>	<u>2</u>	<u>3</u>	<u>4</u>

<u>29</u>	<u>30</u>	<u>31</u>	<u>32</u>
<u>21</u>	<u>22</u>	<u>23</u>	<u>24</u>
<u>13</u>	<u>14</u>	<u>15</u>	<u>16</u>
<u>5</u>	<u>6</u>	<u>7</u>	<u>8</u>

PE#0

PE#1

RECVbuf	0	1	5
RECVbuf	0	1	13
RECVbuf	0	1	21
RECVbuf	0	1	29
RECVbuf	0	2	33
RECVbuf	0	2	34
RECVbuf	0	2	35
RECVbuf	0	2	36

RECVbuf	1	0	4
RECVbuf	1	0	12
RECVbuf	1	0	20
RECVbuf	1	0	28
RECVbuf	1	3	37
RECVbuf	1	3	38
RECVbuf	1	3	39
RECVbuf	1	3	40

RECVbuf	2	3	37
RECVbuf	2	3	45
RECVbuf	2	3	53
RECVbuf	2	3	61
RECVbuf	2	0	25
RECVbuf	2	0	26
RECVbuf	2	0	27
RECVbuf	2	0	28

RECVbuf	3	2	36
RECVbuf	3	2	44
RECVbuf	3	2	52
RECVbuf	3	2	60
RECVbuf	3	1	29
RECVbuf	3	1	30
RECVbuf	3	1	31
RECVbuf	3	1	32

Results (PE#2)

PE#2

<u>57</u>	<u>58</u>	<u>59</u>	<u>60</u>
<u>49</u>	<u>50</u>	<u>51</u>	<u>52</u>
<u>41</u>	<u>42</u>	<u>43</u>	<u>44</u>
<u>33</u>	<u>34</u>	<u>35</u>	<u>36</u>

PE#3

<u>61</u>	<u>62</u>	<u>63</u>	<u>64</u>
<u>53</u>	<u>54</u>	<u>55</u>	<u>56</u>
<u>45</u>	<u>46</u>	<u>47</u>	<u>48</u>
<u>37</u>	<u>38</u>	<u>39</u>	<u>40</u>

<u>25</u>	<u>26</u>	<u>27</u>	<u>28</u>
<u>17</u>	<u>18</u>	<u>19</u>	<u>20</u>
<u>9</u>	<u>10</u>	<u>11</u>	<u>12</u>
<u>1</u>	<u>2</u>	<u>3</u>	<u>4</u>

PE#0

<u>29</u>	<u>30</u>	<u>31</u>	<u>32</u>
<u>21</u>	<u>22</u>	<u>23</u>	<u>24</u>
<u>13</u>	<u>14</u>	<u>15</u>	<u>16</u>
<u>5</u>	<u>6</u>	<u>7</u>	<u>8</u>

PE#1

RECVbuf	0	1	5
RECVbuf	0	1	13
RECVbuf	0	1	21
RECVbuf	0	1	29
RECVbuf	0	2	33
RECVbuf	0	2	34
RECVbuf	0	2	35
RECVbuf	0	2	36
RECVbuf	1	0	4
RECVbuf	1	0	12
RECVbuf	1	0	20
RECVbuf	1	0	28
RECVbuf	1	3	37
RECVbuf	1	3	38
RECVbuf	1	3	39
RECVbuf	1	3	40
RECVbuf	2	3	37
RECVbuf	2	3	45
RECVbuf	2	3	53
RECVbuf	2	3	61
RECVbuf	2	0	25
RECVbuf	2	0	26
RECVbuf	2	0	27
RECVbuf	2	0	28
RECVbuf	3	2	36
RECVbuf	3	2	44
RECVbuf	3	2	52
RECVbuf	3	2	60
RECVbuf	3	1	29
RECVbuf	3	1	30
RECVbuf	3	1	31
RECVbuf	3	1	32

Results (PE#3)

PE#2

<u>57</u>	<u>58</u>	<u>59</u>	<u>60</u>
<u>49</u>	<u>50</u>	<u>51</u>	<u>52</u>
<u>41</u>	<u>42</u>	<u>43</u>	<u>44</u>
<u>33</u>	<u>34</u>	<u>35</u>	<u>36</u>

<u>25</u>	<u>26</u>	<u>27</u>	<u>28</u>
<u>17</u>	<u>18</u>	<u>19</u>	<u>20</u>
<u>9</u>	<u>10</u>	<u>11</u>	<u>12</u>
<u>1</u>	<u>2</u>	<u>3</u>	<u>4</u>

PE#0

PE#3

<u>61</u>	<u>62</u>	<u>63</u>	<u>64</u>
<u>53</u>	<u>54</u>	<u>55</u>	<u>56</u>
<u>45</u>	<u>46</u>	<u>47</u>	<u>48</u>
<u>37</u>	<u>38</u>	<u>39</u>	<u>40</u>

<u>29</u>	<u>30</u>	<u>31</u>	<u>32</u>
<u>21</u>	<u>22</u>	<u>23</u>	<u>24</u>
<u>13</u>	<u>14</u>	<u>15</u>	<u>16</u>
<u>5</u>	<u>6</u>	<u>7</u>	<u>8</u>

PE#1

RECVbuf	0	1	5
RECVbuf	0	1	13
RECVbuf	0	1	21
RECVbuf	0	1	29
RECVbuf	0	2	33
RECVbuf	0	2	34
RECVbuf	0	2	35
RECVbuf	0	2	36
RECVbuf	1	0	4
RECVbuf	1	0	12
RECVbuf	1	0	20
RECVbuf	1	0	28
RECVbuf	1	3	37
RECVbuf	1	3	38
RECVbuf	1	3	39
RECVbuf	1	3	40
RECVbuf	2	3	37
RECVbuf	2	3	45
RECVbuf	2	3	53
RECVbuf	2	3	61
RECVbuf	2	0	25
RECVbuf	2	0	26
RECVbuf	2	0	27
RECVbuf	2	0	28
RECVbuf	3	2	36
RECVbuf	3	2	44
RECVbuf	3	2	52
RECVbuf	3	2	60
RECVbuf	3	1	29
RECVbuf	3	1	30
RECVbuf	3	1	31
RECVbuf	3	1	32

Distributed Local Data Structure for Parallel Computation

- Distributed local data structure for domain-to-domain communications has been introduced, which is appropriate for such applications with sparse coefficient matrices (e.g. FDM, FEM, FVM etc.).
 - SPMD
 - Local Numbering: Internal pts to External pts
 - Generalized communication table
- Everything is easy, if proper data structure is defined:
 - Values at boundary pts are copied into sending buffers
 - Send/Recv
 - Values at external pts are updated through receiving buffers

Initial Mesh

t2

<u>21</u>	<u>22</u>	<u>23</u>	<u>24</u>	<u>25</u>
<u>16</u>	<u>17</u>	<u>18</u>	<u>19</u>	<u>20</u>
<u>11</u>	<u>12</u>	<u>13</u>	<u>14</u>	<u>15</u>
<u>6</u>	<u>7</u>	<u>8</u>	<u>9</u>	<u>10</u>
<u>1</u>	<u>2</u>	<u>3</u>	<u>4</u>	<u>5</u>

Three Domains

t2

#PE2

<u>21</u>	<u>22</u>	<u>23</u>	<u>24</u>
<u>16</u>	<u>17</u>	<u>18</u>	<u>19</u>
<u>11</u>	<u>12</u>	<u>13</u>	<u>14</u>
<u>6</u>	<u>7</u>	<u>8</u>	

#PE1

<u>23</u>	<u>24</u>	<u>25</u>
<u>18</u>	<u>19</u>	<u>20</u>
<u>13</u>	<u>14</u>	<u>15</u>
<u>8</u>	<u>9</u>	<u>10</u>
	<u>4</u>	<u>5</u>

#PE0

<u>11</u>	<u>12</u>	<u>13</u>		
<u>6</u>	<u>7</u>	<u>8</u>	<u>9</u>	<u>10</u>
<u>1</u>	<u>2</u>	<u>3</u>	<u>4</u>	<u>5</u>

Three Domains

t2

#PE2

7 <u>21</u>	8 <u>22</u>	9 <u>23</u>	15 <u>24</u>
4 <u>16</u>	5 <u>17</u>	6 <u>18</u>	14 <u>19</u>
1 <u>11</u>	2 <u>12</u>	3 <u>13</u>	13 <u>14</u>
10 <u>6</u>	11 <u>7</u>	12 <u>8</u>	

#PE1

14 <u>23</u>	7 <u>24</u>	8 <u>25</u>
13 <u>18</u>	5 <u>19</u>	6 <u>20</u>
12 <u>13</u>	3 <u>14</u>	4 <u>15</u>
11 <u>8</u>	1 <u>9</u>	2 <u>10</u>
	9 <u>4</u>	10 <u>5</u>

#PE0

11 <u>11</u>	12 <u>12</u>	13 <u>13</u>		
6 <u>6</u>	7 <u>7</u>	8 <u>8</u>	9 <u>9</u>	10 <u>10</u>
1 <u>1</u>	2 <u>2</u>	3 <u>3</u>	4 <u>4</u>	5 <u>5</u>

PE#0: sqm.0: fill O's

#PE2

7 <u>21</u>	8 <u>22</u>	9 <u>23</u>	15 <u>24</u>
4 <u>16</u>	5 <u>17</u>	6 <u>18</u>	14 <u>19</u>
1 <u>11</u>	2 <u>12</u>	3 <u>13</u>	13 <u>14</u>
10 <u>6</u>	11 <u>7</u>	12 <u>8</u>	

#PE1

14 <u>23</u>	7 <u>24</u>	8 <u>25</u>
13 <u>18</u>	5 <u>19</u>	6 <u>20</u>
12 <u>13</u>	3 <u>14</u>	4 <u>15</u>
11 <u>8</u>	1 <u>9</u>	2 <u>10</u>
	9 <u>4</u>	10 <u>5</u>

#PE0

11 <u>11</u>	12 <u>12</u>	13 <u>13</u>		
6 <u>6</u>	7 <u>7</u>	8 <u>8</u>	9 <u>9</u>	10 <u>10</u>
1 <u>1</u>	2 <u>2</u>	3 <u>3</u>	4 <u>4</u>	5 <u>5</u>

```
#NEIBPEtot
    2
#NEIBPE
    1      2
#NODE
    13      8      (int+ext, int pts)
#IMPORTindex
    ○      ○
#IMPORTitems
    ○...
#EXPORTindex
    ○      ○
#EXPORTitems
    ○...
```

PE#1: sqm.1: fill O's

#PE2

7 <u>21</u>	8 <u>22</u>	9 <u>23</u>	15 <u>24</u>
4 <u>16</u>	5 <u>17</u>	6 <u>18</u>	14 <u>19</u>
1 <u>11</u>	2 <u>12</u>	3 <u>13</u>	13 <u>14</u>
10 <u>6</u>	11 <u>7</u>	12 <u>8</u>	

#PE1

14 <u>23</u>	7 <u>24</u>	8 <u>25</u>
13 <u>18</u>	5 <u>19</u>	6 <u>20</u>
12 <u>13</u>	3 <u>14</u>	4 <u>15</u>
11 <u>8</u>	1 <u>9</u>	2 <u>10</u>
	9 <u>4</u>	10 <u>5</u>

#PE0

11 <u>11</u>	12 <u>12</u>	13 <u>13</u>		
6 <u>6</u>	7 <u>7</u>	8 <u>8</u>	9 <u>9</u>	10 <u>10</u>
1 <u>1</u>	2 <u>2</u>	3 <u>3</u>	4 <u>4</u>	5 <u>5</u>

```
#NEIBPEtot
    2
#NEIBPE
    0      2
#NODE
    14      8 (int+ext, int pts)
#IMPORTindex
    ○      ○
#IMPORTitems
    ○...
#EXPORTindex
    ○      ○
#EXPORTitems
    ○...
```

PE#2: sqm.2: fill O's

#PE2

7 <u>21</u>	8 <u>22</u>	9 <u>23</u>	15 <u>24</u>
4 <u>16</u>	5 <u>17</u>	6 <u>18</u>	14 <u>19</u>
1 <u>11</u>	2 <u>12</u>	3 <u>13</u>	13 <u>14</u>
10 <u>6</u>	11 <u>7</u>	12 <u>8</u>	

#PE1

14 <u>23</u>	7 <u>24</u>	8 <u>25</u>
13 <u>18</u>	5 <u>19</u>	6 <u>20</u>
12 <u>13</u>	3 <u>14</u>	4 <u>15</u>
11 <u>8</u>	1 <u>9</u>	2 <u>10</u>
	9 <u>4</u>	10 <u>5</u>

#PE0

11 <u>11</u>	12 <u>12</u>	13 <u>13</u>		
6 <u>6</u>	7 <u>7</u>	8 <u>8</u>	9 <u>9</u>	10 <u>10</u>
1 <u>1</u>	2 <u>2</u>	3 <u>3</u>	4 <u>4</u>	5 <u>5</u>

```
#NEIBPEtot
    2
#NEIBPE
    1      0
#NODE
    15      9 (int+ext, int pts)
#IMPORTindex
    ○      ○
#IMPORTitems
    ○...
#EXPORTindex
    ○      ○
#EXPORTitems
    ○...
```

t2

#PE2

7 <u>21</u>	8 <u>22</u>	9 <u>23</u>	15 <u>24</u>
4 <u>16</u>	5 <u>17</u>	6 <u>18</u>	14 <u>19</u>
1 <u>11</u>	2 <u>12</u>	3 <u>13</u>	13 <u>14</u>
10 <u>6</u>	11 <u>7</u>	12 <u>8</u>	

#PE1

14 <u>23</u>	7 <u>24</u>	8 <u>25</u>
13 <u>18</u>	5 <u>19</u>	6 <u>20</u>
12 <u>13</u>	3 <u>14</u>	4 <u>15</u>
11 <u>8</u>	1 <u>9</u>	2 <u>10</u>
	9 <u>4</u>	10 <u>5</u>

#PE0

11 <u>11</u>	12 <u>12</u>	13 <u>13</u>		
6 <u>6</u>	7 <u>7</u>	8 <u>8</u>	9 <u>9</u>	10 <u>10</u>
1 <u>1</u>	2 <u>2</u>	3 <u>3</u>	4 <u>4</u>	5 <u>5</u>

Procedures

- Number of Internal/External Points
- Where do External Pts come from ?
 - **IMPORTindex, IMPORTitems**
 - Sequence of **NEIBPE**
- Then check destinations of Boundary Pts.
 - **EXPORTindex, EXPORTitems**
 - Sequence of **NEIBPE**
- “sq.*” are in <\$O-S2>/ex
- Create “sqm.*” by yourself
- copy <\$O-S2>/a.out (by sq-sr1.f) to <\$O-S2>/ex
- qsub go3.sh

Report S2 (1/2)

- Parallelize 1D code (1d.f) using MPI
- Read entire element number, and decompose into sub-domains in your program
- Measure parallel performance

Report S2 (2/2)

- Deadline: 17:00 October 28th (Sun), 2018
 - Send files via e-mail at **`nakajima (at) cc.u-tokyo.ac.jp`**
- Problem
 - Apply “Generalized Communication Table”
 - Read entire elem. #, decompose into sub-domains in your program
 - Evaluate parallel performance
 - You need huge number of elements, to get excellent performance.
 - Fix number of iterations (e.g. 100), if computations cannot be completed.
- Report
 - Cover Page: Name, ID, and Problem ID (S2) must be written.
 - Less than eight pages including figures and tables (A4).
 - Strategy, Structure of the Program, Remarks
 - Source list of the program (if you have bugs)
 - Output list (as small as possible)

go.sh

16 cores may be randomly selected from 36 cores

```
#!/bin/sh
```

```
#PBS -q u-lecture4
```

```
#PBS -N test
```

```
#PBS -l select=1:mpiprocs=16
```

```
#PBS -Wgroup_list=gt14
```

```
#PBS -l walltime=00:05:00
```

```
#PBS -e err
```

```
#PBS -o test.lst
```

```
cd $PBS_O_WORKDIR
```

```
. /etc/profile.d/modules.sh
```

```
export I_MPI_PIN_DOMAIN=socket
```

```
export I_MPI_PERHOST=16
```

```
mpirun ./impimap.sh ./a.out
```

Name of "QUEUE"

Job Name

node#, proc#/node

Group Name (Wallet)

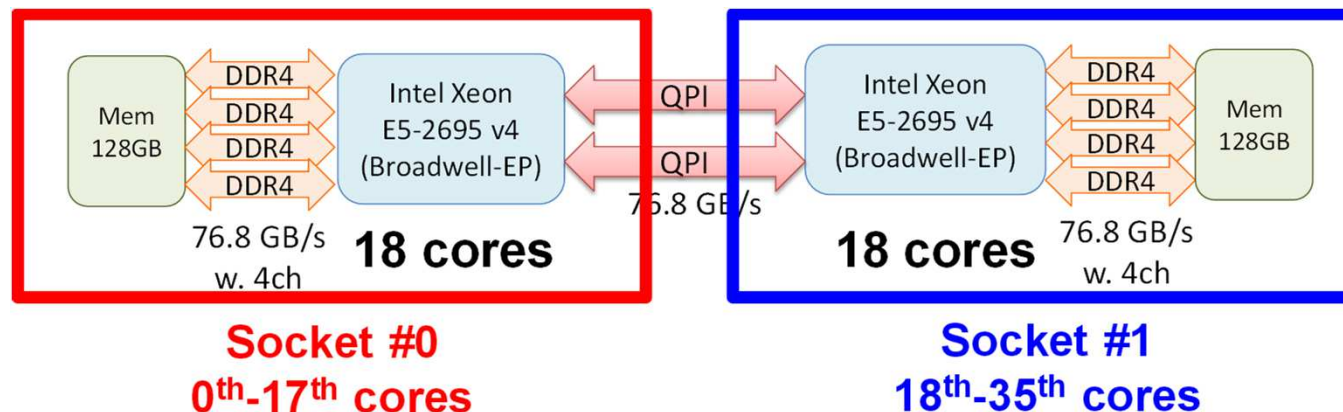
Computation Time

Standard Error

Standard Outpt

go to current dir
(ESSENTIAL)

Execution on each socket
=mpiprocs, stable
Exec's



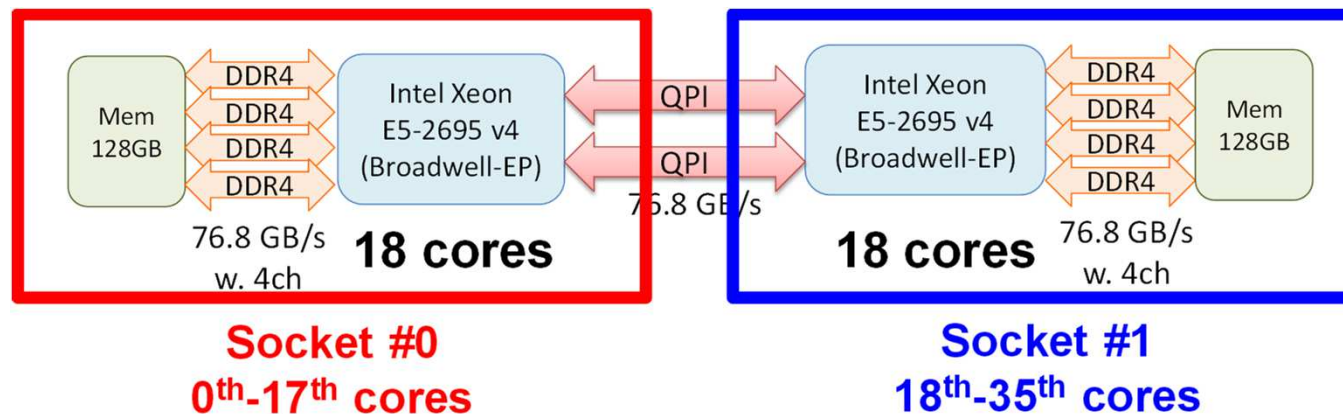
a16.sh: Use 16 cores (0-15th)

```
#!/bin/sh

#PBS -q u-lecture4
#PBS -N test
#PBS -l select=1:mpiprocs=16      MPI Process # (1-36)
#PBS -Wgroup_list=gt14
#PBS -l walltime=00:05:00
#PBS -e err
#PBS -o t16.lst

cd $PBS_O_WORKDIR
. /etc/profile.d/modules.sh

export I_MPI_PIN_PROCESSOR_LIST=0-15    use 0-15th core
mpirun ./impimap.sh ./a.out
```



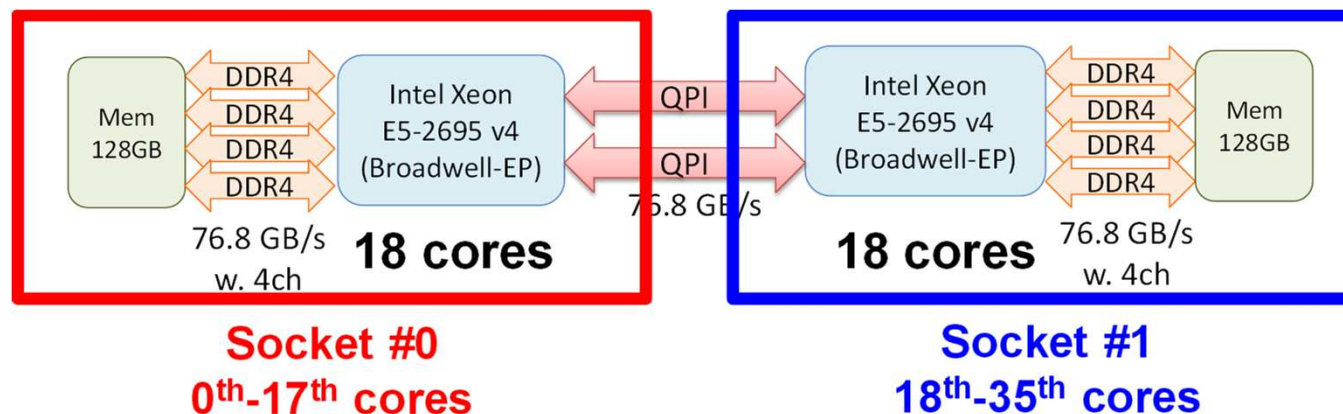
a01.sh: Use 1 core (0th)

```
#!/bin/sh

#PBS -q u-lecture4
#PBS -N test
#PBS -l select=1:mpiprocs=1          MPI Process # (1-36)
#PBS -Wgroup_list=gt14
#PBS -l walltime=00:05:00
#PBS -e err
#PBS -o t01.lst

cd $PBS_O_WORKDIR
. /etc/profile.d/modules.sh

export I_MPI_PIN_PROCESSOR_LIST=0    use 0th core
mpirun ./impimap.sh ./a.out
```



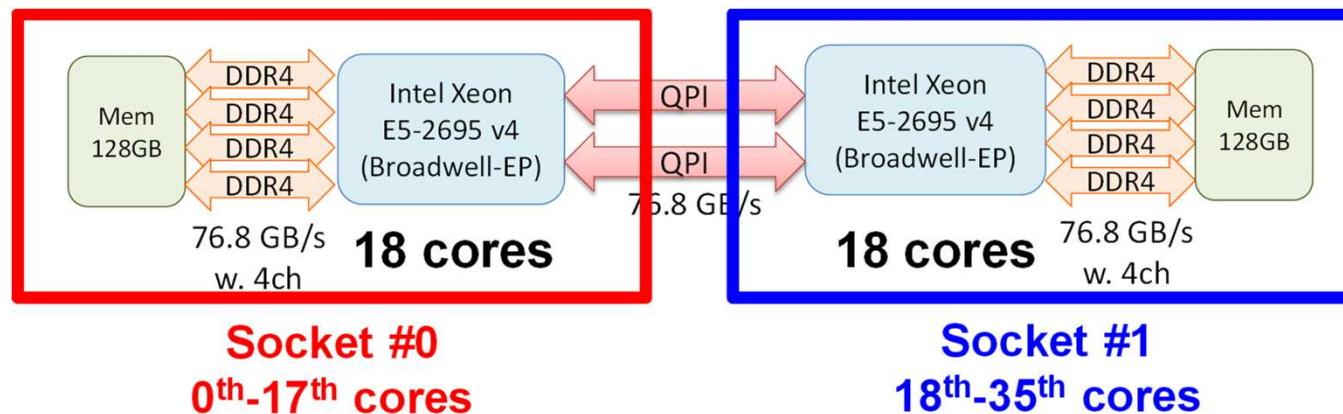
a32.sh: Use 32 cores (16 ea)

```
#!/bin/sh

#PBS -q u-lecture4
#PBS -N test
#PBS -l select=1:mpiprocs=32      MPI Process # (1-36)
#PBS -Wgroup_list=gt14
#PBS -l walltime=00:05:00
#PBS -e err
#PBS -o t32.lst

cd $PBS_O_WORKDIR
. /etc/profile.d/modules.sh

export I_MPI_PIN_PROCESSOR_LIST=0-15,18-33
mpirun ./impimap.sh ./a.out
```



s36.sh: Use 36 cores (ALL)

```
#!/bin/sh

#PBS -q u-lecture4
#PBS -N test
#PBS -l select=1:mpiprocs=36      MPI Process # (1-36)
#PBS -Wgroup_list=gt14
#PBS -l walltime=00:05:00
#PBS -e err
#PBS -o t36.lst

cd $PBS_O_WORKDIR
. /etc/profile.d/modules.sh

export I_MPI_PIN_PROCESSOR_LIST=0-35
mpirun ./impimap.sh ./a.out
```

